KTSP Mandal's Hutatma Rajguru Mahavidyalaya Rajgurunagar IQAC Student Satisfaction Survey Academic

Satisfaction Survey Year 2022-23

Email *

shraddhawalunj129@gmail.com

Guidelines for Students As per NAAC guideline, our college is conducting a Student Satisfaction Survey regarding Teaching – Learning and Evaluation, which will help to upgrade the quality in higher education. A student will have to respond to all the questions given in the following format with her/his sincere effort and thought. Her/his identity will not be revealed.

Please confirm this is the first and only time you answer this survey. *
• Yes
O No

Name *	
Walunj Shraddha Sanjay	
Age *	
20	
Email *	
Shraddhawalunj129@gmail.com	

Mobile No *

8010342727

Gender *			
• Female			
O Male			
O Transgender			

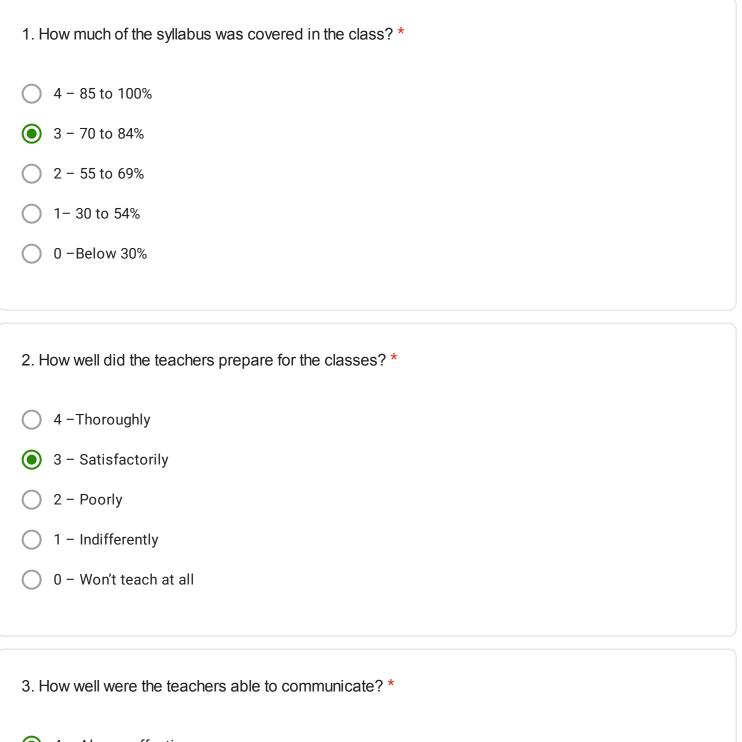
What degree program are you pursuing now? *
a) Bachelor's
🔘 b) Master's
O c) Other
What subject area are you currently pursuing? *
) a) Arts
 a) Arts b) Commerce
b) Commerce
 b) Commerce c) Science

Criterion II – Teaching–Learning and Evaluation Student Satisfaction Survey on Teaching Learning Process

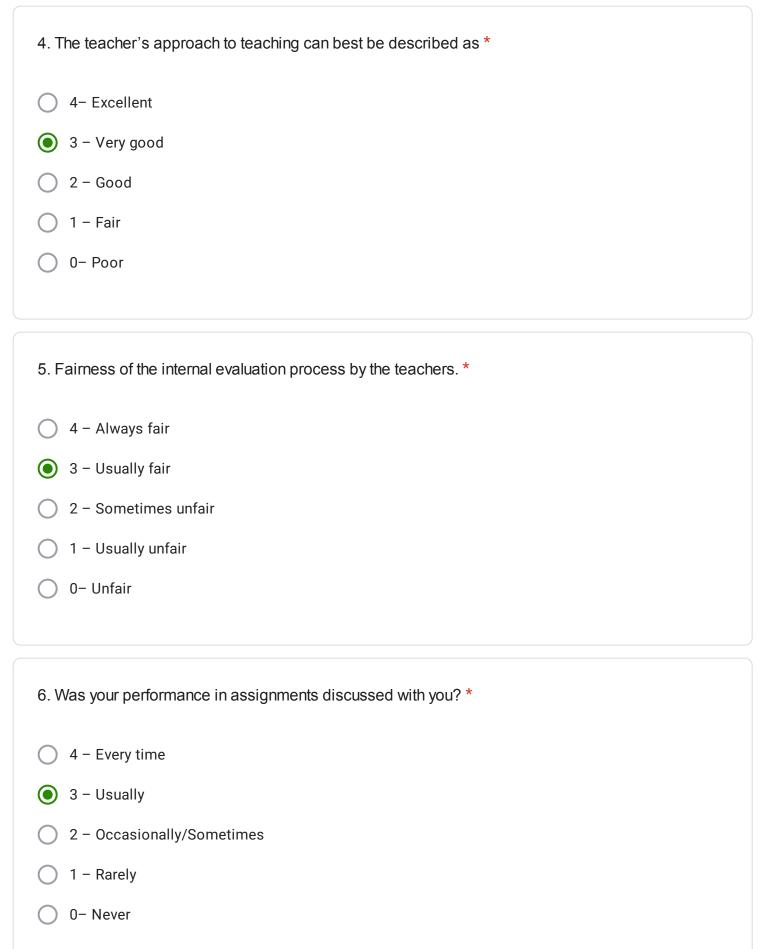
Instructions to fill the questionnaire

- All questions should be compulsorily attempted.
- Each question has five responses, choose the most appropriate one.

• The response to the qualitative question no. 21 is student's opportunity to give suggestions or improvements; she/he can also mention weaknesses of the institute here. (Kindly restrict your response to teaching learning process only)



- 4 Always effective
- 3 Sometimes effective
- 2 Just satisfactorily
- 1– Generally ineffective
-) 0– Very poor communication



*

7. The institute takes active interest in promoting internship, student exchange, field visit opportunities for students.

-) 4 Regularly
- 🔵 3 Often
- 🔵 2 Sometimes
- 🔵 1 Rarely
-) 0- Never

8. The teaching and mentoring process in your institution facilitates you in cognitive, social and * emotional growth.

- 🔵 4 Significantly
- 🔘 3 Very well
- 2 Moderately
- 1 Marginally
- 🔵 0- Not at all

- 🔵 4 Strongly agree
- 🔵 3 Agree
- 🔵 2 Neutral
- 🔵 1 Disagree
- 🔵 0– Strongly disagree

10. Teachers inform you about your expected competencies, course outcomes and programme outcomes.

*

- 🔵 4 Every time
- 🔘 3 Usually
- 2- Occasionally/Sometimes
- 1 Rarely
- O Never



- 4 Every time
- 🔵 3 Usually
- 2 Occasionally/Sometimes
- 🔵 1 Rarely
- 🔵 0 I don't have a mentor

12. The teachers illustrate the concepts through examples and applications. *

- 🔵 4 Every time
- 🔘 3 Usually
- 2 Occasionally/Sometimes
- 1– Rarely
- 🔵 0 Never

13. The teachers identify your strengths and encourage you with providing right level of challenges. *

- 🔵 4 Fully
- 🔵 3 Reasonably
- 🔵 2 Partially
- 🔵 1 Slightly
- 🔵 0– Unable to

14. Teachers are able to identify your weaknesses and help you to overcome them. *

- 🔵 4 Every time
- 🔵 3 Usually
- 2 Occasionally/Sometimes
- 🔵 1 Rarely
- 🔵 0 Never

15. The institution makes effort to engage students in the monitoring, review and continuous quality * improvement of the teaching learning process.

- 🔵 4 Strongly agree
- 🔘 3 Agree
- 2 Neutral
- 🔵 1 Disagree
- 0 Strongly disagree

16. The institute/ teachers use student centric methods, such as experiential learning, participative * learning and problem solving methodologies for enhancing learning experiences.

- 🔵 4 To a great extent
- 3 Moderate
- 2 Some what
- 🔵 1 Very little
- 🔵 0 Not at all

17. Teachers encourage you to participate in extracurricular activities. *

- 🔵 4 Strongly agree
- 🔘 3 Agree

2 – Neutral

- 🔘 1 Disagree
- 0 Strongly disagree

18. Efforts are made by the institute/ teachers to inculcate soft skills, life skills and employability * skills to make you ready for the world of work.

🔵 4 – To a great extent

- 3 Moderate
- 2 Some what
- 🔵 1 Very little
- 🔵 0 Not at all

19. What percentage of teachers use ICT tools such as LCD projector, Multimedia, etc. while teaching.

*

- 🔵 4 Above 90%
- 3 70 89%
- 2 50 69%
- 0 1 30 49%
- 🔵 0 Below 29%

*

20. The overall quality of teaching-learning process in your institute is very good. *

4 -Strongly agree
3 - Agree
2 - Neutral
1 - Disagree
0 - Strongly disagree

21. Give three observation / suggestions to improve the overall teaching – learning experience in your institution.

This content is neither created nor endorsed by Google.



KTSP Mandal's Hutatma Rajguru Mahavidyalaya Rajgurunagar IQAC Student Satisfaction Survey Academic

Satisfaction Survey Year 2022-23

Email *

pallavitakalkar2@gmail.com

Guidelines for Students As per NAAC guideline, our college is conducting a Student Satisfaction Survey regarding Teaching – Learning and Evaluation, which will help to upgrade the quality in higher education. A student will have to respond to all the questions given in the following format with her/his sincere effort and thought. Her/his identity will not be revealed.

Please confirm this is the first and only time you answer this survey. *	
• Yes	
O No	

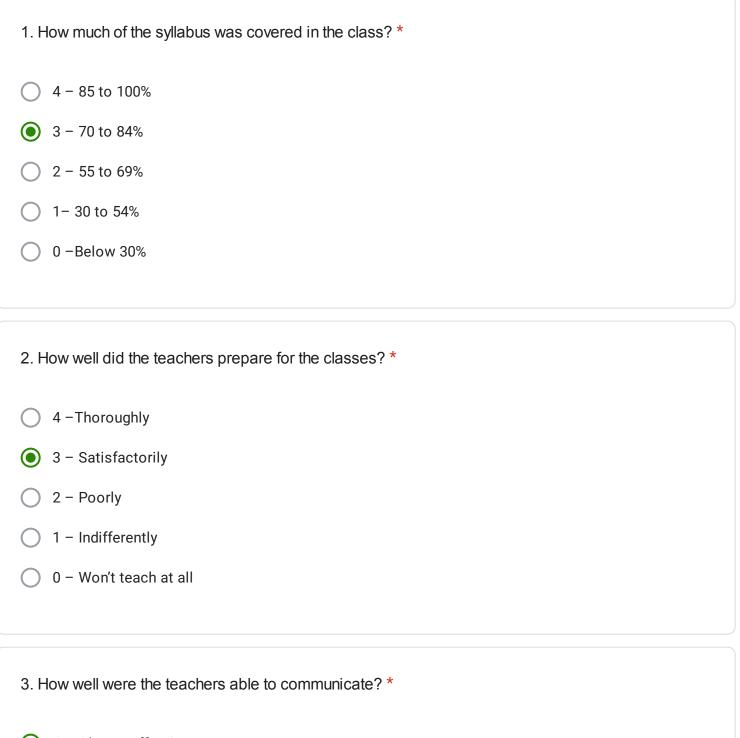
Name *
Pallavi Dashrath Takalkar
Age *
20
Email *
pallavitakalkar2@gmail.com a
Mobile No *
7498528914
Gender *
• Female
O Male
O Transgender

What degree program are you pursuing now? *
a) Bachelor's
🔘 b) Master's
O c) Other
What subject area are you currently pursuing? *
🔿 a) Arts
 a) Arts b) Commerce
b) Commerce
 b) Commerce c) Science

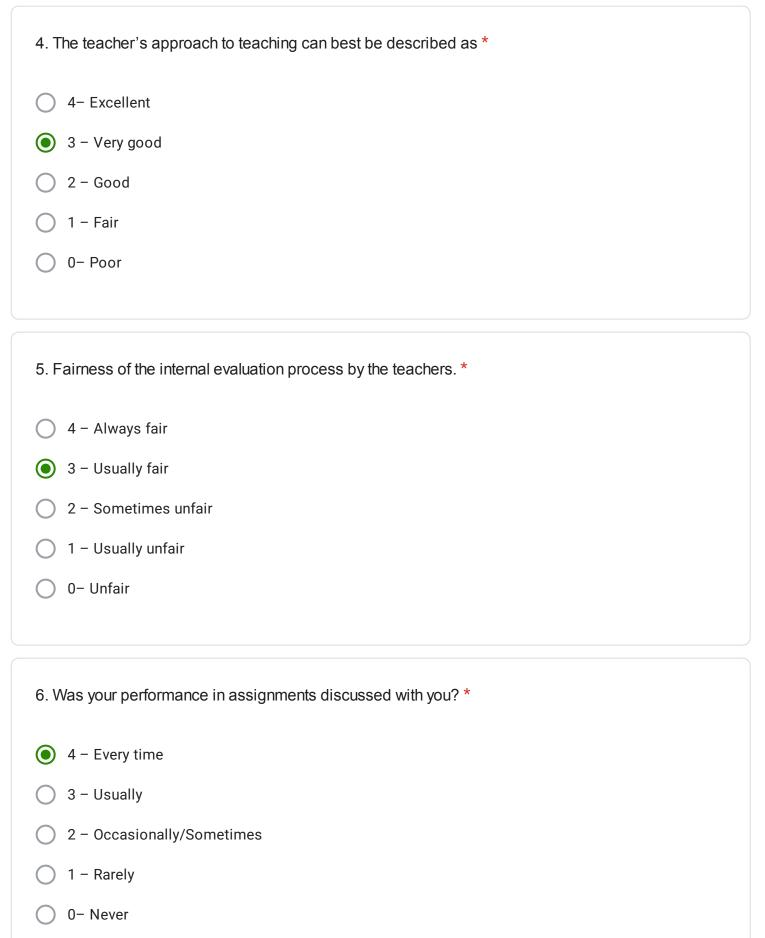
Criterion II – Teaching–Learning and Evaluation Student Satisfaction Survey on Teaching Learning Process

Instructions to fill the questionnaire

- All questions should be compulsorily attempted.
- Each question has five responses, choose the most appropriate one.
- The response to the qualitative question no. 21 is student's opportunity to give suggestions or improvements; she/he can also mention weaknesses of the institute here. (Kindly restrict your response to teaching learning process only)



- 4 Always effective
- 3 Sometimes effective
- 2 Just satisfactorily
- 1– Generally ineffective
-) 0– Very poor communication



*

7. The institute takes active interest in promoting internship, student exchange, field visit opportunities for students.

- → 4 Regularly
- 🖲 3 Often
- 🔵 2 Sometimes
-) 1 Rarely
-) 0- Never

8. The teaching and mentoring process in your institution facilitates you in cognitive, social and * emotional growth.

- 🔵 4 Significantly
- 3 Very well
- 2 Moderately
- 1 Marginally
- 🔵 0- Not at all

- 🔵 4 Strongly agree
- 🔵 3 Agree
- 🔵 2 Neutral
- 🔵 1 Disagree
- 🔵 0– Strongly disagree

10. Teachers inform you about your expected competencies, course outcomes and programme outcomes.

*

- 🔵 4 Every time
- 🔘 3 Usually
- 2- Occasionally/Sometimes
- 1 Rarely
- O Never

11. Your mentor does a necessary follow-up with an assigned task to you. *

- 4 Every time
- 🔵 3 Usually
- 2 Occasionally/Sometimes
- 🔵 1 Rarely
- 🔵 0 I don't have a mentor

12. The teachers illustrate the concepts through examples and applications. *

- 4 Every time
- 🔿 3 Usually
- 2 Occasionally/Sometimes
- 1 Rarely
- 🔵 0 Never

13. The teachers identify your strengths and encourage you with providing right level of challenges. *

- 🔵 4 Fully
- 🔵 3 Reasonably
- 🔵 2 Partially
- 🔵 1 Slightly
- 🔵 0– Unable to

14. Teachers are able to identify your weaknesses and help you to overcome them. *

- 🔵 4 Every time
- 🔵 3 Usually
- 2 Occasionally/Sometimes
- 🔵 1 Rarely
- 🔵 0 Never

15. The institution makes effort to engage students in the monitoring, review and continuous quality * improvement of the teaching learning process.

- 🔵 4 Strongly agree
- 🔘 3 Agree
- 2 Neutral
- 1 Disagree
- 0 Strongly disagree

16. The institute/ teachers use student centric methods, such as experiential learning, participative * learning and problem solving methodologies for enhancing learning experiences.

- 🔵 4 To a great extent
- 3 Moderate
- 2 Some what
- 🔵 1 Very little
- 🔵 0 Not at all

17. Teachers encourage you to participate in extracurricular activities.*

- 🔵 4 Strongly agree
- 🔘 3 Agree

2 – Neutral

- 🔘 1 Disagree
- 0 Strongly disagree

18. Efforts are made by the institute/ teachers to inculcate soft skills, life skills and employability * skills to make you ready for the world of work.

🔵 4 – To a great extent

- 3 Moderate
- 2 Some what
- 🔵 1 Very little
- 🔵 0 Not at all

19. What percentage of teachers use ICT tools such as LCD projector, Multimedia, etc. while teaching.

*

4 - Above 90%
3 - 70 - 89%
2 - 50 - 69%
1 - 30 - 49%
0 - Below 29%

*

20. The overall quality of teaching-learning process in your institute is very good. *

4 - Strongly agree
3 - Agree
2 - Neutral
1 - Disagree
0 - Strongly disagree

21. Give three observation / suggestions to improve the overall teaching – learning experience in your institution.

No

This content is neither created nor endorsed by Google.



KTSP Mandal's Hutatma Rajguru Mahavidyalaya Rajgurunagar IQAC Student Satisfaction Survey Academic

Satisfaction Survey Year 2022-23

Email *

pornimawalunj@gmail.com

Guidelines for Students As per NAAC guideline, our college is conducting a Student Satisfaction Survey regarding Teaching – Learning and Evaluation, which will help to upgrade the quality in higher education. A student will have to respond to all the questions given in the following format with her/his sincere effort and thought. Her/his identity will not be revealed.

Please confirm this is the first and only time you answer this survey. *	
• Yes	
O No	

Name *
Pornima Rajesh Walunj
Age * 19
Email *
pornimawalunj@gmail.com
Mobile No *
9322342622
Gender *
• Female
O Male

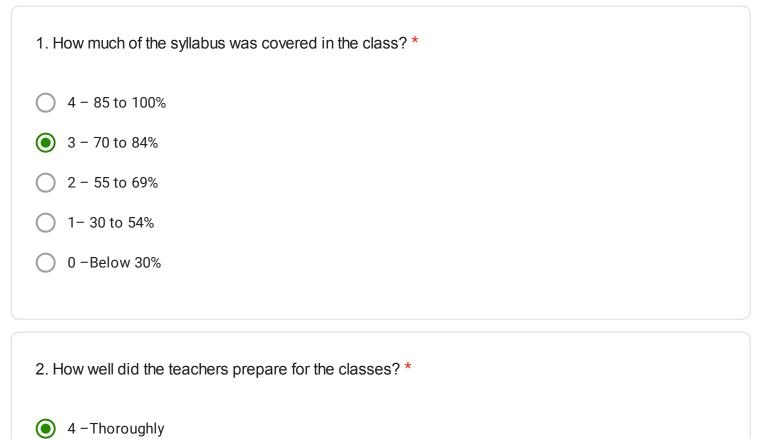
O Transgender

What degree program are you pursuing now? *
a) Bachelor's
) Master's
O c) Other
What subject area are you currently pursuing? *
) a) Arts
O b) Commerce
• c) Science
O d) B. Sc. Computer Science
O e) B. B. A. (BCA)

Criterion II – Teaching–Learning and Evaluation Student Satisfaction Survey on Teaching Learning Process

Instructions to fill the questionnaire

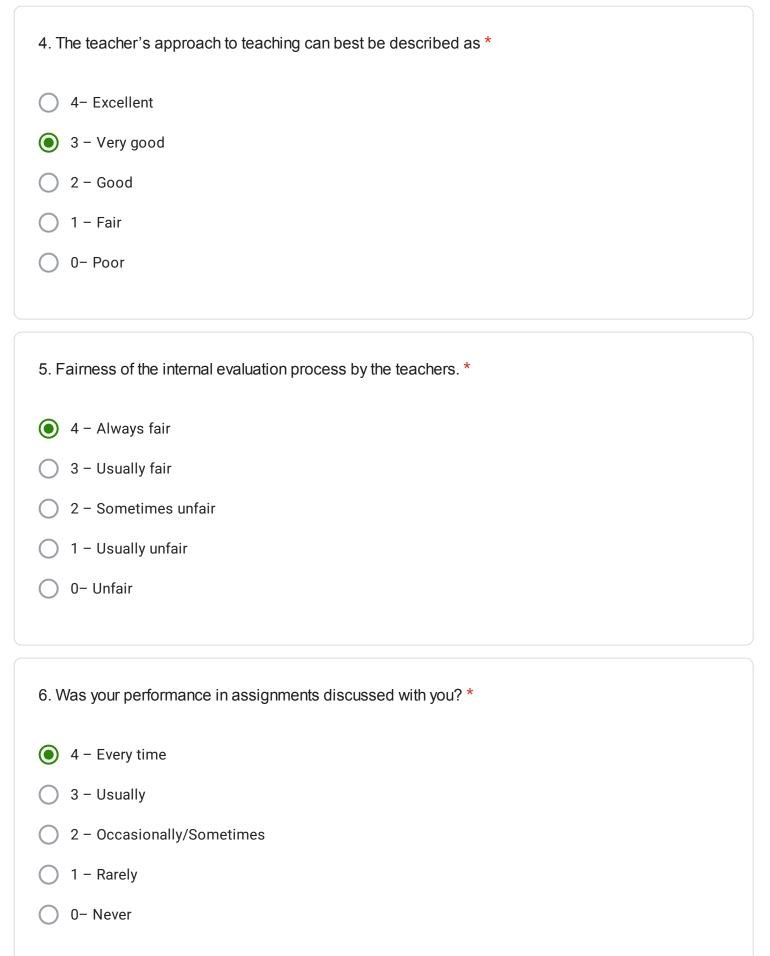
- All questions should be compulsorily attempted.
- Each question has five responses, choose the most appropriate one.
- The response to the qualitative question no. 21 is student's opportunity to give suggestions or improvements; she/he can also mention weaknesses of the institute here. (Kindly restrict your response to teaching learning process only)



- 3 Satisfactorily
- 🔘 2 Poorly
- 1 Indifferently
- 🔵 0 Won't teach at all

3. How well were the teachers able to communicate? *

- 4 Always effective
- 3 Sometimes effective
- 2 Just satisfactorily
-) 1− Generally ineffective
- 0 Very poor communication



*

7. The institute takes active interest in promoting internship, student exchange, field visit opportunities for students.

- 4 Regularly
- 🔵 3 Often
- 🔵 2 Sometimes
- 🔵 1 Rarely
-) 0- Never

8. The teaching and mentoring process in your institution facilitates you in cognitive, social and * emotional growth.

- 🔵 4 Significantly
- 🔘 3 Very well
- 2 Moderately
- 1 Marginally
- 🔵 0- Not at all

9.	The institution	provides multi	iple opportun	ities to learn a	and arow. *
· · ·					

- 🔵 4 Strongly agree
- 🔵 3 Agree
- 🔵 2 Neutral
- 🔵 1 Disagree
- 🔵 0– Strongly disagree

10. Teachers inform you about your expected competencies, course outcomes and programme outcomes.

*

- 🔵 4 Every time
- 🔘 3 Usually
- 2- Occasionally/Sometimes
- 1 Rarely
- O Never

11. Your mentor does a necessary follow-up with an assigned task to you. *

- 4 Every time
- 🔵 3 Usually
- 2 Occasionally/Sometimes
- 🔵 1 Rarely
- 🔵 0 I don't have a mentor

12. The teachers illustrate the concepts through examples and applications. *

- 🔵 4 Every time
- 🔘 3 Usually
- 2 Occasionally/Sometimes
- 1– Rarely
- 🔘 0 Never

13. The teachers identify your strengths and encourage you with providing right level of challenges. *

- 🔵 4 Fully
- 🔵 3 Reasonably
- 🔵 2 Partially
- 🔵 1 Slightly
- 🔵 0– Unable to

14. Teachers are able to identify your weaknesses and help you to overcome them. *

- 🔵 4 Every time
- 🔵 3 Usually
- 2 Occasionally/Sometimes
- 🔵 1 Rarely
- 🔵 0 Never

15. The institution makes effort to engage students in the monitoring, review and continuous quality * improvement of the teaching learning process.

- 🔵 4 Strongly agree
- 🔘 3 Agree
- 2 Neutral
- 🔵 1 Disagree
- 0 Strongly disagree

16. The institute/ teachers use student centric methods, such as experiential learning, participative * learning and problem solving methodologies for enhancing learning experiences.

- 🔵 4 To a great extent
- 3 Moderate
- 2 Some what
- 🔵 1 Very little
- 🔵 0 Not at all

17. Teachers encourage you to participate in extracurricular activities.*

- 🔵 4 Strongly agree
- 🔘 3 Agree

2 – Neutral

- 🔘 1 Disagree
- 0 Strongly disagree

18. Efforts are made by the institute/ teachers to inculcate soft skills, life skills and employability * skills to make you ready for the world of work.

🔵 4 – To a great extent

- 3 Moderate
- 2 Some what
- 🔵 1 Very little
- 🔵 0 Not at all

19. What percentage of teachers use ICT tools such as LCD projector, Multimedia, etc. while teaching.

*

- 🔵 4 Above 90%
- 3 70 89%
- 2 50 69%
- 0 1 30 49%
- 🔵 0 Below 29%

20. The overall quality of teaching-learning process in your institute is very good. *

- 🔵 3 Agree
- 🔵 2 Neutral
- 🔵 1 Disagree
- 🔵 0 Strongly disagree

21. Give three observation / suggestions to improve the overall teaching – learning experience in * your institution.

No

This content is neither created nor endorsed by Google.



KTSP Mandal's Hutatma Rajguru Mahavidyalaya Rajgurunagar IQAC Student Satisfaction Survey Academic

Satisfaction Survey Year 2022-23

Email *

omkarmali08975@gmail.com

Guidelines for Students As per NAAC guideline, our college is conducting a Student Satisfaction Survey regarding Teaching – Learning and Evaluation, which will help to upgrade the quality in higher education. A student will have to respond to all the questions given in the following format with her/his sincere effort and thought. Her/his identity will not be revealed.

Please confirm this is the first and only time you answer this survey. *	
• Yes	
O No	

Name *	
Omkar ram mali	
Age *	

19

Email *

omkarmali08975@gmail.com

Mobile No *

9689430371

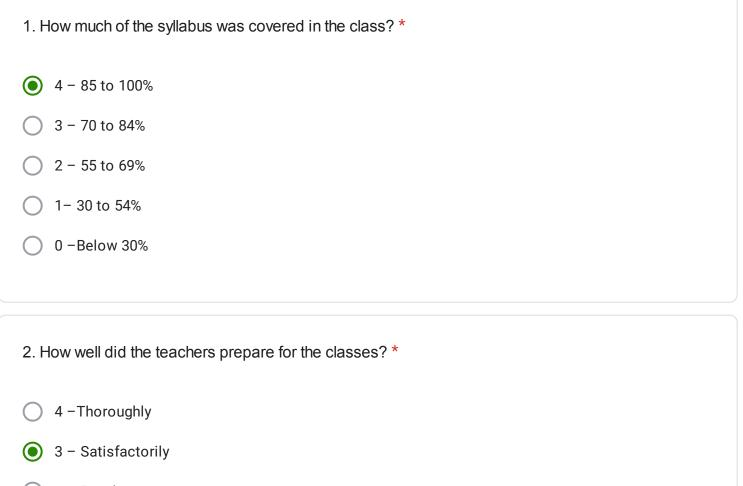
Gender *		
O Female		
Male		
O Transgender		

What degree program are you pursuing now? *
a) Bachelor's
🔘 b) Master's
O c) Other
What subject area are you currently pursuing? *
🔿 a) Arts
 a) Arts b) Commerce
b) Commerce
 b) Commerce c) Science

Criterion II – Teaching–Learning and Evaluation Student Satisfaction Survey on Teaching Learning Process

Instructions to fill the questionnaire

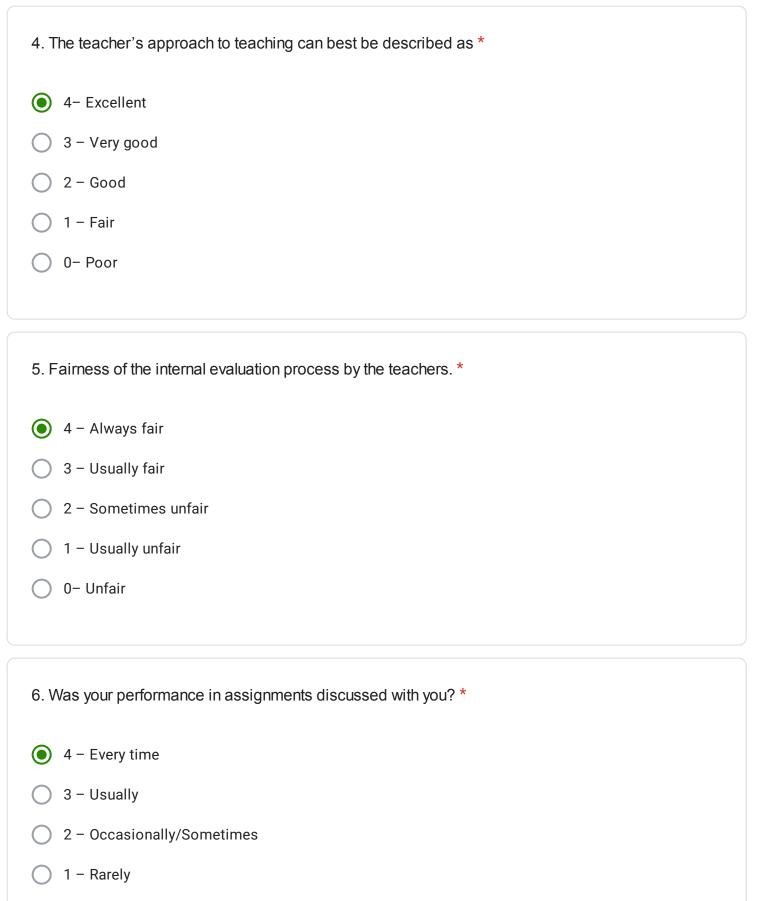
- All questions should be compulsorily attempted.
- Each question has five responses, choose the most appropriate one.
- The response to the qualitative question no. 21 is student's opportunity to give suggestions or improvements; she/he can also mention weaknesses of the institute here. (Kindly restrict your response to teaching learning process only)



- 2 Poorly
- 1 Indifferently
- 🔵 0 Won't teach at all

3. How well were the teachers able to communicate? *

- 4 Always effective
- 3 Sometimes effective
- 2 Just satisfactorily
-) 1− Generally ineffective
- 0 Very poor communication



🔵 0– Never

*

7. The institute takes active interest in promoting internship, student exchange, field visit opportunities for students.

- 4 Regularly
- 🔵 3 Often
- 🔵 2 Sometimes
- 🔵 1 Rarely
-) 0- Never

8. The teaching and mentoring process in your institution facilitates you in cognitive, social and * emotional growth.

- 🔵 4 Significantly
- 3 Very well
- 2 Moderately
- 1 Marginally
- 🔵 0- Not at all

9. The institution provides multiple opportunities to learn and gr
--

- 4 Strongly agree
- 🔵 3 Agree
- 🔵 2 Neutral
- 🔵 1 Disagree
- 🔵 0– Strongly disagree

10. Teachers inform you about your expected competencies, course outcomes and programme outcomes.

*

- 4 Every time
- 🔘 3 Usually
- 2- Occasionally/Sometimes
- 1 Rarely
- 0 Never

11. Your mentor does a necessary follow-up with an assigned task to you. *

- 4 Every time
- 🔵 3 Usually
- 2 Occasionally/Sometimes
- 🔵 1 Rarely
- 🔵 0 I don't have a mentor

12. The teachers illustrate the concepts through examples and applications. *

- 4 Every time
- 🔿 3 Usually
- 2 Occasionally/Sometimes
- 1 Rarely
- 🔵 0 Never

13. The teachers identify your strengths and encourage you with providing right level of challenges. *

- 🔵 4 Fully
- 🔵 3 Reasonably
- 🔵 2 Partially
- 🔵 1 Slightly
- 🔵 0– Unable to

14. Teachers are able to identify your weaknesses and help you to overcome them. *

- 4 Every time
- 🔵 3 Usually
- 2 Occasionally/Sometimes
- 🔵 1 Rarely
- 🔵 0 Never

15. The institution makes effort to engage students in the monitoring, review and continuous quality * improvement of the teaching learning process.

- 4 Strongly agree
- 🔘 3 Agree
- 2 Neutral
- 🔘 1 Disagree
- 0 Strongly disagree

16. The institute/ teachers use student centric methods, such as experiential learning, participative * learning and problem solving methodologies for enhancing learning experiences.

- 4 To a great extent
- 🔵 3 Moderate
- 2 Some what
- 🔵 1 Very little
- 🔵 0 Not at all

17. Teachers encourage you to participate in extracurricular activities. *

- 🜔 4 Strongly agree
- 🔘 3 Agree

2 – Neutral

- 🔘 1 Disagree
- 🔘 0 Strongly disagree

18. Efforts are made by the institute/ teachers to inculcate soft skills, life skills and employability * skills to make you ready for the world of work.

• 4 – To a great extent

- 3 Moderate
- 2 Some what
- 🔵 1 Very little
- 🔵 0 Not at all

19. What percentage of teachers use ICT tools such as LCD projector, Multimedia, etc. while teaching.

*

4 - Above 90%
3 - 70 - 89%
2 - 50 - 69%
1 - 30 - 49%
0 - Below 29%

20. The overall quality of teaching-learning process in your institute is very good. *

- 🔵 3 Agree
- 2 Neutral
- 🔵 1 Disagree
- 🔵 0 Strongly disagree

21. Give three observation / suggestions to improve the overall teaching – learning experience in * your institution.

Good

This content is neither created nor endorsed by Google.



KTSP Mandal's Hutatma Rajguru Mahavidyalaya Rajgurunagar IQAC Student Satisfaction Survey Academic

Satisfaction Survey Year 2022-23

Email *

surajbombale9017@gmail.com

Guidelines for Students As per NAAC guideline, our college is conducting a Student Satisfaction Survey regarding Teaching – Learning and Evaluation, which will help to upgrade the quality in higher education. A student will have to respond to all the questions given in the following format with her/his sincere effort and thought. Her/his identity will not be revealed.

Please confirm this is the first and only time you answer this survey. *
• Yes
O No

Name *	
Suraj Rajendra Bombale	
a t	
Age *	
21	

Email * surajbombale9017@gmail.com

Mobile No *

8308250652

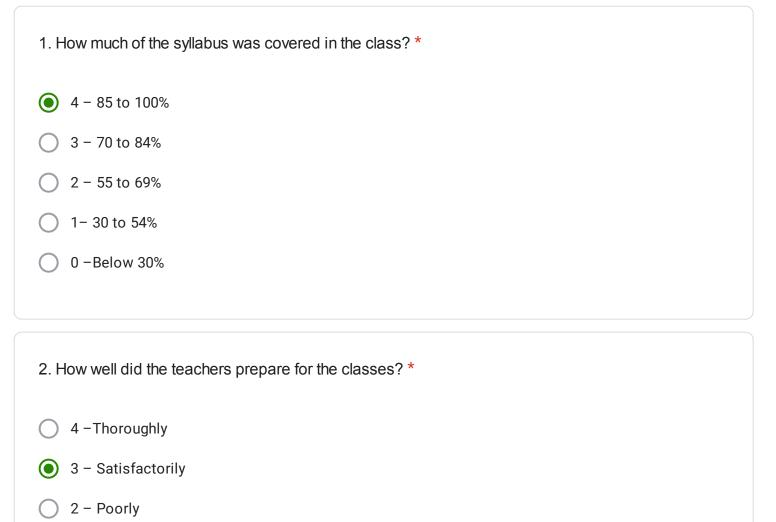
Gender *		
Female		
Male		
Transgender		

What degree program are you pursuing now? *
a) Bachelor's
🔘 b) Master's
O c) Other
What subject area are you currently pursuing? *
) a) Arts
 a) Arts b) Commerce
b) Commerce
 b) Commerce c) Science

Criterion II – Teaching–Learning and Evaluation Student Satisfaction Survey on Teaching Learning Process

Instructions to fill the questionnaire

- All questions should be compulsorily attempted.
- Each question has five responses, choose the most appropriate one.
- The response to the qualitative question no. 21 is student's opportunity to give suggestions or improvements; she/he can also mention weaknesses of the institute here. (Kindly restrict your response to teaching learning process only)



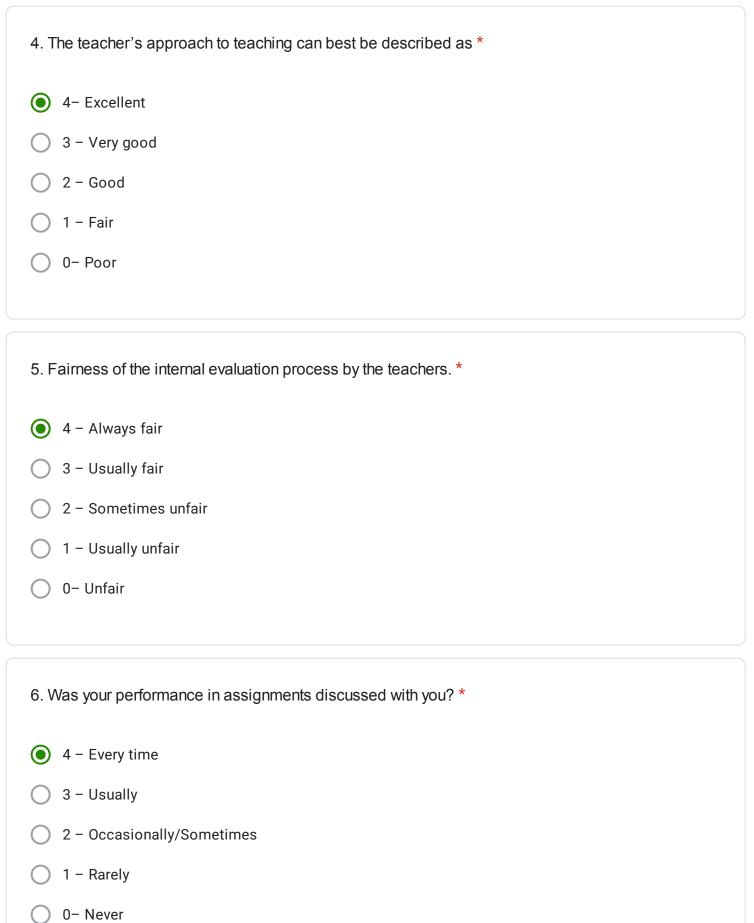
3. How well were the teachers able to communicate? *

• 4 – Always effective

1 - Indifferently

0 - Won't teach at all

- 3 Sometimes effective
- 2 Just satisfactorily
-) 1− Generally ineffective
-) 0– Very poor communication



*

7. The institute takes active interest in promoting internship, student exchange, field visit opportunities for students.

- 4 Regularly
- 🔵 3 Often
- 🔵 2 Sometimes
- 🔵 1 Rarely
-) 0- Never

8. The teaching and mentoring process in your institution facilitates you in cognitive, social and * emotional growth.

- 🔵 4 Significantly
- 🔘 3 Very well
- 2 Moderately
- 1 Marginally
- 🔵 0- Not at all

9. The institution provides multiple opport	unities to learn and grow. *
---	---------------------------------------

- 4 Strongly agree
- 🔵 3 Agree
- 🔵 2 Neutral
- 🔵 1 Disagree
- 🔵 0– Strongly disagree

10. Teachers inform you about your expected competencies, course outcomes and programme outcomes.

*

- 4 Every time
- 🔘 3 Usually
- 2- Occasionally/Sometimes
- 1 Rarely
- 0 Never

11. Your mentor does a necessary follow-up with an assigned task to you. *

- 4 Every time
- 🔵 3 Usually
- 2 Occasionally/Sometimes
- 🔵 1 Rarely
- 🔵 0 I don't have a mentor

12. The teachers illustrate the concepts through examples and applications. *

- 4 Every time
- 🔿 3 Usually
- 2 Occasionally/Sometimes
- 1 Rarely
- 🔵 0 Never

13. The teachers identify your strengths and encourage you with providing right level of challenges. *

- 🔵 4 Fully
- 🔵 3 Reasonably
- 🔵 2 Partially
- 🔵 1 Slightly
- 🔵 0– Unable to

14. Teachers are able to identify your weaknesses and help you to overcome them. *

- 4 Every time
- 🔵 3 Usually
- 2 Occasionally/Sometimes
- 🔵 1 Rarely
- 🔵 0 Never

15. The institution makes effort to engage students in the monitoring, review and continuous quality * improvement of the teaching learning process.

- 4 Strongly agree
- 🔘 3 Agree
- 2 Neutral
- 🔘 1 Disagree
- 0 Strongly disagree

16. The institute/ teachers use student centric methods, such as experiential learning, participative * learning and problem solving methodologies for enhancing learning experiences.

- 4 To a great extent
- 3 Moderate
- 2 Some what
- 🔵 1 Very little
- 🔵 0 Not at all

17. Teachers encourage you to participate in extracurricular activities. *

- 🔵 4 Strongly agree
- 🔘 3 Agree

2 – Neutral

- 🔘 1 Disagree
- 0 Strongly disagree

18. Efforts are made by the institute/ teachers to inculcate soft skills, life skills and employability * skills to make you ready for the world of work.

• 4 – To a great extent

- 3 Moderate
- 2 Some what
- 🔵 1 Very little
- 🔵 0 Not at all

19. What percentage of teachers use ICT tools such as LCD projector, Multimedia, etc. while teaching.

*

4 - Above 90%
3 - 70 - 89%
2 - 50 - 69%
1 - 30 - 49%
0 - Below 29%

20. The overall quality of teaching-learning process in your institute is very good. *

- 🔵 3 Agree
- 2 Neutral
- 🔵 1 Disagree
- 🔵 0 Strongly disagree

21. Give three observation / suggestions to improve the overall teaching – learning experience in * your institution.

Good teaching

This content is neither created nor endorsed by Google.



KTSP Mandal's Hutatma Rajguru Mahavidyalaya Rajgurunagar IQAC Student Satisfaction Survey Academic

Satisfaction Survey Year 2022-23

Email *

dhumalanisha5@gmail.com

Guidelines for Students As per NAAC guideline, our college is conducting a Student Satisfaction Survey regarding Teaching – Learning and Evaluation, which will help to upgrade the quality in higher education. A student will have to respond to all the questions given in the following format with her/his sincere effort and thought. Her/his identity will not be revealed.

Please confirm this is the first and only time you answer this survey. *
• Yes
O No

Name *	
Anisha Somnath Dhumal	
Age *	
19	
Email *	
dhumalanisha5@gmail.com	
Mobile No *	
7038065417	

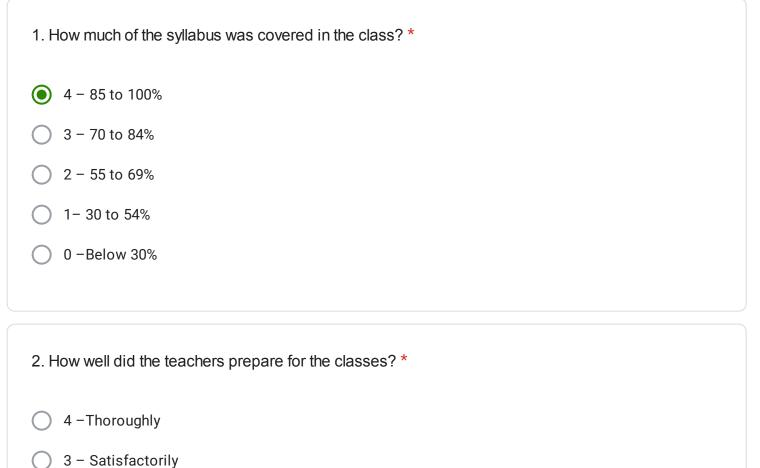
Gender*	
• Female	
O Male	
Transgender	

What degree program are you pursuing now? *
a) Bachelor's
🔘 b) Master's
O c) Other
What subject area are you currently pursuing? *
🔿 a) Arts
 a) Arts b) Commerce
b) Commerce
 b) Commerce c) Science

Criterion II – Teaching–Learning and Evaluation Student Satisfaction Survey on Teaching Learning Process

Instructions to fill the questionnaire

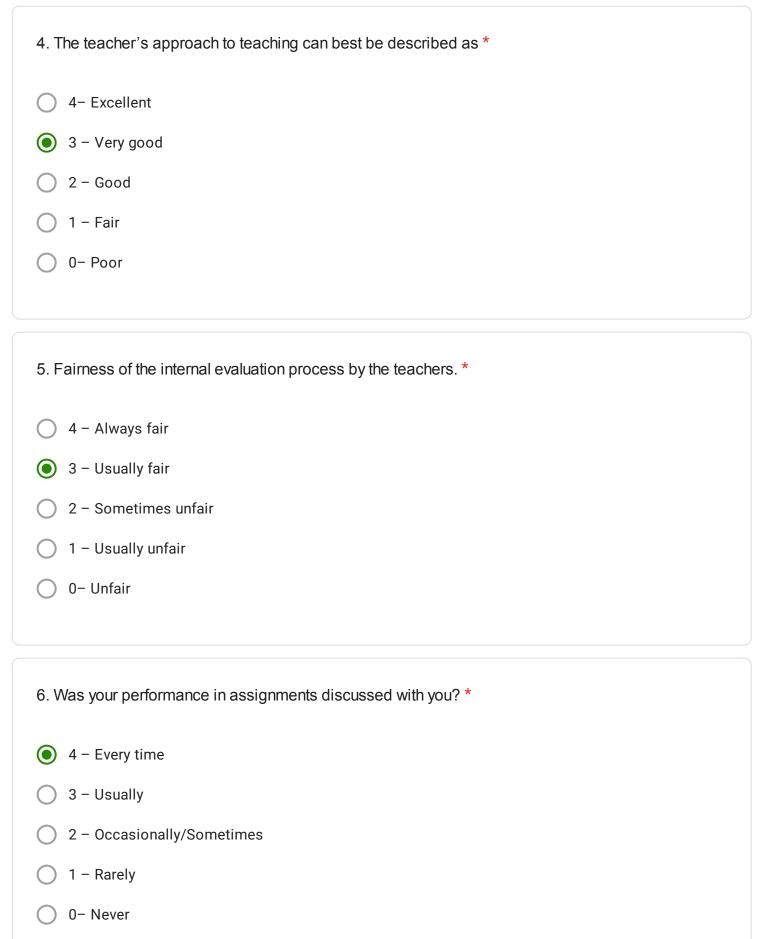
- All questions should be compulsorily attempted.
- Each question has five responses, choose the most appropriate one.
- The response to the qualitative question no. 21 is student's opportunity to give suggestions or improvements; she/he can also mention weaknesses of the institute here. (Kindly restrict your response to teaching learning process only)



- 🔵 2 Poorly
- 1 Indifferently
- 🔵 0 Won't teach at all

3. How well were the teachers able to communicate? *

- 4 Always effective
- 3 Sometimes effective
- 2 Just satisfactorily
-) 1− Generally ineffective
- 0 Very poor communication



*

7. The institute takes active interest in promoting internship, student exchange, field visit opportunities for students.

- 4 Regularly
- 🔵 3 Often
- 🔵 2 Sometimes
- 🔵 1 Rarely
-) 0- Never

8. The teaching and mentoring process in your institution facilitates you in cognitive, social and * emotional growth.

- 4 Significantly
 3 Very well
 2 Moderately
 1 Marginally
- 🔿 0- Not at all

9. Tł	ne institution	provides	multiple	opportunities	to	learn and	grow.	*
-------	----------------	----------	----------	---------------	----	-----------	-------	---

- 🔵 4 Strongly agree
- 🔵 3 Agree
- 🔵 2 Neutral
- 🔵 1 Disagree
- 🔵 0– Strongly disagree

10. Teachers inform you about your expected competencies, course outcomes and programme outcomes.

*

- 4 Every time
- 🔘 3 Usually
- 2- Occasionally/Sometimes
- 1 Rarely
- O Never

11. Your mentor does a necessary follow-up with an assigned task to you. *

- 4 Every time
- 🔵 3 Usually
- 2 Occasionally/Sometimes
- 🔵 1 Rarely
 - 🔵 0 I don't have a mentor

12. The teachers illustrate the concepts through examples and applications. *

- 4 Every time
- 3 Usually
- 2 Occasionally/Sometimes
- 1 Rarely
- 🔵 0 Never

13. The teachers identify your strengths and encourage you with providing right level of challenges. *

- 4 Fully
- 🔵 3 Reasonably
- 🔵 2 Partially
- 🔵 1 Slightly
- 🔵 0– Unable to

14. Teachers are able to identify your weaknesses and help you to overcome them. *

- 🔵 4 Every time
- 🔵 3 Usually
- 2 Occasionally/Sometimes
- 🔵 1 Rarely
- 🔵 0 Never

15. The institution makes effort to engage students in the monitoring, review and continuous quality * improvement of the teaching learning process.

- 🔵 4 Strongly agree
- 🔘 3 Agree
- 2 Neutral
- 1 Disagree
- 0 Strongly disagree

16. The institute/ teachers use student centric methods, such as experiential learning, participative * learning and problem solving methodologies for enhancing learning experiences.

- 🔵 4 To a great extent
- 3 Moderate
- 2 Some what
- 🔵 1 Very little
- 🔵 0 Not at all

17. Teachers encourage you to participate in extracurricular activities.*

- 🔵 4 Strongly agree
- 🔘 3 Agree

2 – Neutral

- 🔘 1 Disagree
- 0 Strongly disagree

18. Efforts are made by the institute/ teachers to inculcate soft skills, life skills and employability * skills to make you ready for the world of work.

- 🔵 4 To a great extent
- 🔵 3 Moderate
- 2 Some what
- 🔵 1 Very little
- 🔵 0 Not at all

19. What percentage of teachers use ICT tools such as LCD projector, Multimedia, etc. while teaching.

*

- 🔵 4 Above 90%
- 3 70 89%
- 2 50 69%
- 0 1 30 49%
- 🔵 0 Below 29%

20. The overall quality of teaching-learning process in your institute is very good. *

- 🔵 3 Agree
- 🔵 2 Neutral
- 🔵 1 Disagree
-) 0 Strongly disagree

21. Give three observation / suggestions to improve the overall teaching – learning experience in * your institution.

Try to reach out to the students and ask their queries..

This content is neither created nor endorsed by Google.



Academic

KTSP Mandal's Hutatma Rajguru Mahavidyalaya Rajgurunagar IQAC Student

Satisfaction Survey Year 2022-23

Email *

mohitpatel9284458863@gmail.com

Guidelines for Students As per NAAC guideline, our college is conducting a Student Satisfaction Survey regarding Teaching – Learning and Evaluation, which will help to upgrade the quality in higher education. A student will have to respond to all the questions given in the following format with her/his sincere effort and thought. Her/his identity will not be revealed.

Please confirm this is the first and only time you answer this survey. *	
• Yes	
O No	

Name *			
Mohit Patel	 	 	

20

Age *

20

Email *

mohitpatel9284458863@gmail.com

Mobile No *

9284458863

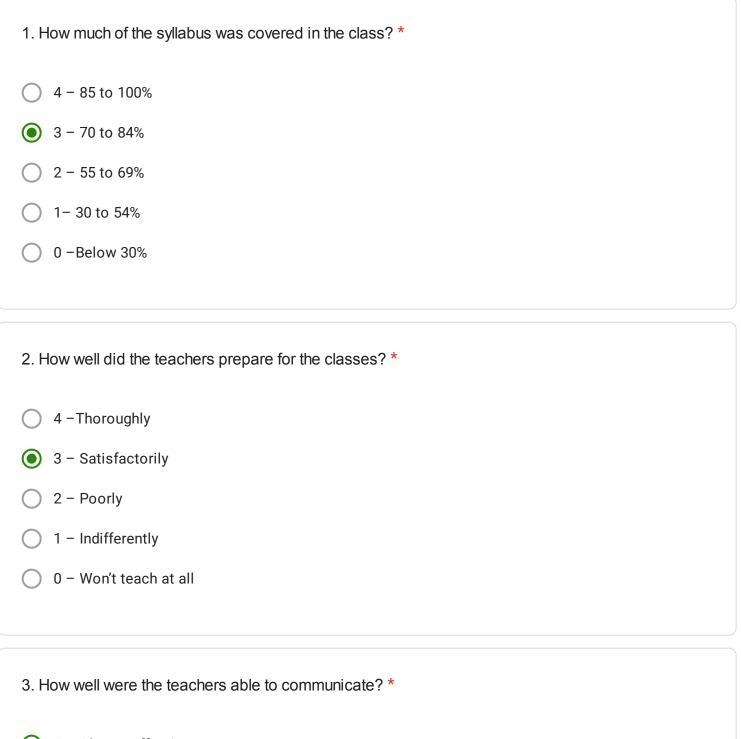
Gender *	
O Female	
Male	
O Transgender	

What degree program are you pursuing now? *
a) Bachelor's
🔘 b) Master's
O c) Other
What subject area are you currently pursuing? *
🔿 a) Arts
 a) Arts b) Commerce
b) Commerce
 b) Commerce c) Science

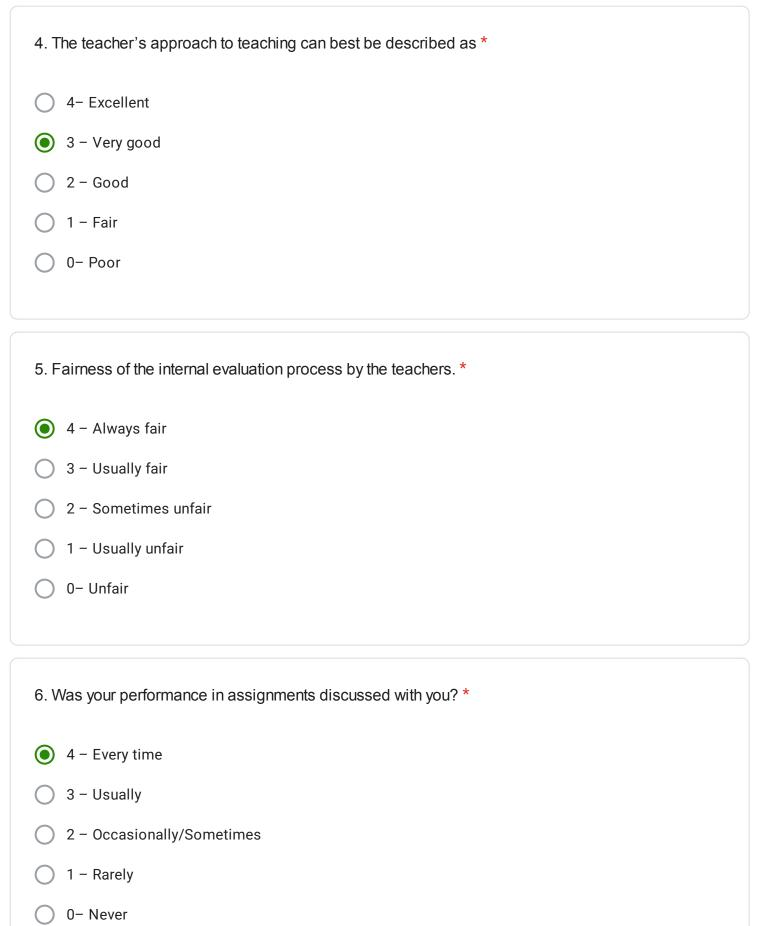
Criterion II – Teaching–Learning and Evaluation Student Satisfaction Survey on Teaching Learning Process

Instructions to fill the questionnaire

- All questions should be compulsorily attempted.
- Each question has five responses, choose the most appropriate one.
- The response to the qualitative question no. 21 is student's opportunity to give suggestions or improvements; she/he can also mention weaknesses of the institute here. (Kindly restrict your response to teaching learning process only)



- 4 Always effective
- 3 Sometimes effective
- 2 Just satisfactorily
- 1– Generally ineffective
-) 0– Very poor communication



*

7. The institute takes active interest in promoting internship, student exchange, field visit opportunities for students.

- 4 Regularly
- 🔵 3 Often
- 🔵 2 Sometimes
- 🔵 1 Rarely
-) 0- Never

8. The teaching and mentoring process in your institution facilitates you in cognitive, social and * emotional growth.

- 🔵 4 Significantly
- 3 Very well
- 2 Moderately
- 1 Marginally
- 🔵 0- Not at all

9. The institution provides multiple opportunities to learn and	grow.	×
---	-------	---

- 4 Strongly agree
- 🔵 3 Agree
- 🔵 2 Neutral
- 🔵 1 Disagree
- 🔵 0– Strongly disagree

10. Teachers inform you about your expected competencies, course outcomes and programme outcomes.

*

- 4 Every time
- 🔘 3 Usually
- 2- Occasionally/Sometimes
- 1 Rarely
- O Never

11. Your mentor does a necessary follow-up with an assigned task to you. *

- 4 Every time
- 🔵 3 Usually
- 2 Occasionally/Sometimes
- 🔵 1 Rarely
- 🔵 0 I don't have a mentor

12. The teachers illustrate the concepts through examples and applications. *

- 4 Every time
- 🔿 3 Usually
- 2 Occasionally/Sometimes
- 1 Rarely
- 🔵 0 Never

13. The teachers identify your strengths and encourage you with providing right level of challenges. *

- 🔵 4 Fully
- 🔵 3 Reasonably
- 🔵 2 Partially
- 🔵 1 Slightly
- 🔵 0– Unable to

14. Teachers are able to identify your weaknesses and help you to overcome them. *

- 4 Every time
- 🔵 3 Usually
- 2 Occasionally/Sometimes
- 🔵 1 Rarely
- 🔵 0 Never

15. The institution makes effort to engage students in the monitoring, review and continuous quality * improvement of the teaching learning process.

- 4 Strongly agree
- 🔘 3 Agree
- 2 Neutral
- 🔘 1 Disagree
- 0 Strongly disagree

16. The institute/ teachers use student centric methods, such as experiential learning, participative * learning and problem solving methodologies for enhancing learning experiences.

- 4 To a great extent
- 3 Moderate
- 2 Some what
- 🔵 1 Very little
- 🔵 0 Not at all

17. Teachers encourage you to participate in extracurricular activities. *

- 4 Strongly agree
- 🔘 3 Agree

2 – Neutral

- 🔵 1 Disagree
- 🔘 0 Strongly disagree

18. Efforts are made by the institute/ teachers to inculcate soft skills, life skills and employability * skills to make you ready for the world of work.

• 4 – To a great extent

- 3 Moderate
- 2 Some what
- 🔵 1 Very little
- 🔵 0 Not at all

19. What percentage of teachers use ICT tools such as LCD projector, Multimedia, etc. while teaching.

*

- 🔵 4 Above 90%
- 3 70 89%
- 2 50 69%
- 0 1 30 49%
- 🔵 0 Below 29%

20. The overall quality of teaching-learning process in your institute is very good. *

- 4 Strongly agree
- 🔵 3 Agree
- 2 Neutral
- 🔵 1 Disagree
- 🔵 0 Strongly disagree

21. Give three observation / suggestions to improve the overall teaching – learning experience in * your institution.

Good

This content is neither created nor endorsed by Google.



KTSP Mandal's Hutatma Rajguru Mahavidyalaya Rajgurunagar IQAC Student Satisfaction Survey Academic

Satisfaction Survey Year 2022-23

Email *

pbomble143@gmail.com

Guidelines for Students As per NAAC guideline, our college is conducting a Student Satisfaction Survey regarding Teaching – Learning and Evaluation, which will help to upgrade the quality in higher education. A student will have to respond to all the questions given in the following format with her/his sincere effort and thought. Her/his identity will not be revealed.

Please confirm this is the first and only time you answer this survey. *	
• Yes	
Νο	
No	

Name *	
Prashant mhataraba bomble	
Age *	
19	
Email *	
pbomble143Gmail.com	
Mobile No *	
8010519052	
Gender *	
Female	
Male	

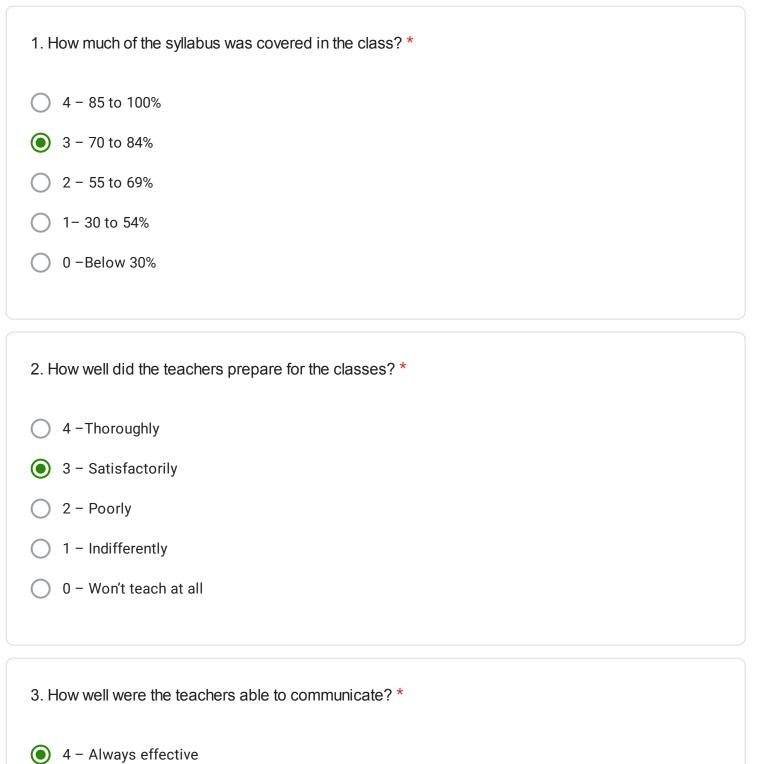
Transgender

What degree program are you pursuing now? *
a) Bachelor's
🔘 b) Master's
O c) Other
What subject area are you currently pursuing? *
🔿 a) Arts
 a) Arts b) Commerce
b) Commerce
 b) Commerce c) Science

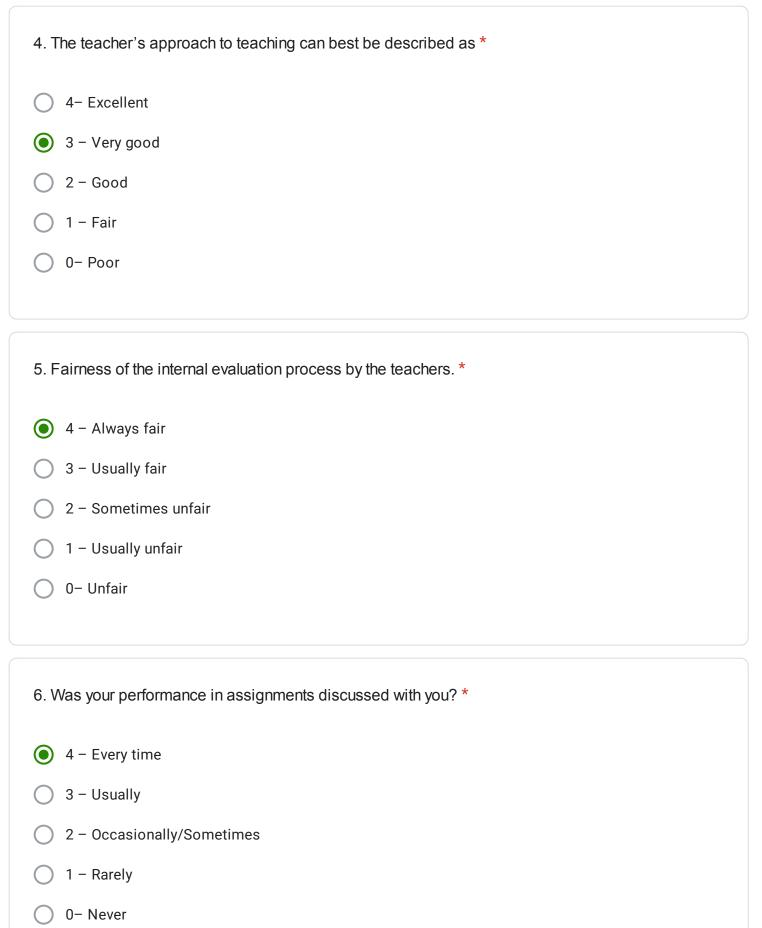
Criterion II – Teaching–Learning and Evaluation Student Satisfaction Survey on Teaching Learning Process

Instructions to fill the questionnaire

- All questions should be compulsorily attempted.
- Each question has five responses, choose the most appropriate one.
- The response to the qualitative question no. 21 is student's opportunity to give suggestions or improvements; she/he can also mention weaknesses of the institute here. (Kindly restrict your response to teaching learning process only)



- 3 Sometimes effective
- 2 Just satisfactorily
- 1– Generally ineffective
-) 0– Very poor communication



*

7. The institute takes active interest in promoting internship, student exchange, field visit opportunities for students.

- 4 Regularly
- 🔵 3 Often
- 🔵 2 Sometimes
- 🔵 1 Rarely
-) 0- Never

8. The teaching and mentoring process in your institution facilitates you in cognitive, social and * emotional growth.

- 🔵 4 Significantly
- 🔘 3 Very well
- 2 Moderately
- 1 Marginally
- 🔵 0- Not at all

9. The institution provides multiple opportunities to learn and grow. *
4 – Strongly agree
🔘 3 – Agree
2 – Neutral
🔘 1 – Disagree
○ 0− Strongly disagree
10. Teachers inform you about your expected competencies, course outcomes and programme * outcomes.
O 4 – Every time
🔘 3 – Usually
2- Occasionally/Sometimes
0 1 - Rarely

11. Your mentor does a necessary follow-up with an assigned task to you. *

- 4 Every time
- 🔵 3 Usually
- 2 Occasionally/Sometimes
- 1 Rarely
- 🔵 0 I don't have a mentor

12. The teachers illustrate the concepts through examples and applications. *

- 🔵 4 Every time
- 🔵 3 Usually
- 2 Occasionally/Sometimes
- 1– Rarely
- 🔵 0 Never

13. The teachers identify your strengths and encourage you with providing right level of challenges. *

- 🔵 4 Fully
- 🔵 3 Reasonably
- 🔵 2 Partially
- 🔵 1 Slightly
- 🔵 0– Unable to

14. Teachers are able to identify your weaknesses and help you to overcome them. *

- 🔵 4 Every time
- 🔵 3 Usually
- 2 Occasionally/Sometimes
- 🔵 1 Rarely
- 🔵 0 Never

15. The institution makes effort to engage students in the monitoring, review and continuous quality * improvement of the teaching learning process.

- 🔵 4 Strongly agree
- 🔵 3 Agree
- 🔘 2 Neutral
- 🔵 1 Disagree
- 0 Strongly disagree

16. The institute/ teachers use student centric methods, such as experiential learning, participative * learning and problem solving methodologies for enhancing learning experiences.

- 🔵 4 To a great extent
- 3 Moderate
- 2 Some what
- 🔵 1 Very little
- 🔵 0 Not at all

17. Teachers encourage you to participate in extracurricular activities. *

- 🜔 4 Strongly agree
- 🔘 3 Agree

2 – Neutral

- 🔘 1 Disagree
- 🔘 0 Strongly disagree

18. Efforts are made by the institute/ teachers to inculcate soft skills, life skills and employability * skills to make you ready for the world of work.

🔵 4 – To a great extent

- 3 Moderate
- 2 Some what
- 🔵 1 Very little
- 🔵 0 Not at all

19. What percentage of teachers use ICT tools such as LCD projector, Multimedia, etc. while teaching.

*

- 🔵 4 Above 90%
- 3 70 89%
- 2 50 69%
- 0 1 30 49%
- 🔵 0 Below 29%

20. The overall quality of teaching-learning process in your institute is very good. *

- 🔵 3 Agree
- 2 Neutral
- 🔵 1 Disagree
- 🔵 0 Strongly disagree

21. Give three observation / suggestions to improve the overall teaching – learning experience in * your institution.

Good

This content is neither created nor endorsed by Google.



KTSP Mandal's Hutatma Rajguru Mahavidyalaya Rajgurunagar IQAC Student Satisfaction Survey Academic

Satisfaction Survey Year 2022-23

Email *

ankitawalunj191@gmail.com

Guidelines for Students As per NAAC guideline, our college is conducting a Student Satisfaction Survey regarding Teaching – Learning and Evaluation, which will help to upgrade the quality in higher education. A student will have to respond to all the questions given in the following format with her/his sincere effort and thought. Her/his identity will not be revealed.

Please confirm this is the first and only time you answer this survey. *	
• Yes	
O No	

Name *	
Walunj Ankita Tukaram	
Age *	
20	
Email *	
ankitawalunj191@gmail.com	
Mobile No *	
7218128345	

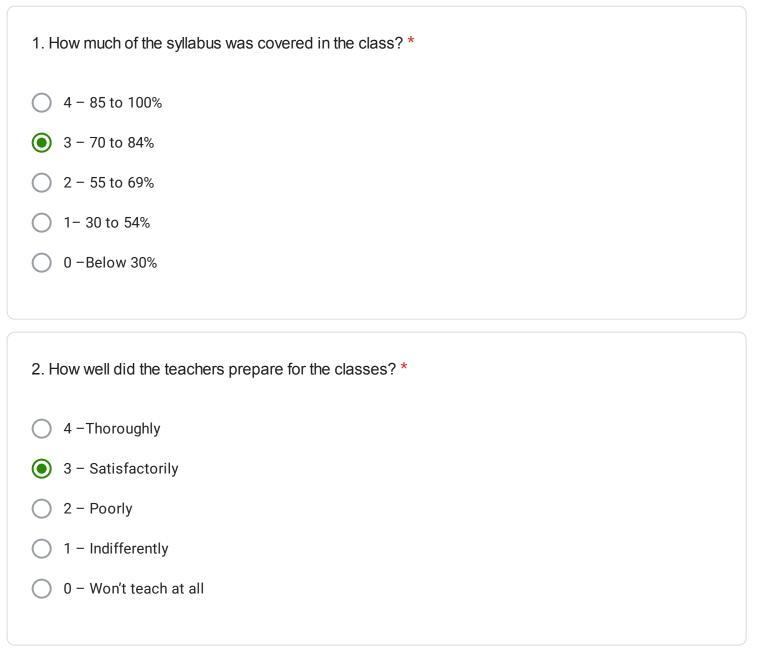
Gender *	
• Female	
O Male	
O Transgender	

What degree program are you pursuing now? *
a) Bachelor's
) Master's
O c) Other
What subject area are you currently pursuing? *
) a) Arts
) Commerce
 b) Commerce c) Science
O c) Science

Criterion II – Teaching–Learning and Evaluation Student Satisfaction Survey on Teaching Learning Process


Instructions to fill the questionnaire

- All questions should be compulsorily attempted.
- Each question has five responses, choose the most appropriate one.
- The response to the qualitative question no. 21 is student's opportunity to give suggestions or improvements; she/he can also mention weaknesses of the institute here. (Kindly restrict your response to teaching learning process only)



3. How well were the teachers able to communicate? *

- 4 Always effective
- 3 Sometimes effective
- 2 Just satisfactorily
-) 1− Generally ineffective
-) 0– Very poor communication



*

7. The institute takes active interest in promoting internship, student exchange, field visit opportunities for students.

- 4 Regularly
- 🔵 3 Often
- 🔵 2 Sometimes
- 🔵 1 Rarely
-) 0- Never

8. The teaching and mentoring process in your institution facilitates you in cognitive, social and * emotional growth.

- 🔵 4 Significantly
- 3 Very well
- 2 Moderately
- 1 Marginally
- 🔵 0- Not at all

9. Tł	ne institution	provides	multiple	opportunities	to	learn and	grow.	*
-------	----------------	----------	----------	---------------	----	-----------	-------	---

- 🔵 4 Strongly agree
- 🔵 3 Agree
- 🔵 2 Neutral
- 🔵 1 Disagree
- 🔵 0– Strongly disagree

10. Teachers inform you about your expected competencies, course outcomes and programme outcomes.

*

- 4 Every time
- 🔘 3 Usually
- 2- Occasionally/Sometimes
- 1 Rarely
- O Never

11. Your mentor does a necessary follow-up with an assigned task to you. *

- 4 Every time
- 🔵 3 Usually
- 2 Occasionally/Sometimes
- 🔵 1 Rarely
- 🔵 0 I don't have a mentor

12. The teachers illustrate the concepts through examples and applications. *

- 4 Every time
- 🔿 3 Usually
- 2 Occasionally/Sometimes
- 1 Rarely
- 🔘 0 Never

13. The teachers identify your strengths and encourage you with providing right level of challenges. *

- 🔵 4 Fully
- 🔵 3 Reasonably
- 🔵 2 Partially
- 🔵 1 Slightly
- 🔵 0– Unable to

14. Teachers are able to identify your weaknesses and help you to overcome them. *

- 🔵 4 Every time
- 🔵 3 Usually
- 2 Occasionally/Sometimes
- 🔵 1 Rarely
- 🔵 0 Never

15. The institution makes effort to engage students in the monitoring, review and continuous quality * improvement of the teaching learning process.

- 🔵 4 Strongly agree
- 🔘 3 Agree
- 2 Neutral
- 🔵 1 Disagree
- 0 Strongly disagree

16. The institute/ teachers use student centric methods, such as experiential learning, participative * learning and problem solving methodologies for enhancing learning experiences.

- 🔵 4 To a great extent
- 🖲 3 Moderate
- 2 Some what
- 🔵 1 Very little
- 🔵 0 Not at all

17. Teachers encourage you to participate in extracurricular activities. *

- 🔵 4 Strongly agree
- 3 Agree

2 – Neutral

- 🔘 1 Disagree
- 0 Strongly disagree

*

18. Efforts are made by the institute/ teachers to inculcate soft skills, life skills and employability * skills to make you ready for the world of work.

🔵 4 – To a great extent

- 3 Moderate
- 2 Some what
- 🔵 1 Very little
- 🔵 0 Not at all

19. What percentage of teachers use ICT tools such as LCD projector, Multimedia, etc. while teaching.

4 - Above 90%
3 - 70 - 89%
2 - 50 - 69%
1 - 30 - 49%
0 - Below 29%

20. The overall quality of teaching-learning process in your institute is very good.*
4 - Strongly agree
3 - Agree
2 - Neutral
1 - Disagree
0 - Strongly disagree

21. Give three observation / suggestions to improve the overall teaching – learning experience in * your institution.

This content is neither created nor endorsed by Google.



KTSP Mandal's Hutatma Rajguru Mahavidyalaya Rajgurunagar IQAC Student Satisfaction Survey Academic

Satisfaction Survey Year 2022-23

Email *

hundarnilam1@gmail.com

Guidelines for Students As per NAAC guideline, our college is conducting a Student Satisfaction Survey regarding Teaching – Learning and Evaluation, which will help to upgrade the quality in higher education. A student will have to respond to all the questions given in the following format with her/his sincere effort and thought. Her/his identity will not be revealed.

Please confirm this is the first and only time you answer this survey. *	
• Yes	
Νο	

Name *
Hundare Nilam Prakash
Age *
21
Email *
nundarenilam1@gmail.com
Mobile No *

9075814178

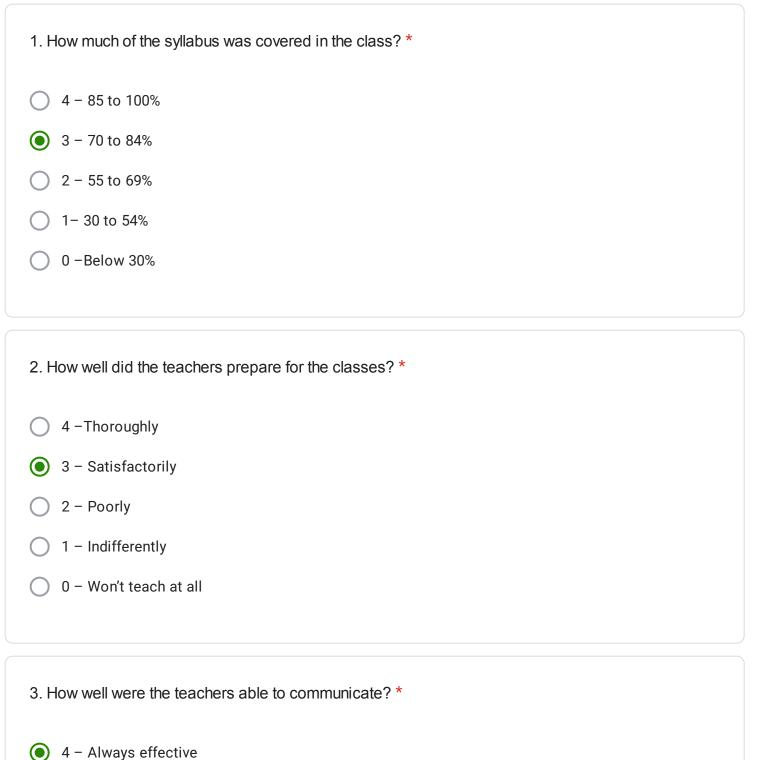
Gender *			
• Female			
O Male			
Transgender			

What degree program are you pursuing now? *
a) Bachelor's
🔘 b) Master's
O c) Other
What subject area are you currently pursuing? *
) a) Arts
 a) Arts b) Commerce
b) Commerce
 b) Commerce c) Science


Criterion II – Teaching–Learning and Evaluation Student Satisfaction Survey on Teaching Learning Process

Instructions to fill the questionnaire

- All questions should be compulsorily attempted.
- Each question has five responses, choose the most appropriate one.
- The response to the qualitative question no. 21 is student's opportunity to give suggestions or improvements; she/he can also mention weaknesses of the institute here. (Kindly restrict your response to teaching learning process only)



- 3 Sometimes effective
- 2 Just satisfactorily
- 1– Generally ineffective
-) 0– Very poor communication



*

7. The institute takes active interest in promoting internship, student exchange, field visit opportunities for students.

- 4 Regularly
- 🔵 3 Often
- 🔵 2 Sometimes
- 🔵 1 Rarely
- 🔵 0– Never

8. The teaching and mentoring process in your institution facilitates you in cognitive, social and * emotional growth.

- 🔵 4 Significantly
- 🔘 3 Very well
- 2 Moderately
- 1 Marginally
- 🔵 0- Not at all

9.	The institution	provides	multiple	opportunities	to	learn	and	grow.	*
----	-----------------	----------	----------	---------------	----	-------	-----	-------	---

- 🔵 4 Strongly agree
- 🔵 3 Agree
- 🔵 2 Neutral
- 🔵 1 Disagree
- 🔵 0– Strongly disagree

10. Teachers inform you about your expected competencies, course outcomes and programme outcomes.

*

- 4 Every time
- 🔘 3 Usually
- 2- Occasionally/Sometimes
- 1 Rarely
- O Never

11. Your mentor does a necessary follow-up with an assigned task to you. *

- 4 Every time
- 🔵 3 Usually
- 2 Occasionally/Sometimes
- 🔵 1 Rarely
- 🔵 0 I don't have a mentor

12. The teachers illustrate the concepts through examples and applications. *

- 4 Every time
- 🔿 3 Usually
- 2 Occasionally/Sometimes
- 1 Rarely
- 🔘 0 Never

13. The teachers identify your strengths and encourage you with providing right level of challenges. *

- 🔵 4 Fully
- 🔵 3 Reasonably
- 🔵 2 Partially
- 🔵 1 Slightly
- 🔵 0– Unable to

14. Teachers are able to identify your weaknesses and help you to overcome them. *

- 🔵 4 Every time
- 🔵 3 Usually
- 2 Occasionally/Sometimes
- 🔵 1 Rarely
- 🔵 0 Never

15. The institution makes effort to engage students in the monitoring, review and continuous quality * improvement of the teaching learning process.

- 🔵 4 Strongly agree
- 🔘 3 Agree
- 2 Neutral
- 🔵 1 Disagree
- 0 Strongly disagree

16. The institute/ teachers use student centric methods, such as experiential learning, participative * learning and problem solving methodologies for enhancing learning experiences.

- 🔵 4 To a great extent
- 3 Moderate
- 2 Some what
- 🔵 1 Very little
- 🔵 0 Not at all

17. Teachers encourage you to participate in extracurricular activities. *

- 🜔 4 Strongly agree
- 🔘 3 Agree

2 – Neutral

- 🔘 1 Disagree
- 0 Strongly disagree

*

18. Efforts are made by the institute/ teachers to inculcate soft skills, life skills and employability * skills to make you ready for the world of work.

🔵 4 – To a great extent

- 3 Moderate
- 2 Some what
- 🔵 1 Very little
- 🔵 0 Not at all

19. What percentage of teachers use ICT tools such as LCD projector, Multimedia, etc. while teaching.

4 - Above 90%
3 - 70 - 89%
2 - 50 - 69%
1 - 30 - 49%
0 - Below 29%

20. The overall quality of teaching-learning process in your institute is very good. *

- 🔵 3 Agree
- 🔵 2 Neutral
- 🔵 1 Disagree
- 🔵 0 Strongly disagree

21. Give three observation / suggestions to improve the overall teaching – learning experience in * your institution.

No suggestions

This content is neither created nor endorsed by Google.



KTSP Mandal's Hutatma Rajguru Mahavidyalaya Rajgurunagar IQAC Student Satisfaction Survey Academic

Satisfaction Survey Year 2022-23

Email *

sejalbomble511@gmail.com

Guidelines for Students As per NAAC guideline, our college is conducting a Student Satisfaction Survey regarding Teaching – Learning and Evaluation, which will help to upgrade the quality in higher education. A student will have to respond to all the questions given in the following format with her/his sincere effort and thought. Her/his identity will not be revealed.

Please confirm this is the first and only time you answer this survey. *
• Yes
O No

Name *	
Sejal Anil Bomble	
Age *	
20	

Email *
sejalbomble511@gmail.com
Mobile No *

9028904868

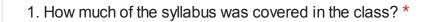
Gender *		
• Female		
O Male		
Transgender		

What degree program are you pursuing now? *
a) Bachelor's
🔘 b) Master's
O c) Other
What subject area are you currently pursuing? *
🔿 a) Arts
 a) Arts b) Commerce
b) Commerce
 b) Commerce c) Science

Criterion II – Teaching–Learning and Evaluation Student Satisfaction Survey on Teaching Learning Process

Instructions to fill the questionnaire

- All questions should be compulsorily attempted.
- Each question has five responses, choose the most appropriate one.
- The response to the qualitative question no. 21 is student's opportunity to give suggestions or improvements; she/he can also mention weaknesses of the institute here. (Kindly restrict your response to teaching learning process only)



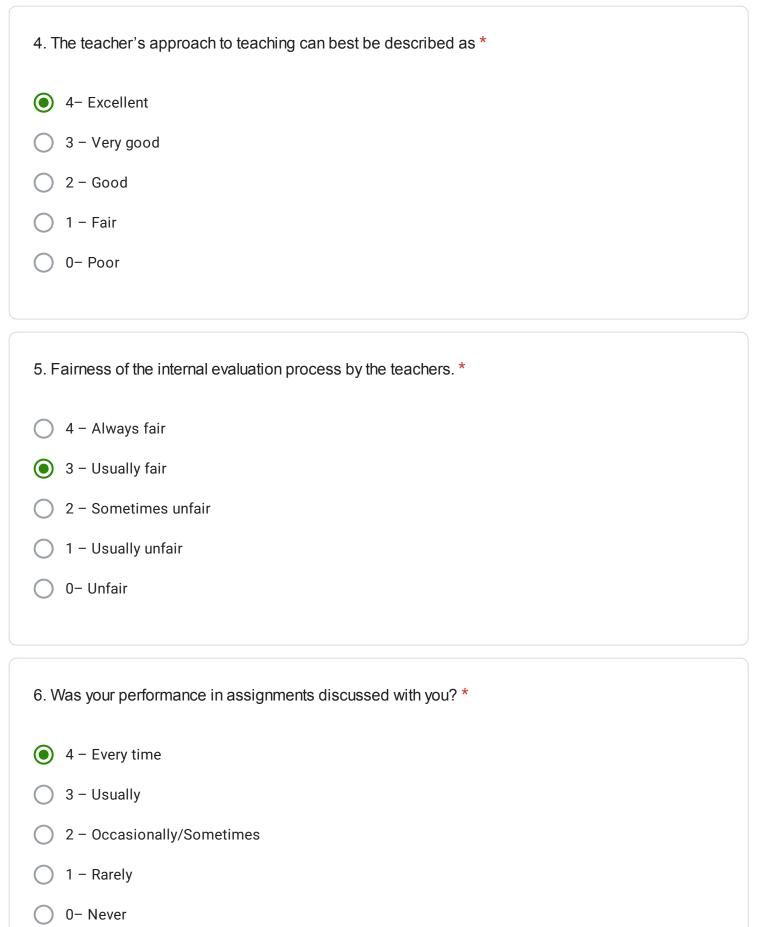
- 4 85 to 100%
- 🔵 3 70 to 84%
- 🔵 2 55 to 69%
- 1- 30 to 54%
- 🔵 0 –Below 30%

2. How well did the teachers prepare for the classes? *

- 4 Thoroughly
- 🔘 3 Satisfactorily
- 2 Poorly
- 1 Indifferently
- 🔵 0 Won't teach at all

3. How well were the teachers able to communicate? *

- 4 Always effective
- 3 Sometimes effective
- 2 Just satisfactorily
- 1– Generally ineffective
-) 0– Very poor communication



*

7. The institute takes active interest in promoting internship, student exchange, field visit opportunities for students.

-) 4 Regularly
- 🔵 3 Often
- 2 Sometimes
- 🔵 1 Rarely
-) 0- Never

8. The teaching and mentoring process in your institution facilitates you in cognitive, social and * emotional growth.

- 4 Significantly
- 🔵 3 Very well
- 2 Moderately
- 1 Marginally
- 🔵 0- Not at all

9.	The	institution	provides	multiple	opportunities	to	learn ar	nd	grow.	*
----	-----	-------------	----------	----------	---------------	----	----------	----	-------	---

- 4 Strongly agree
- 🔵 3 Agree
- 🔵 2 Neutral
- 🔵 1 Disagree
- 🔵 0– Strongly disagree

10. Teachers inform you about your expected competencies, course outcomes and programme outcomes.

*

- 🔵 4 Every time
- 🔵 3 Usually
- 2- Occasionally/Sometimes
- 1 Rarely
- 0 Never

11. Your mentor does a necessary follow-up with an assigned task to you. *

- 4 Every time
- 🔵 3 Usually
- 2 Occasionally/Sometimes
- 1 Rarely
- 🔵 0 I don't have a mentor

12. The teachers illustrate the concepts through examples and applications. *

- 🔵 4 Every time
- 🔘 3 Usually
- 2 Occasionally/Sometimes
- 1– Rarely
- 🔵 0 Never

13. The teachers identify your strengths and encourage you with providing right level of challenges. *

- 4 Fully
- 🔵 3 Reasonably
- 🧿 2 Partially
- 🔵 1 Slightly
- 🔵 0– Unable to

14. Teachers are able to identify your weaknesses and help you to overcome them. *

- 4 Every time
- 🔵 3 Usually
- 2 Occasionally/Sometimes
- 🔵 1 Rarely
- 🔵 0 Never

15. The institution makes effort to engage students in the monitoring, review and continuous quality * improvement of the teaching learning process.

- 🔵 4 Strongly agree
- 🔘 3 Agree
- 2 Neutral
- 🔘 1 Disagree
- 0 Strongly disagree

16. The institute/ teachers use student centric methods, such as experiential learning, participative * learning and problem solving methodologies for enhancing learning experiences.

- 4 To a great extent
- 3 Moderate
- 2 Some what
- 🔵 1 Very little
- 🔵 0 Not at all

17. Teachers encourage you to participate in extracurricular activities. *

- 4 Strongly agree
- 🔘 3 Agree

2 – Neutral

- 🔵 1 Disagree
- 🔘 0 Strongly disagree

*

18. Efforts are made by the institute/ teachers to inculcate soft skills, life skills and employability * skills to make you ready for the world of work.

🔵 4 – To a great extent

- 3 Moderate
- 2 Some what
- 🔵 1 Very little
- 🔵 0 Not at all

19. What percentage of teachers use ICT tools such as LCD projector, Multimedia, etc. while teaching.

4 - Above 90%
3 - 70 - 89%
2 - 50 - 69%
1 - 30 - 49%
0 - Below 29%

20. The overall quality of teaching-learning process in your institute is very good. *

- 4 Strongly agree
- 🔵 3 Agree
- 2 Neutral
- 🔵 1 Disagree
- 🔵 0 Strongly disagree

21. Give three observation / suggestions to improve the overall teaching – learning experience in * your institution.

Very good

This content is neither created nor endorsed by Google.



KTSP Mandal's Hutatma Rajguru Mahavidyalaya Rajgurunagar IQAC Student Satisfaction Survey Academic

Satisfaction Survey Year 2022-23

Email *

vitkarpayal32@gmail.com

Guidelines for Students As per NAAC guideline, our college is conducting a Student Satisfaction Survey regarding Teaching – Learning and Evaluation, which will help to upgrade the quality in higher education. A student will have to respond to all the questions given in the following format with her/his sincere effort and thought. Her/his identity will not be revealed.

Please confirm this is the first and only time you answer this survey. *	
• Yes	
Νο	
No	

Name *		
Vitkar payal dattatray		
Age *		
19	 	
Email *		
Vitkarpayal32@gamil.com	 	
Mobile No *		

8888298362

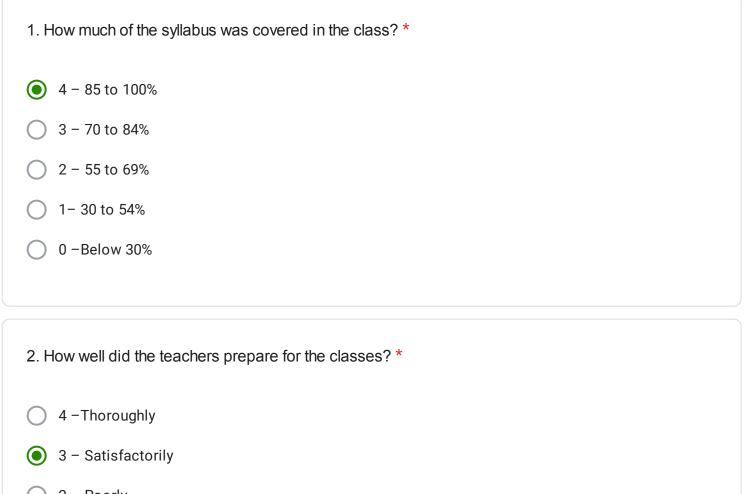
Gender *		
• Female		
O Male		
Transgender		

What degree program are you pursuing now? *
a) Bachelor's
🔘 b) Master's
O c) Other
What subject area are you currently pursuing? *
🔿 a) Arts
 a) Arts b) Commerce
b) Commerce
 b) Commerce c) Science

Criterion II – Teaching–Learning and Evaluation Student Satisfaction Survey on Teaching Learning Process

Instructions to fill the questionnaire

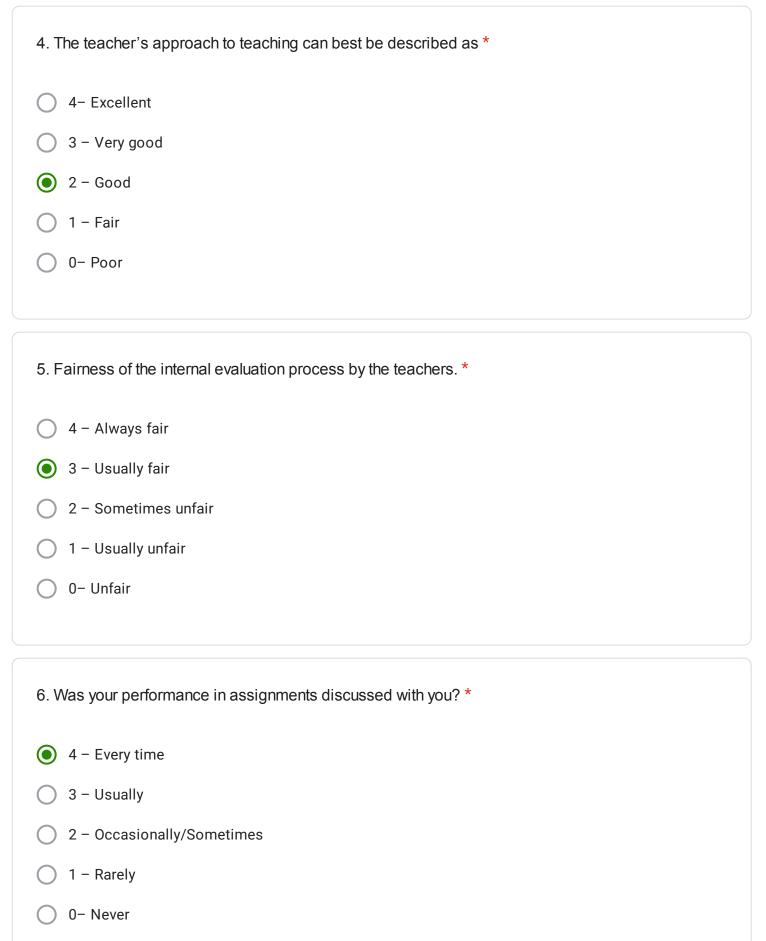
- All questions should be compulsorily attempted.
- Each question has five responses, choose the most appropriate one.
- The response to the qualitative question no. 21 is student's opportunity to give suggestions or improvements; she/he can also mention weaknesses of the institute here. (Kindly restrict your response to teaching learning process only)



- 2 Poorly
- 1 Indifferently
- 🔵 0 Won't teach at all

3. How well were the teachers able to communicate? *

- 4 Always effective
- 3 Sometimes effective
- 2 Just satisfactorily
-) 1− Generally ineffective
- 0 Very poor communication



*

7. The institute takes active interest in promoting internship, student exchange, field visit opportunities for students.

-) 4 Regularly
- 🔵 3 Often
- 🔵 2 Sometimes
- 🔵 1 Rarely
-) 0- Never

8. The teaching and mentoring process in your institution facilitates you in cognitive, social and * emotional growth.

- 🔵 4 Significantly
- 🔘 3 Very well
- 2 Moderately
- 1 Marginally
- 🔵 0- Not at all

9.	The institution	provides	multiple	opportunities	to	learn	and	grow.	*
----	-----------------	----------	----------	---------------	----	-------	-----	-------	---

- 🔵 4 Strongly agree
- 🔵 3 Agree
- 🔵 2 Neutral
- 🔵 1 Disagree
- 🔵 0– Strongly disagree

10. Teachers inform you about your expected competencies, course outcomes and programme outcomes.

*

- 4 Every time
- 🔵 3 Usually
- 2- Occasionally/Sometimes
- 1 Rarely
- 🔘 0- Never

11. Your mentor does a necessary follow-up with an assigned task to you. *

- 4 Every time
- 🔵 3 Usually
- 2 Occasionally/Sometimes
- 🔵 1 Rarely
- 🔵 0 I don't have a mentor

12. The teachers illustrate the concepts through examples and applications. *

- 4 Every time
- 3 Usually
- 2 Occasionally/Sometimes
- 1 Rarely
- 🔘 0 Never

13. The teachers identify your strengths and encourage you with providing right level of challenges. *

- 4 Fully
- 🔵 3 Reasonably
- 🧿 2 Partially
- 🔵 1 Slightly
- 🔵 0– Unable to

14. Teachers are able to identify your weaknesses and help you to overcome them. *

- 🔵 4 Every time
- 🔵 3 Usually
- 2 Occasionally/Sometimes
- 🔵 1 Rarely
- 🔵 0 Never

15. The institution makes effort to engage students in the monitoring, review and continuous quality * improvement of the teaching learning process.

- 🔵 4 Strongly agree
- 🔵 3 Agree
- 🔵 2 Neutral
- 1 Disagree
- 0 Strongly disagree

16. The institute/ teachers use student centric methods, such as experiential learning, participative * learning and problem solving methodologies for enhancing learning experiences.

- 4 To a great extent
- 3 Moderate
- 2 Some what
- 🔵 1 Very little
- 🔵 0 Not at all

17. Teachers encourage you to participate in extracurricular activities. *

- 🔵 4 Strongly agree
- 🔘 3 Agree

2 – Neutral

- 🔘 1 Disagree
- 0 Strongly disagree

18. Efforts are made by the institute/ teachers to inculcate soft skills, life skills and employability * skills to make you ready for the world of work.

- 🔵 4 To a great extent
- 🔵 3 Moderate
- 🔵 2 Some what
- 🔵 1 Very little
- 🔵 0 Not at all

19. What percentage of teachers use ICT tools such as LCD projector, Multimedia, etc. while teaching.

*

- 🔵 4 Above 90%
- 3 70 89%
- 2 50 69%
- 0 1 30 49%
- 🔵 0 Below 29%

20. The overall quality of teaching-learning process in your institute is very good. *

- 🔵 3 Agree
- 🔵 2 Neutral
- 🔵 1 Disagree
-) 0 Strongly disagree

21. Give three observation / suggestions to improve the overall teaching – learning experience in * your institution.

Very Good

This content is neither created nor endorsed by Google.



KTSP Mandal's Hutatma Rajguru Mahavidyalaya Rajgurunagar IQAC Student Satisfaction Survey Academic

Satisfaction Survey Year 2022-23

Email *

pawarvikas15087@gmail.com

Guidelines for Students As per NAAC guideline, our college is conducting a Student Satisfaction Survey regarding Teaching – Learning and Evaluation, which will help to upgrade the quality in higher education. A student will have to respond to all the questions given in the following format with her/his sincere effort and thought. Her/his identity will not be revealed.

Please confirm this is the first and only time you answer this survey. *
• Yes
O No

Name *	
Vikas Pawar Vikas	
Age *	
20	

Email *

pawarvikas15087@gmail.com

Mobile No *

7219637553

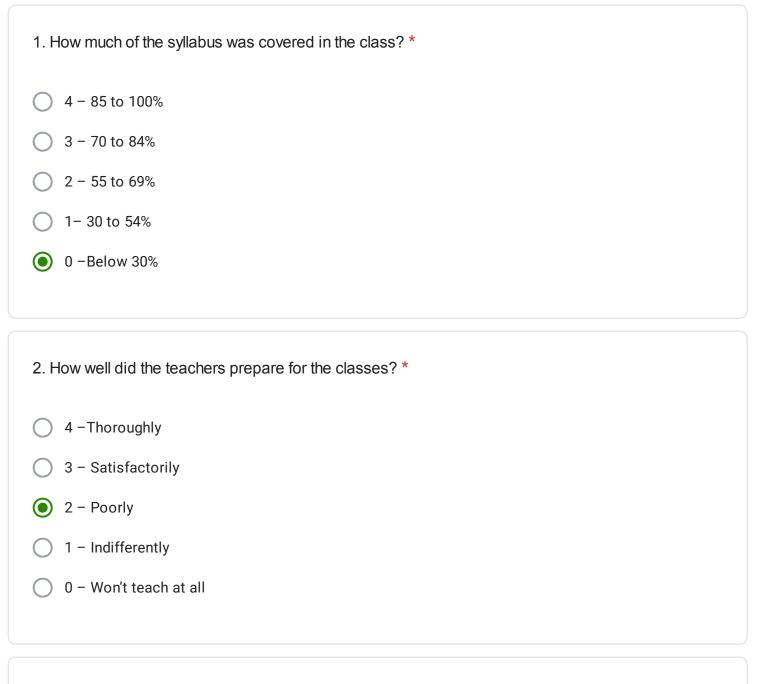
Gender *		
Female		
Male		
Transgender		

What degree program are you pursuing now? *
a) Bachelor's
🔘 b) Master's
O c) Other
What subject area are you currently pursuing? *
) a) Arts
 a) Arts b) Commerce
b) Commerce
 b) Commerce c) Science

Criterion II – Teaching–Learning and Evaluation Student Satisfaction Survey on Teaching Learning Process

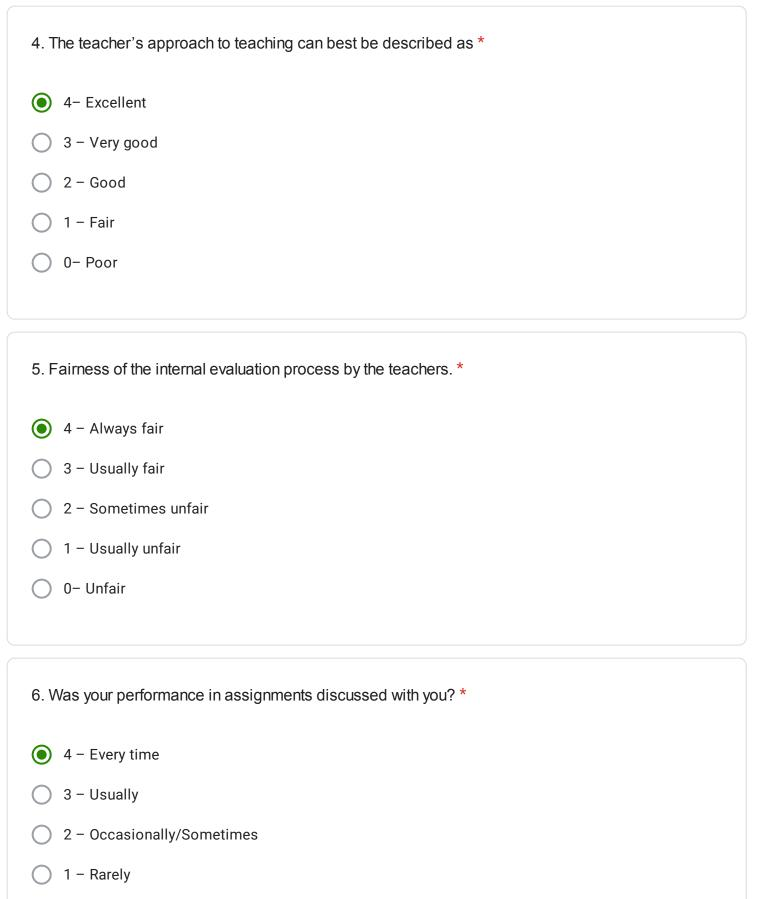
Instructions to fill the questionnaire

- All questions should be compulsorily attempted.
- Each question has five responses, choose the most appropriate one.
- The response to the qualitative question no. 21 is student's opportunity to give suggestions or improvements; she/he can also mention weaknesses of the institute here. (Kindly restrict your response to teaching learning process only)



3. How well were the teachers able to communicate? *

- 4 Always effective
- 3 Sometimes effective
- 2 Just satisfactorily
-) 1− Generally ineffective
-) 0– Very poor communication



0 – Never

*

7. The institute takes active interest in promoting internship, student exchange, field visit opportunities for students.

- 4 Regularly
- 🔵 3 Often
- 🔵 2 Sometimes
- 🔵 1 Rarely
-) 0- Never

8. The teaching and mentoring process in your institution facilitates you in cognitive, social and * emotional growth.

- 4 Significantly
 3 Very well
 2 Moderately
 1 Marginally
- 🔿 0- Not at all

*

31/	/24, 9:16 AM	KTSP Mandal's Hutatma Rajguru Mahavidyalaya Rajgurunagar IQAC Student Satisfaction Survey Academic Year 202
	9. The institution p	provides multiple opportunities to learn and grow. *
	🔵 4 – Strongly a	igree
	🔘 3 – Agree	
	🔵 2 – Neutral	
	● 1 - Disagree	
	O – Strongly di	sagree
	10. Teachers infor outcomes.	m you about your expected competencies, course outcomes and programme
	🔵 4 – Every time	5
	🔵 3 – Usually	
	2- Occasiona	Illy/Sometimes

) 1 – Rarely

0- Never

11. Your mentor does a necessary follow-up with an assigned task to you. *

- 4 Every time
- 🔵 3 Usually
- 2 Occasionally/Sometimes
- 🔵 1 Rarely
- 🔘 0 I don't have a mentor

12. The teachers illustrate the concepts through examples and applications. *

- 🔵 4 Every time
- 🔵 3 Usually
- 2 Occasionally/Sometimes
- 🔵 1– Rarely
- 🔵 0 Never

13. The teachers identify your strengths and encourage you with providing right level of challenges. *

- 4 Fully
- 🔵 3 Reasonably
- 🔵 2 Partially
- 🔵 1 Slightly
- 🔵 0– Unable to

14. Teachers are able to identify your weaknesses and help you to overcome them. *

- 4 Every time
- 🔵 3 Usually
- 2 Occasionally/Sometimes
- 🔵 1 Rarely
- 🔵 0 Never

15. The institution makes effort to engage students in the monitoring, review and continuous quality * improvement of the teaching learning process.

- 4 Strongly agree
- 🔘 3 Agree
- 2 Neutral
- 🔘 1 Disagree
- 0 Strongly disagree

16. The institute/ teachers use student centric methods, such as experiential learning, participative * learning and problem solving methodologies for enhancing learning experiences.

- 4 To a great extent
- 3 Moderate
- 2 Some what
- 🔵 1 Very little
- 🔵 0 Not at all

17. Teachers encourage you to participate in extracurricular activities. *

- 🔵 4 Strongly agree
- 🔘 3 Agree

2 – Neutral

- 🔘 1 Disagree
- 0 Strongly disagree

18. Efforts are made by the institute/ teachers to inculcate soft skills, life skills and employability * skills to make you ready for the world of work.

🔵 4 – To a great extent

- 3 Moderate
- 2 Some what
- 🔵 1 Very little
- 🔵 0 Not at all

19. What percentage of teachers use ICT tools such as LCD projector, Multimedia, etc. while teaching.

*

4 - Above 90%
3 - 70 - 89%
2 - 50 - 69%
1 - 30 - 49%
0 - Below 29%

20. The overall quality of teaching-learning process in your institute is very good. *

- 4 Strongly agree
- 🔵 3 Agree
- 2 Neutral
- 🔵 1 Disagree
- 🔵 0 Strongly disagree

21. Give three observation / suggestions to improve the overall teaching – learning experience in * your institution.

Very Good

This content is neither created nor endorsed by Google.



KTSP Mandal's Hutatma Rajguru Mahavidyalaya Rajgurunagar IQAC Student Satisfaction Survey Academic

Satisfaction Survey Year 2022-23

Email *

sanikawadekar8@gmail.com

Guidelines for Students As per NAAC guideline, our college is conducting a Student Satisfaction Survey regarding Teaching – Learning and Evaluation, which will help to upgrade the quality in higher education. A student will have to respond to all the questions given in the following format with her/his sincere effort and thought. Her/his identity will not be revealed.

Please confirm this is the first and only time you answer this survey. *	
• Yes	
O No	

Female

Male

Transgender

 \bigcirc

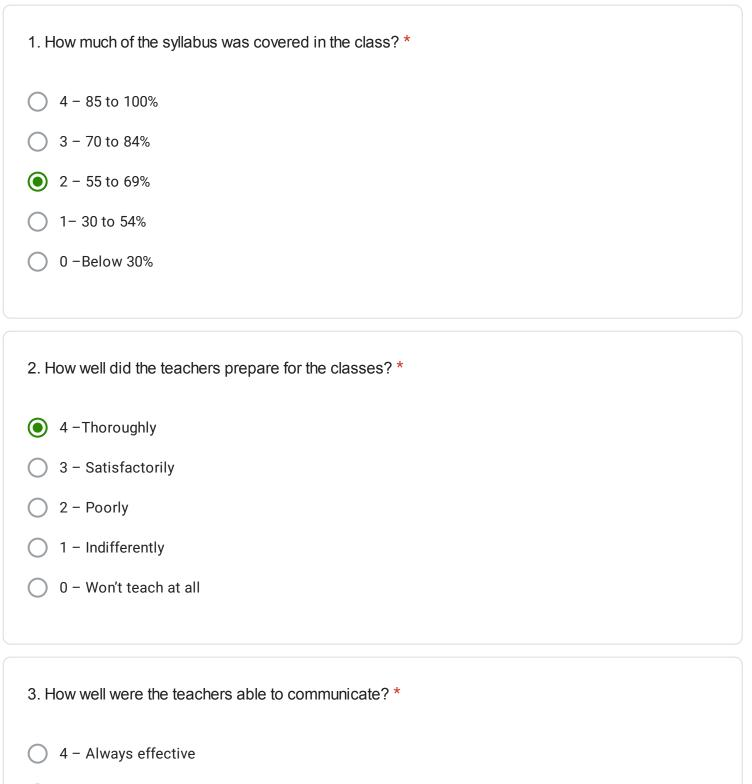
Name *
Sanika Dnyaneshwar Wadekar
Age *
19
Email *
sanikawadekar8@gmail.com
Mobile No *
7038476975
Gender *

What degree program are you pursuing now? *
a) Bachelor's
) Master's
O c) Other
What subject area are you currently pursuing? *
) a) Arts
) Commerce
 b) Commerce c) Science
O c) Science

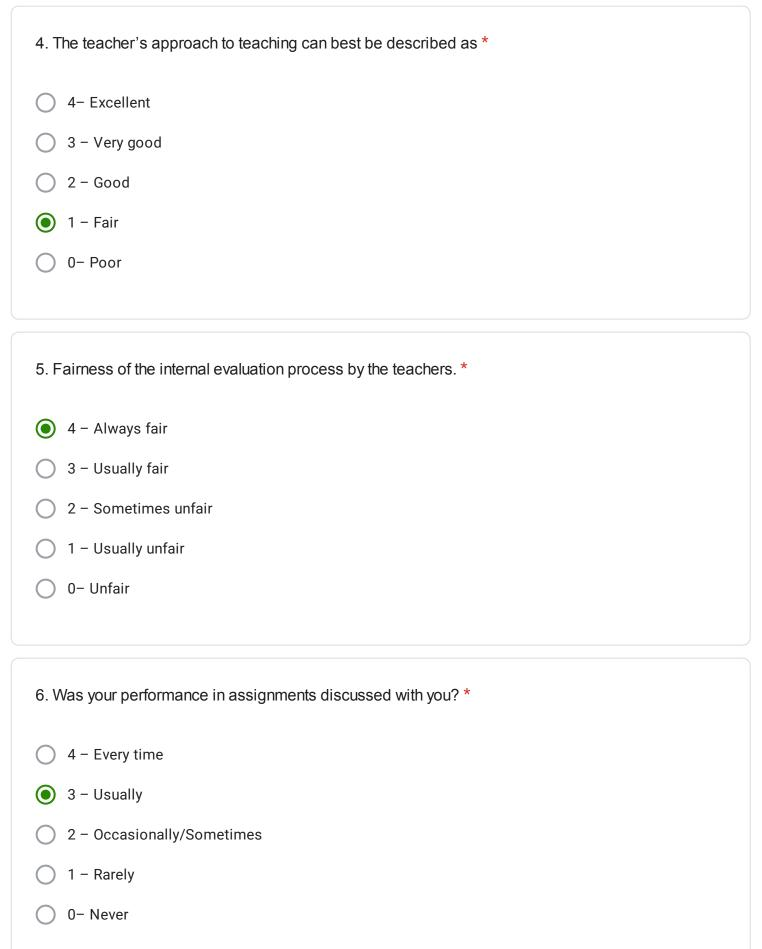
Criterion II – Teaching–Learning and Evaluation Student Satisfaction Survey on Teaching Learning Process

Instructions to fill the questionnaire

- All questions should be compulsorily attempted.
- Each question has five responses, choose the most appropriate one.
- The response to the qualitative question no. 21 is student's opportunity to give suggestions or improvements; she/he can also mention weaknesses of the institute here. (Kindly restrict your response to teaching learning process only)



- 3 Sometimes effective
- 2 Just satisfactorily
- 1– Generally ineffective
-) 0– Very poor communication



*

7. The institute takes active interest in promoting internship, student exchange, field visit opportunities for students.

-) 4 Regularly
- 🔵 3 Often
- 🔵 2 Sometimes
- 🔵 1 Rarely
-) 0- Never

8. The teaching and mentoring process in your institution facilitates you in cognitive, social and * emotional growth.

- 🔵 4 Significantly
- 🔘 3 Very well
- 2 Moderately
- 1 Marginally
- 🔵 0- Not at all

9.	The institution	provides	multiple	opportunities	to	learn and	grow.	*
----	-----------------	----------	----------	---------------	----	-----------	-------	---

- 🔵 4 Strongly agree
- 🔵 3 Agree
- 🔵 2 Neutral
- 🔵 1 Disagree
- 🔵 0– Strongly disagree

10. Teachers inform you about your expected competencies, course outcomes and programme outcomes.

*

- 4 Every time
- 🔵 3 Usually
- 2- Occasionally/Sometimes
- 1 Rarely
- 🔘 0– Never

11. Your mentor does a necessary follow-up with an assigned task to you. *

- 4 Every time
- 🔵 3 Usually
- 2 Occasionally/Sometimes
- 🔵 1 Rarely
- 🔵 0 I don't have a mentor

12. The teachers illustrate the concepts through examples and applications. *

- 🔵 4 Every time
- 🔵 3 Usually
- 2 Occasionally/Sometimes
- 1– Rarely
- 🔵 0 Never

13. The teachers identify your strengths and encourage you with providing right level of challenges. *

- 4 Fully
- 🔵 3 Reasonably
- 🔵 2 Partially
- 🔵 1 Slightly
- 0- Unable to

14. Teachers are able to identify your weaknesses and help you to overcome them. *

- 4 Every time
- 🔵 3 Usually
- 2 Occasionally/Sometimes
- 🔵 1 Rarely
- 🔵 0 Never

15. The institution makes effort to engage students in the monitoring, review and continuous quality * improvement of the teaching learning process.

- 🔵 4 Strongly agree
- 🔵 3 Agree
- 2 Neutral
- 1 Disagree
- 0 Strongly disagree

16. The institute/ teachers use student centric methods, such as experiential learning, participative * learning and problem solving methodologies for enhancing learning experiences.

- 🔵 4 To a great extent
- 3 Moderate
- 2 Some what
- 🔵 1 Very little
- 🔵 0 Not at all

17. Teachers encourage you to participate in extracurricular activities.*

- 🔵 4 Strongly agree
- 🔘 3 Agree

2 – Neutral

- 🔵 1 Disagree
- 0 Strongly disagree

18. Efforts are made by the institute/ teachers to inculcate soft skills, life skills and employability * skills to make you ready for the world of work.

- 🔵 4 To a great extent
- 🔵 3 Moderate
- 2 Some what
- 🔵 1 Very little
- 🔵 0 Not at all

19. What percentage of teachers use ICT tools such as LCD projector, Multimedia, etc. while teaching.

*

- 🔵 4 Above 90%
- 3 70 89%
- 2 50 69%
- 0 1 30 49%
- 🔵 0 Below 29%

20. The overall quality of teaching-learning process in your institute is very good. *

- 4 Strongly agree
- 🔵 3 Agree
- 2 Neutral
- 🔵 1 Disagree
- 🔵 0 Strongly disagree

21. Give three observation / suggestions to improve the overall teaching – learning experience in * your institution.

Very good

This content is neither created nor endorsed by Google.



KTSP Mandal's Hutatma Rajguru Mahavidyalaya Rajgurunagar IQAC Student Satisfaction Survey Academic

Satisfaction Survey Year 2022-23

Email *

spathan55302@gmail.com

Guidelines for Students As per NAAC guideline, our college is conducting a Student Satisfaction Survey regarding Teaching – Learning and Evaluation, which will help to upgrade the quality in higher education. A student will have to respond to all the questions given in the following format with her/his sincere effort and thought. Her/his identity will not be revealed.

Please confirm this is the first and only time you answer this survey. *	
• Yes	
Νο	
No	

Name *	
Sahil Sultan Pathan	
Age *	
19	

Email *	
spathan55302@gmail.com	

Mobile No *

9404799782

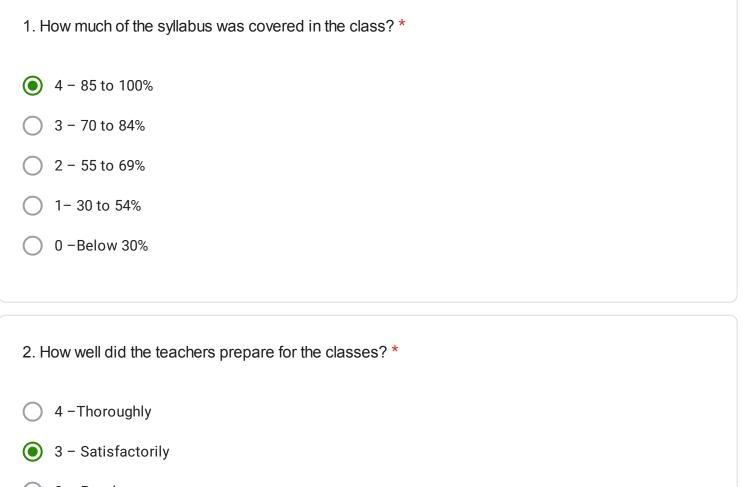
Gender *		
Female		
Male		
Transgender		

What degree program are you pursuing now? *
a) Bachelor's
) Master's
O c) Other
What subject area are you currently pursuing? *
) a) Arts
) Commerce
 b) Commerce c) Science
O c) Science

Criterion II – Teaching–Learning and Evaluation Student Satisfaction Survey on Teaching Learning Process

Instructions to fill the questionnaire

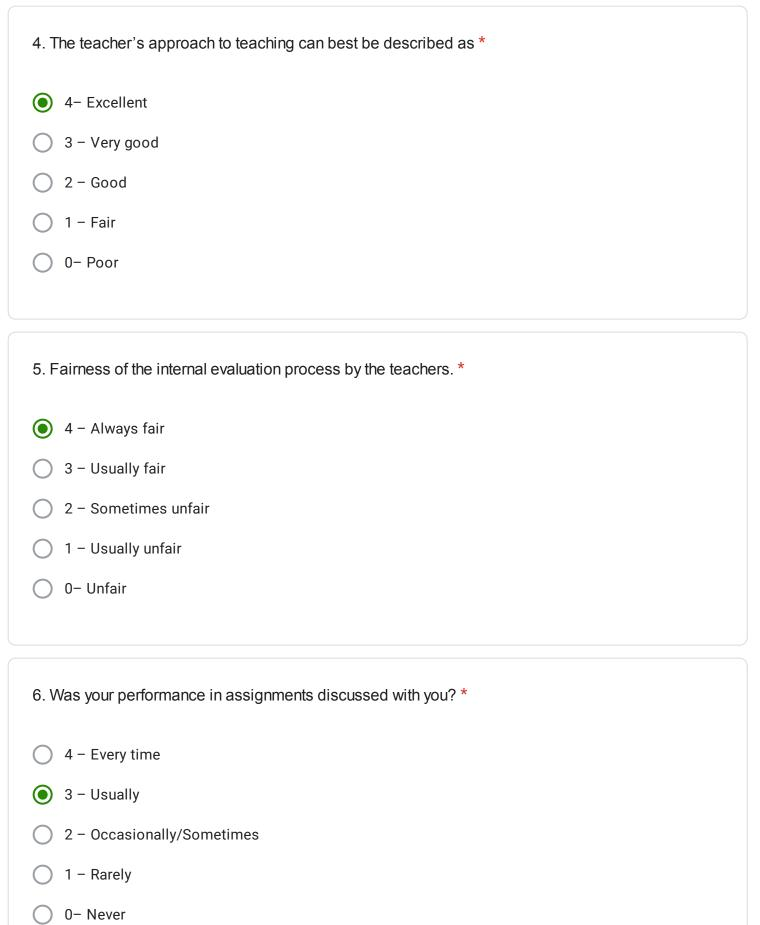
- All questions should be compulsorily attempted.
- Each question has five responses, choose the most appropriate one.
- The response to the qualitative question no. 21 is student's opportunity to give suggestions or improvements; she/he can also mention weaknesses of the institute here. (Kindly restrict your response to teaching learning process only)



- 2 Poorly
- 1 Indifferently
- 🔵 0 Won't teach at all

3. How well were the teachers able to communicate? *

- 4 Always effective
- 3 Sometimes effective
- 2 Just satisfactorily
-) 1− Generally ineffective
- 0 Very poor communication



*

7. The institute takes active interest in promoting internship, student exchange, field visit opportunities for students.

- 🔵 4 Regularly
- 🔵 3 Often
- 🔵 2 Sometimes
- 🜔 1 Rarely
-) 0- Never

8. The teaching and mentoring process in your institution facilitates you in cognitive, social and * emotional growth.

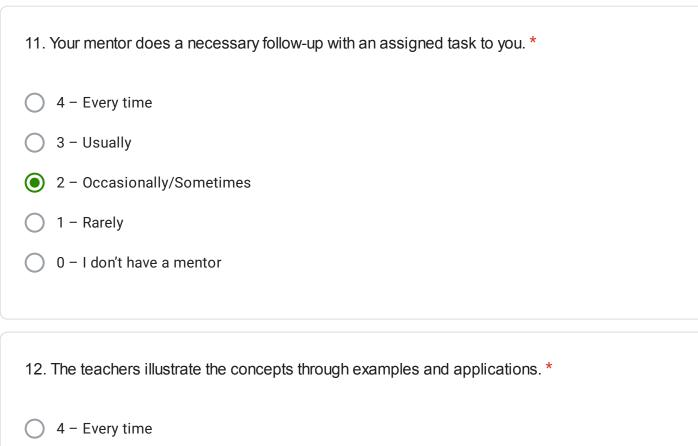
4 - Significantly
 3 - Very well
 2 - Moderately
 1 - Marginally
 0- Not at all

- 9. The institution provides multiple opportunities to learn and grow. *
 - 🔵 4 Strongly agree
- 🔵 3 Agree
- 🔵 2 Neutral
- 🔵 1 Disagree
- 0- Strongly disagree

10. Teachers inform you about your expected competencies, course outcomes and programme outcomes.

*

- 🔵 4 Every time
- 🔘 3 Usually
- 2- Occasionally/Sometimes
- 1 Rarely
- O Never



- 🔵 3 Usually
- 2 Occasionally/Sometimes
- 🔘 1– Rarely
- 🔵 0 Never

13. The teachers identify your strengths and encourage you with providing right level of challenges. *

- 🔵 4 Fully
- 🔵 3 Reasonably
- 🔵 2 Partially
- 🔵 1 Slightly
- 🔵 0– Unable to

14. Teachers are able to identify your weaknesses and help you to overcome them. *

- 🔵 4 Every time
- 🔵 3 Usually
- 2 Occasionally/Sometimes
- 🔵 1 Rarely
- 🔵 0 Never

15. The institution makes effort to engage students in the monitoring, review and continuous quality * improvement of the teaching learning process.

- 4 Strongly agree
- 🔘 3 Agree
- 2 Neutral
- 🔘 1 Disagree
- 0 Strongly disagree

16. The institute/ teachers use student centric methods, such as experiential learning, participative * learning and problem solving methodologies for enhancing learning experiences.

- 🔵 4 To a great extent
- 3 Moderate
- 2 Some what
- 🔵 1 Very little
- 🔵 0 Not at all

17. Teachers encourage you to participate in extracurricular activities.*

- 🔵 4 Strongly agree
- 🔘 3 Agree

2 – Neutral

- 🔘 1 Disagree
- 0 Strongly disagree

18. Efforts are made by the institute/ teachers to inculcate soft skills, life skills and employability * skills to make you ready for the world of work.

• 4 – To a great extent

- 3 Moderate
- 2 Some what
- 🔵 1 Very little
- 🔵 0 Not at all

19. What percentage of teachers use ICT tools such as LCD projector, Multimedia, etc. while teaching.

*

- 🔵 4 Above 90%
- 3 70 89%
- 2 50 69%
- 0 1 30 49%
- 🔵 0 Below 29%

20. The overall quality of teaching-learning process in your institute is very good. *

- 4 Strongly agree
- 🔵 3 Agree
- 2 Neutral
- 🔵 1 Disagree
- 🔵 0 Strongly disagree

21. Give three observation / suggestions to improve the overall teaching – learning experience in * your institution.

Very go

This content is neither created nor endorsed by Google.



KTSP Mandal's Hutatma Rajguru Mahavidyalaya Rajgurunagar IQAC Student Satisfaction Survey Academic

Satisfaction Survey Year 2022-23

Email *

sc9776687@gmail.com

Guidelines for Students As per NAAC guideline, our college is conducting a Student Satisfaction Survey regarding Teaching – Learning and Evaluation, which will help to upgrade the quality in higher education. A student will have to respond to all the questions given in the following format with her/his sincere effort and thought. Her/his identity will not be revealed.

Please confirm this is the first and only time you answer this survey. *	
• Yes	
Νο	
No	

Name *	
Sudha Rajendra Chauhan	
Age *	
20	
Email *	
sc9776687@gmail.com	
Mobile No *	
9766353652	

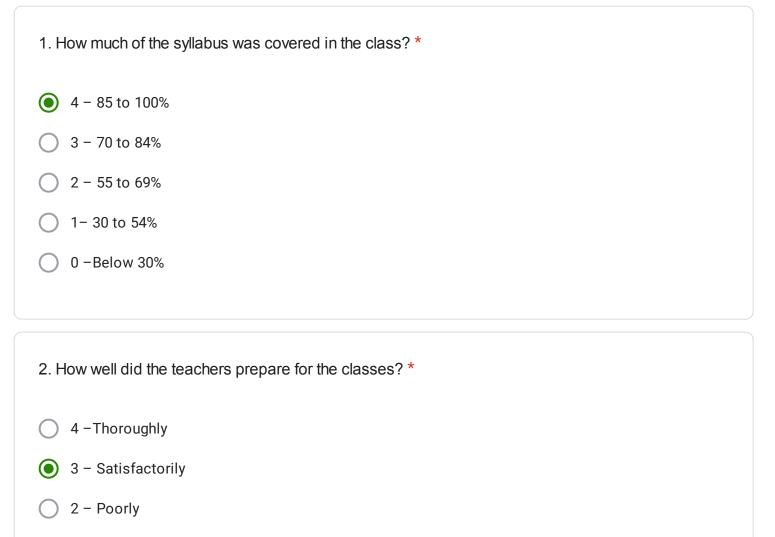
Gender *			
• Female			
O Male			
O Transgender			

What degree program are you pursuing now? *
a) Bachelor's
🔘 b) Master's
O c) Other
What subject area are you currently pursuing? *
) a) Arts
 a) Arts b) Commerce
b) Commerce
 b) Commerce c) Science

Criterion II – Teaching–Learning and Evaluation Student Satisfaction Survey on Teaching Learning Process

Instructions to fill the questionnaire

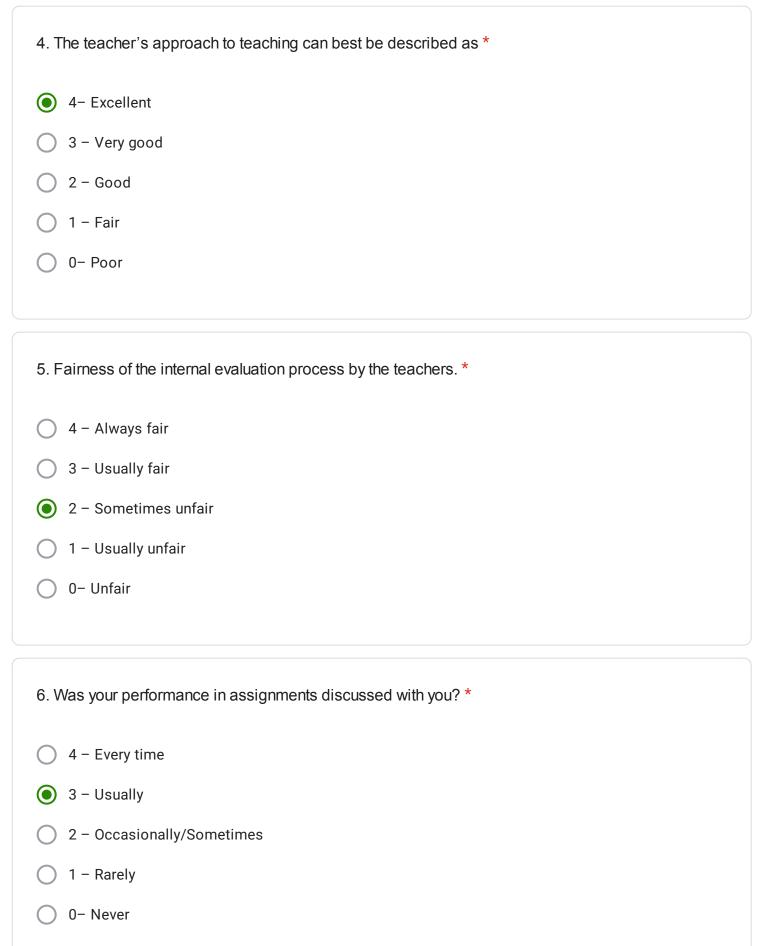
- All questions should be compulsorily attempted.
- Each question has five responses, choose the most appropriate one.
- The response to the qualitative question no. 21 is student's opportunity to give suggestions or improvements; she/he can also mention weaknesses of the institute here. (Kindly restrict your response to teaching learning process only)



- 1 Indifferently
- 🔵 0 Won't teach at all

3. How well were the teachers able to communicate? *

- 4 Always effective
- 3 Sometimes effective
- 2 Just satisfactorily
- 1– Generally ineffective
-) 0– Very poor communication



*

7. The institute takes active interest in promoting internship, student exchange, field visit opportunities for students.

- 4 Regularly
- 🔵 3 Often
- 🔵 2 Sometimes
- 🔵 1 Rarely
-) 0- Never

8. The teaching and mentoring process in your institution facilitates you in cognitive, social and * emotional growth.

- 4 Significantly
 3 Very well
 2 Moderately
 1 Marginally
- 🔘 0- Not at all

9. The institution provides multiple opportunities to learn and grow. *
4 – Strongly agree
🔘 3 – Agree
O 2 – Neutral
1 – Disagree
○ 0- Strongly disagree
10. Teachers inform you about your expected competencies, course outcomes and programme outcomes.
outcomes.

🔵 1 – Rarely

O 0- Never

11. Your mentor does a necessary follow-up with an assigned task to you. *

- 4 Every time
- 🔵 3 Usually
- 2 Occasionally/Sometimes
- 🔵 1 Rarely
- 🔘 0 I don't have a mentor

12. The teachers illustrate the concepts through examples and applications. *

- 🔵 4 Every time
- 🔵 3 Usually
- 2 Occasionally/Sometimes
- 🔘 1– Rarely
- 🔵 0 Never

13. The teachers identify your strengths and encourage you with providing right level of challenges. *

- 4 Fully
- 🔵 3 Reasonably
- 🧿 2 Partially
- 🔵 1 Slightly
- 🔵 0– Unable to

14. Teachers are able to identify your weaknesses and help you to overcome them. *

- 🔵 4 Every time
- 🔵 3 Usually
- 2 Occasionally/Sometimes
- 🔵 1 Rarely
- 🔵 0 Never

15. The institution makes effort to engage students in the monitoring, review and continuous quality * improvement of the teaching learning process.

- 🔵 4 Strongly agree
- 🔵 3 Agree
- 🔘 2 Neutral
- 1 Disagree
- 0 Strongly disagree

16. The institute/ teachers use student centric methods, such as experiential learning, participative * learning and problem solving methodologies for enhancing learning experiences.

- 4 To a great extent
- 3 Moderate
- 2 Some what
- 🔵 1 Very little
- 🔵 0 Not at all

17. Teachers encourage you to participate in extracurricular activities. *

- 🔵 4 Strongly agree
- 🔘 3 Agree

2 – Neutral

- 🔘 1 Disagree
- 0 Strongly disagree

18. Efforts are made by the institute/ teachers to inculcate soft skills, life skills and employability * skills to make you ready for the world of work.

• 4 – To a great extent

- 3 Moderate
- 2 Some what
- 🔵 1 Very little
- 🔵 0 Not at all

19. What percentage of teachers use ICT tools such as LCD projector, Multimedia, etc. while teaching.

*

- 🔵 4 Above 90%
- 3 70 89%
- 2 50 69%
- 🔵 1 30 49%
- 🔵 0 Below 29%

20. The overall quality of teaching-learning process in your institute is very good. *

- 🔵 3 Agree
- 🔵 2 Neutral
- 🔵 1 Disagree
- 🔵 0 Strongly disagree

21. Give three observation / suggestions to improve the overall teaching – learning experience in * your institution.

Very Good

This content is neither created nor endorsed by Google.



KTSP Mandal's Hutatma Rajguru Mahavidyalaya Rajgurunagar IQAC Student Satisfaction Survey Academic

Satisfaction Survey Year 2022-23

Email *

pailwan8908@gmail.com

Guidelines for Students As per NAAC guideline, our college is conducting a Student Satisfaction Survey regarding Teaching – Learning and Evaluation, which will help to upgrade the quality in higher education. A student will have to respond to all the questions given in the following format with her/his sincere effort and thought. Her/his identity will not be revealed.

Yes
O No

Name *	
Sahil Rakshe	
Age *	

21

Email *

pailwan8908@gmail.com

Mobile No *

9322506736

Gender *		
O Female		
Male		
O Transgender		

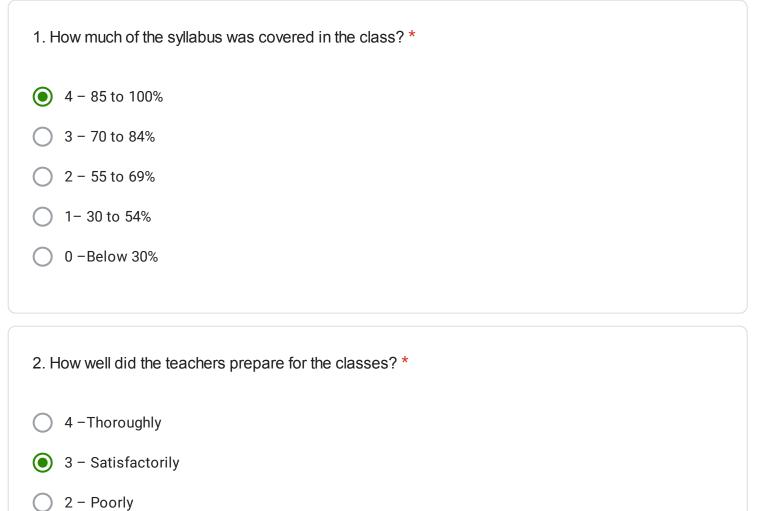
What degree program are you pursuing now? *
a) Bachelor's
🔘 b) Master's
O c) Other
What subject area are you currently pursuing? *
🔿 a) Arts
 a) Arts b) Commerce
b) Commerce
 b) Commerce c) Science

Criterion II – Teaching–Learning and Evaluation Student Satisfaction Survey on Teaching Learning Process

Instructions to fill the questionnaire

- All questions should be compulsorily attempted.
- Each question has five responses, choose the most appropriate one.


• The response to the qualitative question no. 21 is student's opportunity to give suggestions or improvements; she/he can also mention weaknesses of the institute here. (Kindly restrict your response to teaching learning process only)



- 1 Indifferently
- 🔵 0 Won't teach at all

3. How well were the teachers able to communicate? *

- 4 Always effective
- 3 Sometimes effective
- 2 Just satisfactorily
-) 1− Generally ineffective
- 0 Very poor communication



0 – Never

*

7. The institute takes active interest in promoting internship, student exchange, field visit opportunities for students.

- 4 Regularly
- 🔵 3 Often
- 🔵 2 Sometimes
- 🔵 1 Rarely
-) 0- Never

8. The teaching and mentoring process in your institution facilitates you in cognitive, social and * emotional growth.

- 4 Significantly
 3 Very well
 2 Moderately
 1 Marginally
- 🔿 0- Not at all

9. The institution provides multiple opportunities to learn and	grow.	*
---	-------	---

- 4 Strongly agree
- 🔵 3 Agree
- 🔵 2 Neutral
- 🔵 1 Disagree
- 🔵 0– Strongly disagree

10. Teachers inform you about your expected competencies, course outcomes and programme outcomes.

*

- 4 Every time
- 🔘 3 Usually
- 2- Occasionally/Sometimes
- 1 Rarely
- 0 Never

11. Your mentor does a necessary follow-up with an assigned task to you. *

- 4 Every time
- 🔵 3 Usually
- 2 Occasionally/Sometimes
- 🔵 1 Rarely
- 🔵 0 I don't have a mentor

12. The teachers illustrate the concepts through examples and applications. *

- 4 Every time
- 🔵 3 Usually
- 2 Occasionally/Sometimes
- 1 Rarely
- 🔵 0 Never

13. The teachers identify your strengths and encourage you with providing right level of challenges. *

- 🔵 4 Fully
- 🔵 3 Reasonably
- 🔵 2 Partially
- 🔵 1 Slightly
- 🔵 0– Unable to

14. Teachers are able to identify your weaknesses and help you to overcome them. *

- 4 Every time
- 🔵 3 Usually
- 2 Occasionally/Sometimes
- 🔵 1 Rarely
- 🔵 0 Never

15. The institution makes effort to engage students in the monitoring, review and continuous quality * improvement of the teaching learning process.

- 4 Strongly agree
- 🔘 3 Agree
- 2 Neutral
- 🔘 1 Disagree
- 0 Strongly disagree

16. The institute/ teachers use student centric methods, such as experiential learning, participative * learning and problem solving methodologies for enhancing learning experiences.

- 4 To a great extent
- 3 Moderate
- 2 Some what
- 🔵 1 Very little
- 🔵 0 Not at all

17. Teachers encourage you to participate in extracurricular activities. *

- 4 Strongly agree
- 🔘 3 Agree

2 – Neutral

- 🔵 1 Disagree
- 🔘 0 Strongly disagree

18. Efforts are made by the institute/ teachers to inculcate soft skills, life skills and employability * skills to make you ready for the world of work.

• 4 – To a great extent

- 3 Moderate
- 2 Some what
- 🔵 1 Very little
- 🔵 0 Not at all

19. What percentage of teachers use ICT tools such as LCD projector, Multimedia, etc. while teaching.

*

- 🔵 4 Above 90%
- 3 70 89%
- 2 50 69%
- 0 1 30 49%
- 🔵 0 Below 29%

20. The overall quality of teaching-learning process in your institute is very good. *

- 🔵 3 Agree
- 2 Neutral
- 🔵 1 Disagree
- 🔵 0 Strongly disagree

21. Give three observation / suggestions to improve the overall teaching – learning experience in * your institution.

No improvement needed

This content is neither created nor endorsed by Google.



KTSP Mandal's Hutatma Rajguru Mahavidyalaya Rajgurunagar IQAC Student Satisfaction Survey Academic

Satisfaction Survey Year 2022-23

Email *

raksherutuja4@gmail.com

Guidelines for Students As per NAAC guideline, our college is conducting a Student Satisfaction Survey regarding Teaching – Learning and Evaluation, which will help to upgrade the quality in higher education. A student will have to respond to all the questions given in the following format with her/his sincere effort and thought. Her/his identity will not be revealed.

Please confirm this is the first and only time you answer this survey. *
• Yes
O No

Name *
Rutuja Ganesh Rakshe
Age *
20
Email *
raksherutuja4@gmail.com
Mobile No *

8149593112

Gender *	
• Female	
O Male	
O Transgender	

What degree program are you pursuing now? *
a) Bachelor's
🔘 b) Master's
O c) Other
What subject area are you currently pursuing? *
🔿 a) Arts
 a) Arts b) Commerce
b) Commerce
 b) Commerce c) Science

Criterion II – Teaching–Learning and Evaluation Student Satisfaction Survey on Teaching Learning Process

Instructions to fill the questionnaire

- All questions should be compulsorily attempted.
- Each question has five responses, choose the most appropriate one.
- The response to the qualitative question no. 21 is student's opportunity to give suggestions or improvements; she/he can also mention weaknesses of the institute here. (Kindly restrict your response to teaching learning process only)

1. How much of the syllabus was covered in the class? *

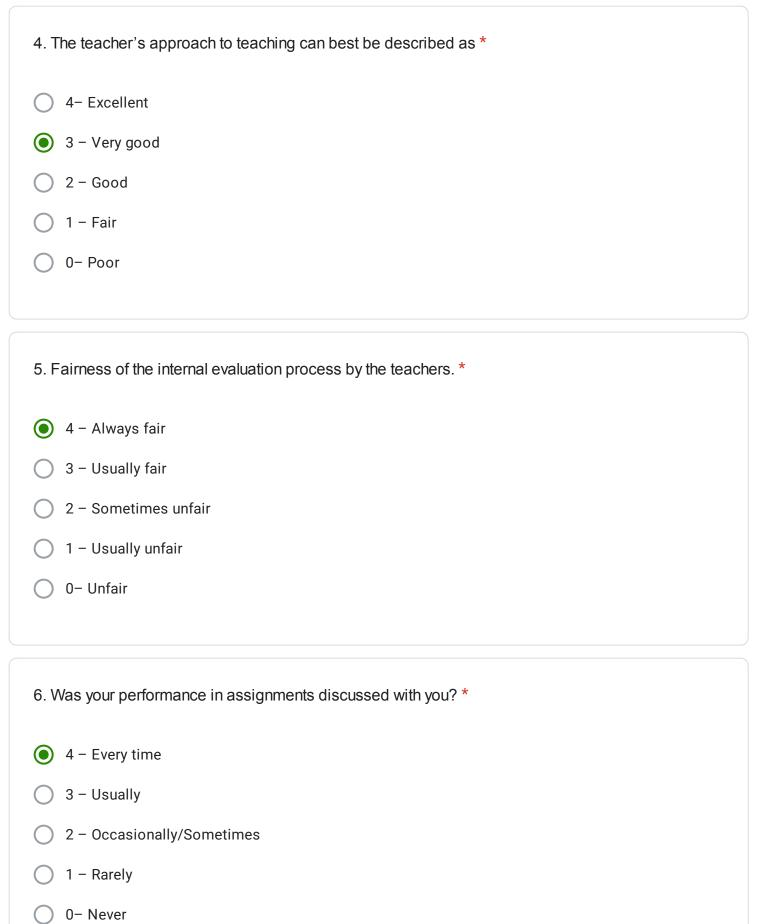
- 4 85 to 100%
- 🔵 3 70 to 84%
- 🔵 2 55 to 69%
- 1- 30 to 54%
- 🔵 0 –Below 30%

2. How well did the teachers prepare for the classes? *

- 4 Thoroughly
- 🔘 3 Satisfactorily
- 2 Poorly
- 1 Indifferently
- 🔵 0 Won't teach at all

3. How well were the teachers able to communicate? *

- 4 Always effective
- 3 Sometimes effective
- 2 Just satisfactorily
-) 1− Generally ineffective
-) 0– Very poor communication



*

7. The institute takes active interest in promoting internship, student exchange, field visit opportunities for students.

- → 4 Regularly
- 🖲 3 Often
- 🔵 2 Sometimes
-) 1 Rarely
- 🔵 0- Never

8. The teaching and mentoring process in your institution facilitates you in cognitive, social and * emotional growth.

- 🔵 4 Significantly
- 3 Very well
- 2 Moderately
- 1 Marginally
- 🔵 0- Not at all

9. Tł	ne institution	provides	multiple	opportunities	to	learn and	grow.	*
-------	----------------	----------	----------	---------------	----	-----------	-------	---

- 🔵 4 Strongly agree
- 🔵 3 Agree
- 🔵 2 Neutral
- 🔵 1 Disagree
- 🔵 0– Strongly disagree

10. Teachers inform you about your expected competencies, course outcomes and programme outcomes.

*

- 4 Every time
- 🔘 3 Usually
- 2- Occasionally/Sometimes
- 1 Rarely
- O Never

11. Your mentor does a necessary follow-up with an assigned task to you. *

- 4 Every time
- 🔵 3 Usually
- 2 Occasionally/Sometimes
- 🔵 1 Rarely
- 🔵 0 I don't have a mentor

12. The teachers illustrate the concepts through examples and applications. *

- 4 Every time
- 🔵 3 Usually
- 2 Occasionally/Sometimes
- 1 Rarely
- 🔵 0 Never

13. The teachers identify your strengths and encourage you with providing right level of challenges. *

- 4 Fully
- 🔵 3 Reasonably
- 🔵 2 Partially
- 🔵 1 Slightly
- 🔵 0– Unable to

14. Teachers are able to identify your weaknesses and help you to overcome them. *

- 4 Every time
- 🔵 3 Usually
- 2 Occasionally/Sometimes
- 🔵 1 Rarely
- 🔵 0 Never

15. The institution makes effort to engage students in the monitoring, review and continuous quality * improvement of the teaching learning process.

- 🔵 4 Strongly agree
- 🔘 3 Agree
- 2 Neutral
- 🔘 1 Disagree
- 0 Strongly disagree

16. The institute/ teachers use student centric methods, such as experiential learning, participative * learning and problem solving methodologies for enhancing learning experiences.

- 🔵 4 To a great extent
- 3 Moderate
- 2 Some what
- 🔵 1 Very little
- 🔵 0 Not at all

17. Teachers encourage you to participate in extracurricular activities. *

- 🜔 4 Strongly agree
- 🔘 3 Agree

2 – Neutral

- 🔘 1 Disagree
- 🔘 0 Strongly disagree

18. Efforts are made by the institute/ teachers to inculcate soft skills, life skills and employability * skills to make you ready for the world of work.

🔵 4 – To a great extent

- 3 Moderate
- 2 Some what
- 🔵 1 Very little
- 🔵 0 Not at all

19. What percentage of teachers use ICT tools such as LCD projector, Multimedia, etc. while teaching.

*

4 - Above 90%
3 - 70 - 89%
2 - 50 - 69%
1 - 30 - 49%
0 - Below 29%

20. The overall quality of teaching-learning process in your institute is very good. *

- 4 Strongly agree
- 🔵 3 Agree
- 2 Neutral
- 🔵 1 Disagree
- 🔵 0 Strongly disagree

21. Give three observation / suggestions to improve the overall teaching – learning experience in * your institution.

They already provide best education

This content is neither created nor endorsed by Google.



KTSP Mandal's Hutatma Rajguru Mahavidyalaya Rajgurunagar IQAC Student Satisfaction Survey Academic

Satisfaction Survey Year 2022-23

Email *

divyalohot5@gmail.com

Guidelines for Students As per NAAC guideline, our college is conducting a Student Satisfaction Survey regarding Teaching – Learning and Evaluation, which will help to upgrade the quality in higher education. A student will have to respond to all the questions given in the following format with her/his sincere effort and thought. Her/his identity will not be revealed.

Please confirm this is the first and only time you answer this survey. *	
• Yes	
Νο	
No	

Name *			
Divya Santosh lohot	 	 	
Age *			
20	 	 	
Email *			
divyalohot5@gmail.com			

Mobile No *

7977306848

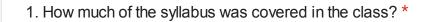
 Female Male 	Gender *			
O Male	• Female			
	O Male			
O Transgender	O Transgender			

What degree program are you pursuing now? *
a) Bachelor's
🔘 b) Master's
O c) Other
What subject area are you currently pursuing? *
🔿 a) Arts
 a) Arts b) Commerce
b) Commerce
 b) Commerce c) Science

Criterion II – Teaching–Learning and Evaluation Student Satisfaction Survey on Teaching Learning Process

Instructions to fill the questionnaire

- All questions should be compulsorily attempted.
- Each question has five responses, choose the most appropriate one.
- The response to the qualitative question no. 21 is student's opportunity to give suggestions or improvements; she/he can also mention weaknesses of the institute here. (Kindly restrict your response to teaching learning process only)



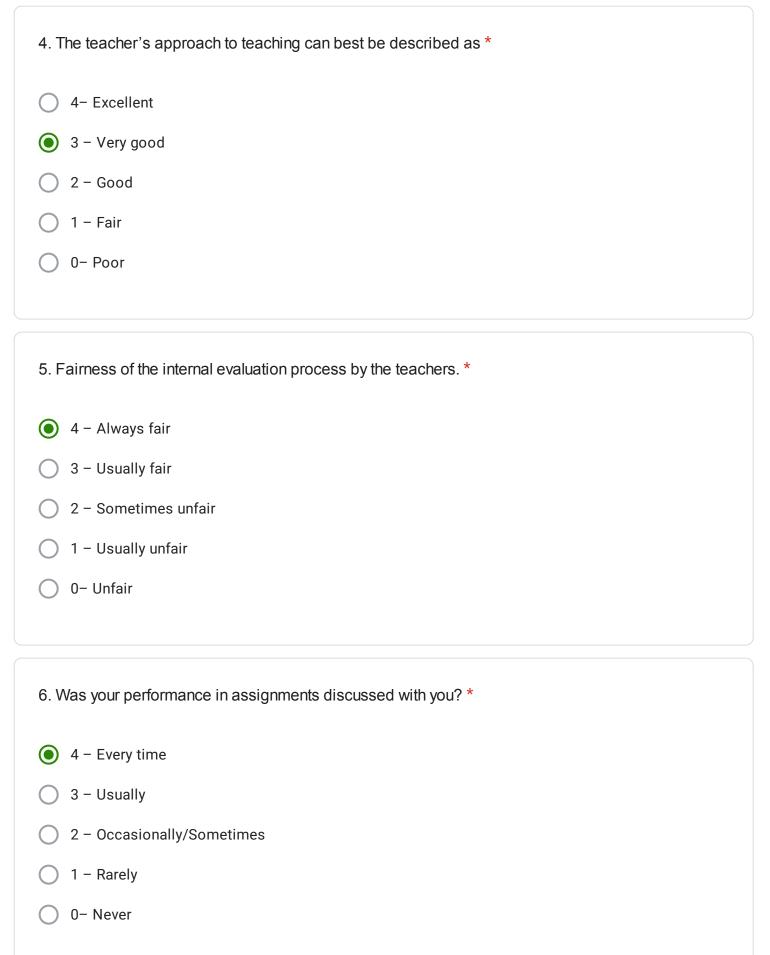
- 4 85 to 100%
- 🔵 3 70 to 84%
- 🔵 2 55 to 69%
- 1- 30 to 54%
- 🔵 0 –Below 30%

2. How well did the teachers prepare for the classes? *

- 4 Thoroughly
- 🔘 3 Satisfactorily
- 2 Poorly
- 1 Indifferently
- 🔵 0 Won't teach at all

3. How well were the teachers able to communicate? *

- 4 Always effective
- 3 Sometimes effective
- 2 Just satisfactorily
-) 1− Generally ineffective
- 0 Very poor communication



*

7. The institute takes active interest in promoting internship, student exchange, field visit opportunities for students.

-) 4 Regularly
- 🔵 3 Often
- 🔵 2 Sometimes
- 🔵 1 Rarely
-) 0- Never

8. The teaching and mentoring process in your institution facilitates you in cognitive, social and * emotional growth.

- 🔵 4 Significantly
- 3 Very well
- 2 Moderately
- 1 Marginally
- 🔵 0- Not at all

9.	The	institution	provides	multiple	opportunities	to	learn ar	nd	grow.	*
----	-----	-------------	----------	----------	---------------	----	----------	----	-------	---

- 4 Strongly agree
- 🔵 3 Agree
- 🔵 2 Neutral
- 🔵 1 Disagree
- 🔵 0– Strongly disagree

10. Teachers inform you about your expected competencies, course outcomes and programme outcomes.

*

- 🔵 4 Every time
- 🔘 3 Usually
- 2- Occasionally/Sometimes
- 1 Rarely
- O Never

11. Your mentor does a necessary follow-up with an assigned task to you. *

- 4 Every time
- 🔵 3 Usually
- 2 Occasionally/Sometimes
- 🔵 1 Rarely
- 🔵 0 I don't have a mentor

12. The teachers illustrate the concepts through examples and applications. *

- 4 Every time
- 🔵 3 Usually
- 2 Occasionally/Sometimes
- 1 Rarely
- 🔵 0 Never

13. The teachers identify your strengths and encourage you with providing right level of challenges. *

- 🔵 4 Fully
- 🔵 3 Reasonably
- 🔵 2 Partially
- 🔵 1 Slightly
- 🔵 0– Unable to

14. Teachers are able to identify your weaknesses and help you to overcome them. *

- 4 Every time
- 🔵 3 Usually
- 2 Occasionally/Sometimes
- 🔵 1 Rarely
- 🔵 0 Never

15. The institution makes effort to engage students in the monitoring, review and continuous quality * improvement of the teaching learning process.

- 4 Strongly agree
- 🔘 3 Agree
- 2 Neutral
- 🔘 1 Disagree
- 0 Strongly disagree

16. The institute/ teachers use student centric methods, such as experiential learning, participative * learning and problem solving methodologies for enhancing learning experiences.

- 🔵 4 To a great extent
- 🖲 3 Moderate
- 2 Some what
- 🔵 1 Very little
- 🔵 0 Not at all

17. Teachers encourage you to participate in extracurricular activities. *

- 4 Strongly agree
- 🔘 3 Agree

2 – Neutral

- 🔵 1 Disagree
- 0 Strongly disagree

18. Efforts are made by the institute/ teachers to inculcate soft skills, life skills and employability * skills to make you ready for the world of work.

🔵 4 – To a great extent

- 3 Moderate
- 2 Some what
- 🔵 1 Very little
- 🔵 0 Not at all

19. What percentage of teachers use ICT tools such as LCD projector, Multimedia, etc. while teaching.

*

4 - Above 90%
3 - 70 - 89%
2 - 50 - 69%
1 - 30 - 49%
0 - Below 29%

20. The overall quality of teaching-learning process in your institute is very good. *

- 4 Strongly agree
- 🔵 3 Agree
- 2 Neutral
- 🔵 1 Disagree
- 🔵 0 Strongly disagree

21. Give three observation / suggestions to improve the overall teaching – learning experience in * your institution.

They provide best education

This content is neither created nor endorsed by Google.



KTSP Mandal's Hutatma Rajguru Mahavidyalaya Rajgurunagar IQAC Student Satisfaction Survey Academic

Satisfaction Survey Year 2022-23

Email *

Akashdhaykar2004@gmail.com

Guidelines for Students As per NAAC guideline, our college is conducting a Student Satisfaction Survey regarding Teaching – Learning and Evaluation, which will help to upgrade the quality in higher education. A student will have to respond to all the questions given in the following format with her/his sincere effort and thought. Her/his identity will not be revealed.

Please confirm this is the first and only time you answer this survey. *	
• Yes	
O No	

Name *		
Akash ashok dhaykar	 	
Age *		
19		

Akashdhaykar2004@gmail.com

Mobile No *

Email *

9503778031

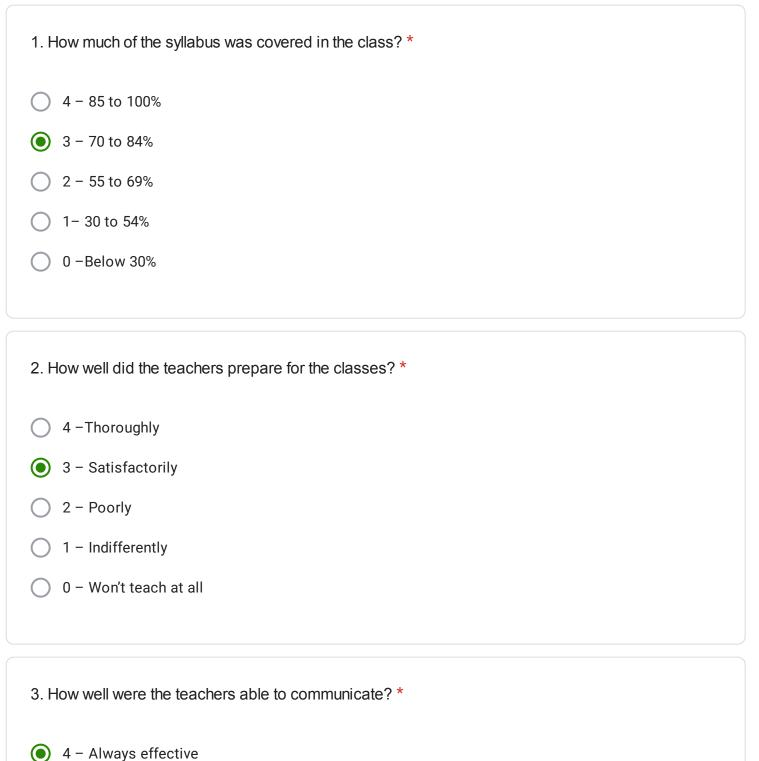
Female	Gender *	
	Female	
Male	Male	
O Transgender	O Transgender	

What degree program are you pursuing now? *
a) Bachelor's
🔘 b) Master's
O c) Other
What subject area are you currently pursuing? *
) a) Arts
 a) Arts b) Commerce
b) Commerce
 b) Commerce c) Science

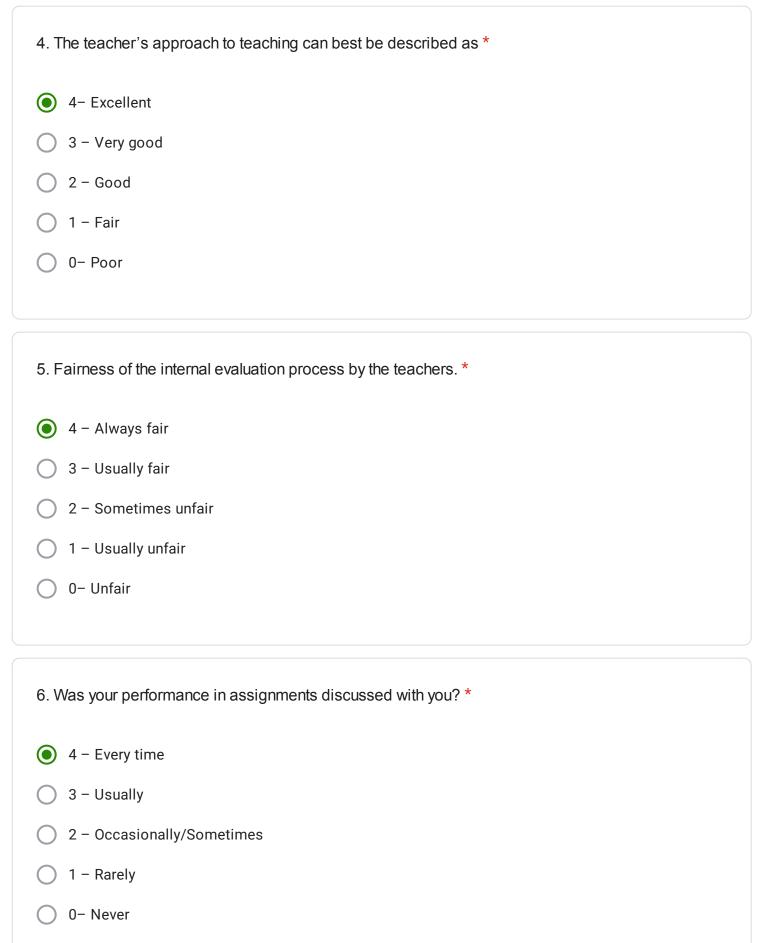
Criterion II – Teaching–Learning and Evaluation Student Satisfaction Survey on Teaching Learning Process

Instructions to fill the questionnaire

- All questions should be compulsorily attempted.
- Each question has five responses, choose the most appropriate one.
- The response to the qualitative question no. 21 is student's opportunity to give suggestions or improvements; she/he can also mention weaknesses of the institute here. (Kindly restrict your response to teaching learning process only)



- 3 Sometimes effective
- 2 Just satisfactorily
- 1– Generally ineffective
-) 0– Very poor communication



*

7. The institute takes active interest in promoting internship, student exchange, field visit opportunities for students.

-) 4 Regularly
- 🔵 3 Often
- 🔵 2 Sometimes
- 🜔 1 Rarely
-) 0- Never

8. The teaching and mentoring process in your institution facilitates you in cognitive, social and * emotional growth.

- 🔵 4 Significantly
- 3 Very well
- 2 Moderately
- 1 Marginally
- 🔵 0- Not at all

9. The institution provides multiple opportunities to learn and gr
--

- 4 Strongly agree
- 🔵 3 Agree
- 🔵 2 Neutral
- 🔵 1 Disagree
- 🔵 0– Strongly disagree

10. Teachers inform you about your expected competencies, course outcomes and programme outcomes.

*

- 4 Every time
- 🔘 3 Usually
- 2- Occasionally/Sometimes
- 1 Rarely
- 0 Never

11. Your mentor does a necessary follow-up with an assigned task to you. *

- 4 Every time
- 🔵 3 Usually
- 2 Occasionally/Sometimes
- 🔵 1 Rarely
- 🔵 0 I don't have a mentor

12. The teachers illustrate the concepts through examples and applications. *

- 4 Every time
- 🔵 3 Usually
- 2 Occasionally/Sometimes
- 1 Rarely
- 🔵 0 Never

13. The teachers identify your strengths and encourage you with providing right level of challenges. *

- 🔵 4 Fully
- 🔵 3 Reasonably
- 🔵 2 Partially
- 🔵 1 Slightly
- 🔵 0– Unable to

14. Teachers are able to identify your weaknesses and help you to overcome them. *

- 4 Every time
- 🔵 3 Usually
- 2 Occasionally/Sometimes
- 🔵 1 Rarely
- 🔵 0 Never

15. The institution makes effort to engage students in the monitoring, review and continuous quality * improvement of the teaching learning process.

- 4 Strongly agree
- 🔘 3 Agree
- 2 Neutral
- 🔘 1 Disagree
- 0 Strongly disagree

16. The institute/ teachers use student centric methods, such as experiential learning, participative * learning and problem solving methodologies for enhancing learning experiences.

- 🔵 4 To a great extent
- 🖲 3 Moderate
- 2 Some what
- 🔵 1 Very little
- 🔵 0 Not at all

17. Teachers encourage you to participate in extracurricular activities. *

- 4 Strongly agree
- 🔘 3 Agree

2 – Neutral

- 🔵 1 Disagree
- 0 Strongly disagree

18. Efforts are made by the institute/ teachers to inculcate soft skills, life skills and employability * skills to make you ready for the world of work.

• 4 – To a great extent

- 3 Moderate
- 2 Some what
- 🔵 1 Very little
- 🔵 0 Not at all

19. What percentage of teachers use ICT tools such as LCD projector, Multimedia, etc. while teaching.

*

4 - Above 90%
3 - 70 - 89%
2 - 50 - 69%
1 - 30 - 49%
0 - Below 29%

20. The overall quality of teaching-learning process in your institute is very good. *

- 4 Strongly agree
- 🔵 3 Agree
- 2 Neutral
- 🔵 1 Disagree
- 🔵 0 Strongly disagree

21. Give three observation / suggestions to improve the overall teaching – learning experience in * your institution.

Use better graphics

This content is neither created nor endorsed by Google.



KTSP Mandal's Hutatma Rajguru Mahavidyalaya Rajgurunagar IQAC Student Satisfaction Survey Academic

Satisfaction Survey Year 2022-23

Email *

Sahilkhandelot4545@gmail.com

Guidelines for Students As per NAAC guideline, our college is conducting a Student Satisfaction Survey regarding Teaching – Learning and Evaluation, which will help to upgrade the quality in higher education. A student will have to respond to all the questions given in the following format with her/his sincere effort and thought. Her/his identity will not be revealed.

Please confirm this is the first and only time you answer this survey. *
• Yes
O No

Name *
KHANDELOT SAHIL
Age *
19

Email *

Sahilkhandelot4545@gmail.com

Mobile No *

09503757405

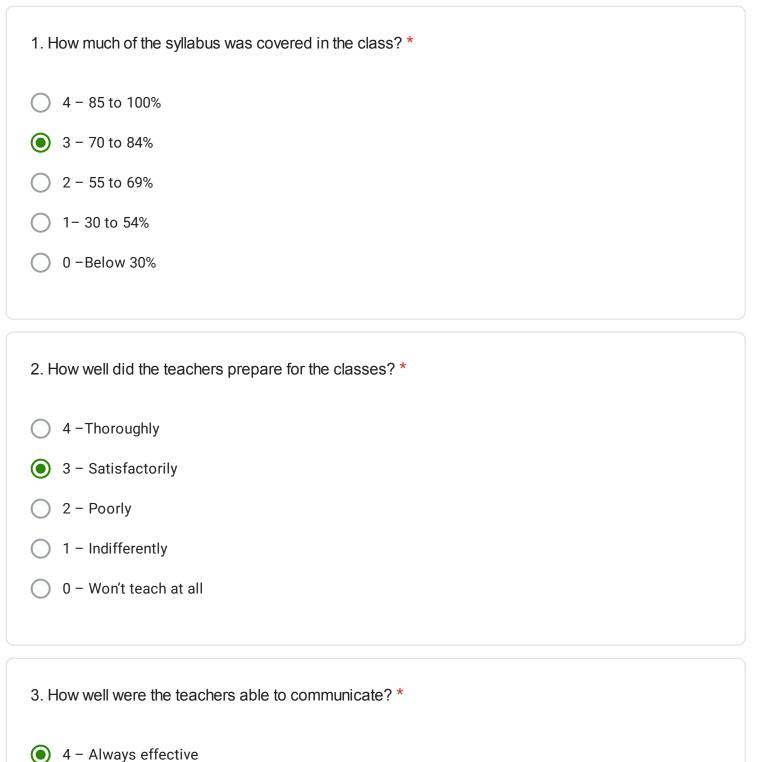
Gender *		
Female		
Male		
Transgender		

What degree program are you pursuing now? *							
a) Bachelor's							
🔘 b) Master's							
O c) Other							
What subject area are you currently pursuing? *							
🔿 a) Arts							
 a) Arts b) Commerce 							
b) Commerce							
 b) Commerce c) Science 							

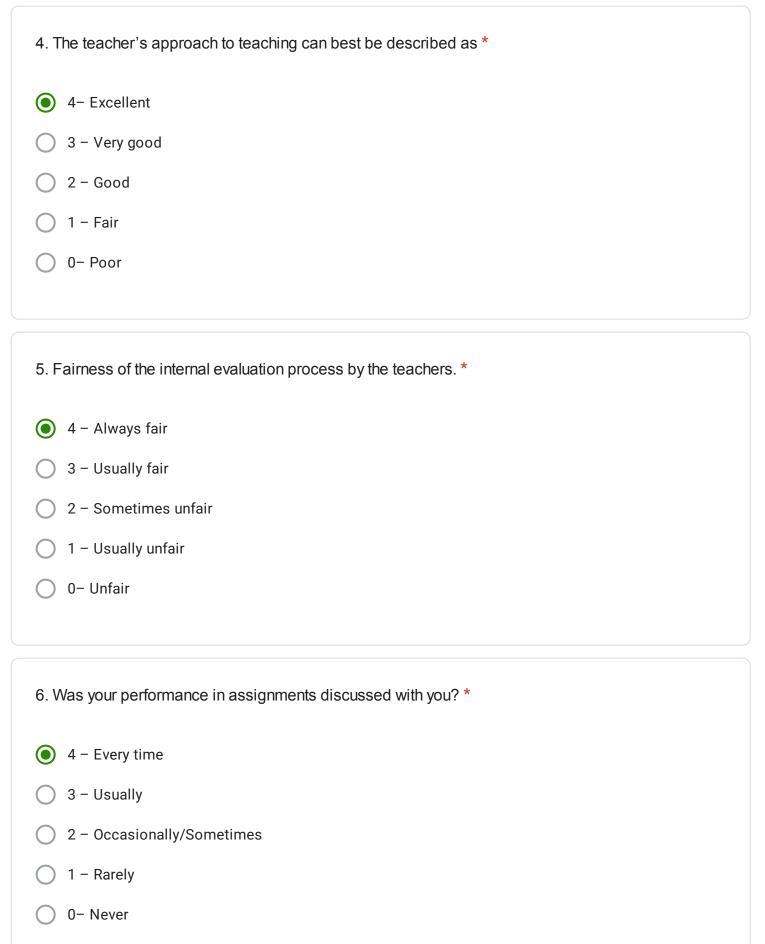
Criterion II – Teaching–Learning and Evaluation Student Satisfaction Survey on Teaching Learning Process

Instructions to fill the questionnaire

- All questions should be compulsorily attempted.
- Each question has five responses, choose the most appropriate one.
- The response to the qualitative question no. 21 is student's opportunity to give suggestions or improvements; she/he can also mention weaknesses of the institute here. (Kindly restrict your response to teaching learning process only)



- 3 Sometimes effective
- 2 Just satisfactorily
- 1– Generally ineffective
-) 0– Very poor communication



*

7. The institute takes active interest in promoting internship, student exchange, field visit opportunities for students.

- 4 Regularly
- 🔵 3 Often
- 🔵 2 Sometimes
- 🔵 1 Rarely
-) 0- Never

8. The teaching and mentoring process in your institution facilitates you in cognitive, social and * emotional growth.

- 🔵 4 Significantly
- 3 Very well
- 2 Moderately
- 1 Marginally
- 🔵 0- Not at all

9.	The institution	provides	multiple	opportunities	to lear	n and grow.	*
----	-----------------	----------	----------	---------------	---------	-------------	---

- 🔵 4 Strongly agree
- 🔵 3 Agree
- 🔵 2 Neutral
- 🔵 1 Disagree
- 🔵 0– Strongly disagree

10. Teachers inform you about your expected competencies, course outcomes and programme outcomes.

*

- 4 Every time
- 🔘 3 Usually
- 2- Occasionally/Sometimes
- 1 Rarely
- O Never

11. Your mentor does a necessary follow-up with an assigned task to you. *

- 4 Every time
- 🔵 3 Usually
- 2 Occasionally/Sometimes
- 🔵 1 Rarely
- 🔵 0 I don't have a mentor

12. The teachers illustrate the concepts through examples and applications. *

- 4 Every time
- 3 Usually
- 2 Occasionally/Sometimes
- 1– Rarely
- 🔵 0 Never

13. The teachers identify your strengths and encourage you with providing right level of challenges. *

- 🔵 4 Fully
- 🔵 3 Reasonably
- 🔵 2 Partially
- 🔵 1 Slightly
- 🔵 0– Unable to

14. Teachers are able to identify your weaknesses and help you to overcome them. *

- 4 Every time
- 🔵 3 Usually
- 2 Occasionally/Sometimes
- 🔵 1 Rarely
- 🔵 0 Never

15. The institution makes effort to engage students in the monitoring, review and continuous quality * improvement of the teaching learning process.

- 4 Strongly agree
- 🔘 3 Agree
- 2 Neutral
- 🔘 1 Disagree
- 0 Strongly disagree

16. The institute/ teachers use student centric methods, such as experiential learning, participative * learning and problem solving methodologies for enhancing learning experiences.

- 4 To a great extent
- 3 Moderate
- 2 Some what
- 🔵 1 Very little
- 🔵 0 Not at all

17. Teachers encourage you to participate in extracurricular activities. *

- 🔵 4 Strongly agree
- 🔘 3 Agree

2 – Neutral

- 🔘 1 Disagree
- 0 Strongly disagree

18. Efforts are made by the institute/ teachers to inculcate soft skills, life skills and employability * skills to make you ready for the world of work.

• 4 – To a great extent

- 3 Moderate
- 2 Some what
- 🔵 1 Very little
- 🔵 0 Not at all

19. What percentage of teachers use ICT tools such as LCD projector, Multimedia, etc. while teaching.

*

4 - Above 90%
3 - 70 - 89%
2 - 50 - 69%
1 - 30 - 49%
0 - Below 29%

20. The overall quality of teaching-learning process in your institute is very good. *

- 🔵 3 Agree
- 🔵 2 Neutral
- 🔵 1 Disagree
- 🔵 0 Strongly disagree

21. Give three observation / suggestions to improve the overall teaching – learning experience in * your institution.

Best education

This content is neither created nor endorsed by Google.



KTSP Mandal's Hutatma Rajguru Mahavidyalaya Rajgurunagar IQAC Student Satisfaction Survey Academic

Satisfaction Survey Year 2022-23

Email *

ankitabiradar2003@gmail.com

Guidelines for Students As per NAAC guideline, our college is conducting a Student Satisfaction Survey regarding Teaching – Learning and Evaluation, which will help to upgrade the quality in higher education. A student will have to respond to all the questions given in the following format with her/his sincere effort and thought. Her/his identity will not be revealed.

Please confirm this is the first and only time you answer this survey. *	
O Yes	
No No	

20

Email *

ankitabiradar2003@gmail.com

Mobile No *

8951555146

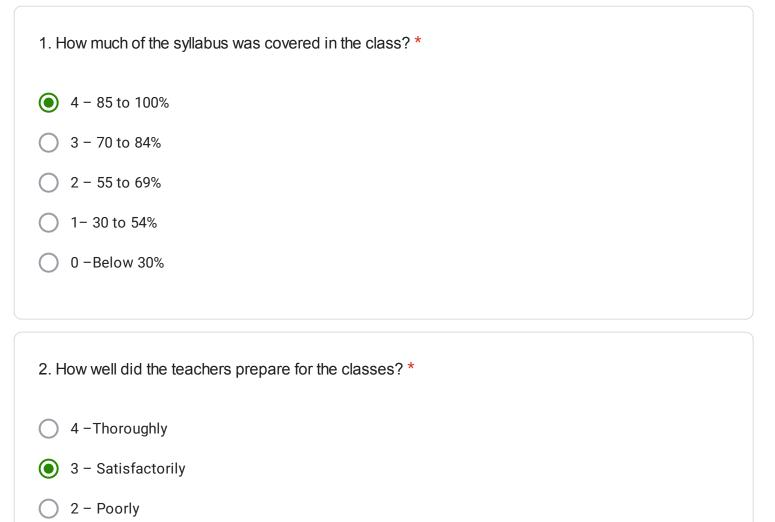
Gender *		
• Female		
O Male		
O Transgender		

What degree program are you pursuing now? *
a) Bachelor's
) Master's
O c) Other
What subject area are you currently pursuing? *
) a) Arts
O b) Commerce
• c) Science
O d) B. Sc. Computer Science
O e) B. B. A. (BCA)

Criterion II – Teaching–Learning and Evaluation Student Satisfaction Survey on Teaching Learning Process

Instructions to fill the questionnaire

- All questions should be compulsorily attempted.
- Each question has five responses, choose the most appropriate one.
- The response to the qualitative question no. 21 is student's opportunity to give suggestions or improvements; she/he can also mention weaknesses of the institute here. (Kindly restrict your response to teaching learning process only)



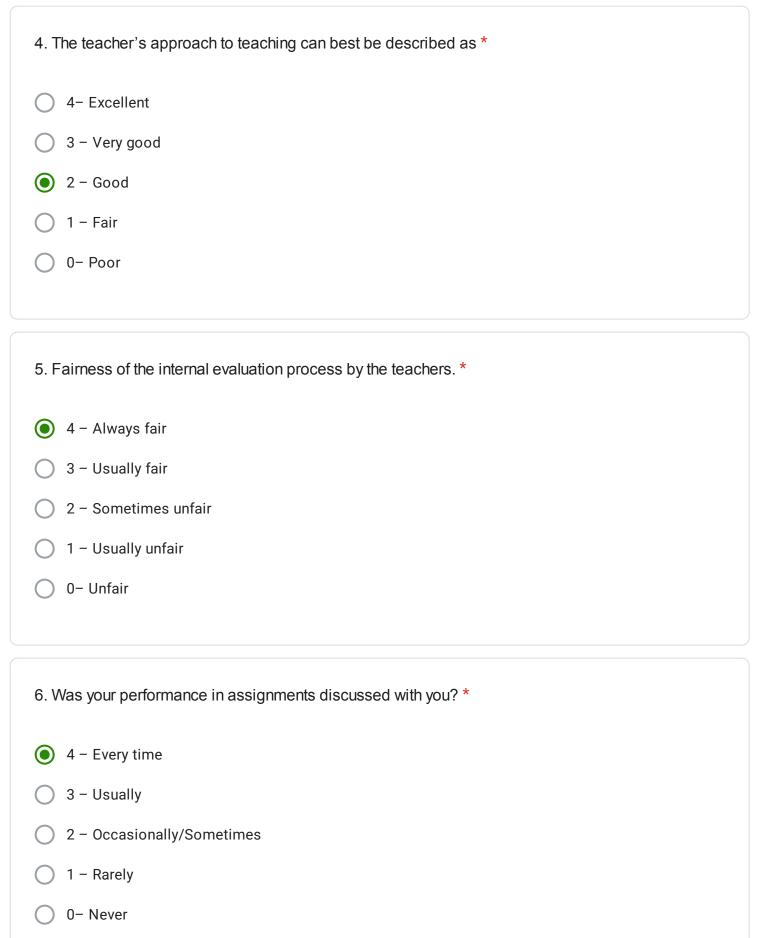
3. How well were the teachers able to communicate? *

• 4 – Always effective

1 - Indifferently

0 - Won't teach at all

- 3 Sometimes effective
- 2 Just satisfactorily
-) 1− Generally ineffective
-) 0– Very poor communication



*

7. The institute takes active interest in promoting internship, student exchange, field visit opportunities for students.

- 4 Regularly
- 🔵 3 Often
- 🔵 2 Sometimes
- 🔵 1 Rarely
- 🔵 0– Never

8. The teaching and mentoring process in your institution facilitates you in cognitive, social and * emotional growth.

- 🔵 4 Significantly
- 🔘 3 Very well
- 2 Moderately
- 1 Marginally
- 🔵 0- Not at all

9. The institution provides multiple opportunities to learn and grow	grow.	and	learn	to	ortunities	opi	multiple	provides	institution	. The	9.
--	-------	-----	-------	----	------------	-----	----------	----------	-------------	-------	----

- 🔵 4 Strongly agree
- 🔵 3 Agree
- 🔵 2 Neutral
- 🔵 1 Disagree
-) 0– Strongly disagree

10. Teachers inform you about your expected competencies, course outcomes and programme outcomes.

*

- 4 Every time
- 🔘 3 Usually
- 2- Occasionally/Sometimes
- 1 Rarely
- O Never

11. Your mentor does a necessary follow-up with an assigned task to you. *

- 4 Every time
- 🔵 3 Usually
- 2 Occasionally/Sometimes
- 🔵 1 Rarely
- 🔵 0 I don't have a mentor

12. The teachers illustrate the concepts through examples and applications. *

- 4 Every time
- 🔵 3 Usually
- 2 Occasionally/Sometimes
- 1 Rarely
- 🔘 0 Never

13. The teachers identify your strengths and encourage you with providing right level of challenges. *

- 4 Fully
- 🔵 3 Reasonably
- 🔵 2 Partially
- 🖲 1 Slightly
- 🔵 0– Unable to

14. Teachers are able to identify your weaknesses and help you to overcome them. *

- 🔵 4 Every time
- 🔵 3 Usually
- 2 Occasionally/Sometimes
- 🔵 1 Rarely
- 🔵 0 Never

15. The institution makes effort to engage students in the monitoring, review and continuous quality * improvement of the teaching learning process.

- 🔵 4 Strongly agree
- 🔘 3 Agree
- 2 Neutral
- 🔘 1 Disagree
- 0 Strongly disagree

16. The institute/ teachers use student centric methods, such as experiential learning, participative * learning and problem solving methodologies for enhancing learning experiences.

- 🔵 4 To a great extent
- 3 Moderate
- 2 Some what
- 🔵 1 Very little
- 🔵 0 Not at all

17. Teachers encourage you to participate in extracurricular activities. *

- 🔵 4 Strongly agree
- 🔘 3 Agree

2 – Neutral

- 🔘 1 Disagree
- 🔘 0 Strongly disagree

18. Efforts are made by the institute/ teachers to inculcate soft skills, life skills and employability * skills to make you ready for the world of work.

🔵 4 – To a great extent

- 3 Moderate
- 2 Some what
- 🔵 1 Very little
- 🔵 0 Not at all

19. What percentage of teachers use ICT tools such as LCD projector, Multimedia, etc. while teaching.

*

- 🔵 4 Above 90%
- 3 70 89%
- 2 50 69%
- 0 1 30 49%
- 🔵 0 Below 29%

20. The overall quality of teaching-learning process in your institute is very good. *

- 🔵 3 Agree
- 2 Neutral
- 🔵 1 Disagree
- 🔵 0 Strongly disagree

21. Give three observation / suggestions to improve the overall teaching – learning experience in * your institution.

teaching staff is good
 take care of every students and their progress

This content is neither created nor endorsed by Google.

Google Forms

KTSP Mandal's Hutatma Rajguru Mahavidyalaya Rajgurunagar IQAC Student Satisfaction Survey Academic

Satisfaction Survey Year 2022-23

Email *

pratikshayelwande646@gmail.com

Guidelines for Students As per NAAC guideline, our college is conducting a Student Satisfaction Survey regarding Teaching – Learning and Evaluation, which will help to upgrade the quality in higher education. A student will have to respond to all the questions given in the following format with her/his sincere effort and thought. Her/his identity will not be revealed.

Please confirm this is the first and only time you answer this survey. *
• Yes
O No

7/31/24, 9:22 AM

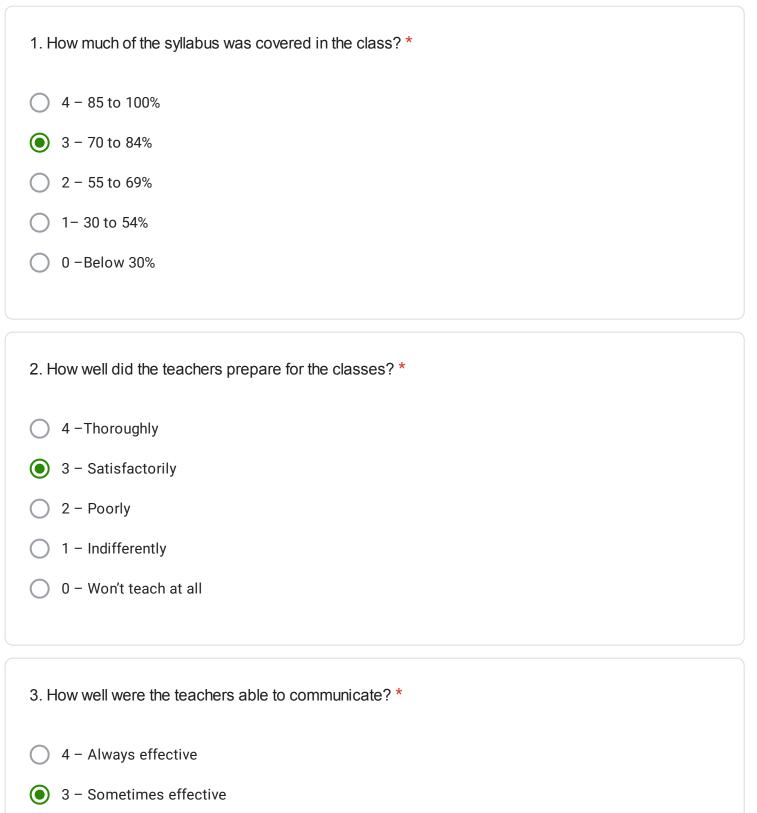
Name *	
Yelwande Pratiksha Hanumant	
Age *	
20	
Email *	
pratikshayelwande646@gmail.com	
Mobile No *	
7558541631	
Gender *	
Gender	
• Female	
O Male	
Transgender	

What degree program are you pursuing now? *
a) Bachelor's
) Master's
O c) Other
What subject area are you currently pursuing? *
🔘 a) Arts
 a) Arts b) Commerce
) Commerce
 b) Commerce c) Science

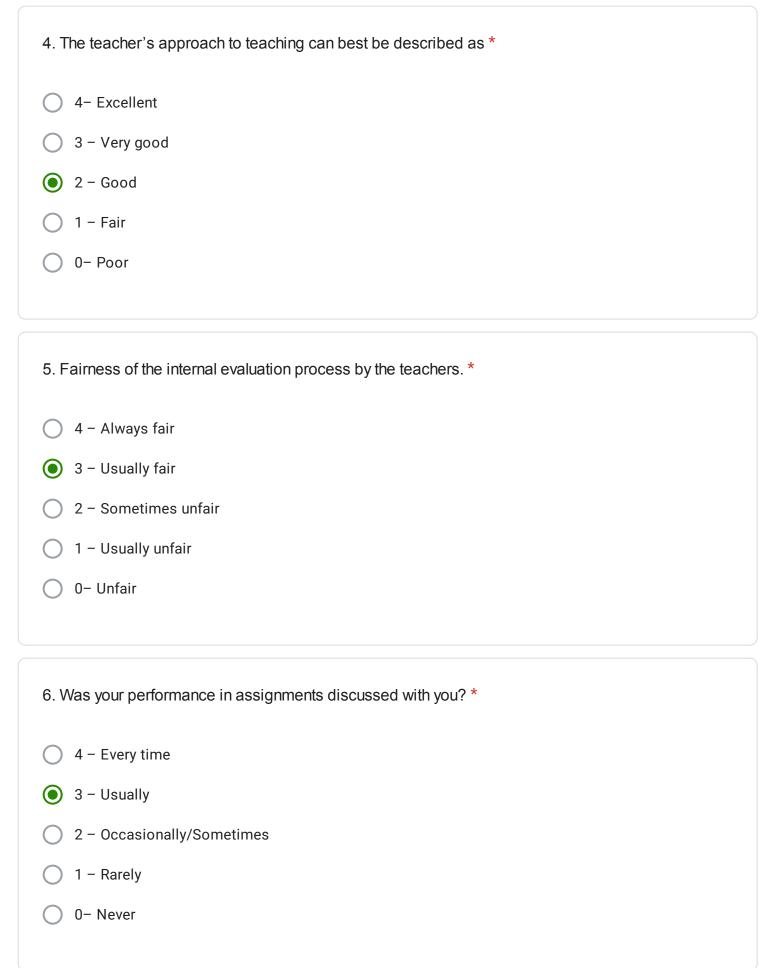
Criterion II – Teaching–Learning and Evaluation Student Satisfaction Survey on Teaching Learning Process

Instructions to fill the questionnaire

- All questions should be compulsorily attempted.
- Each question has five responses, choose the most appropriate one.
- The response to the qualitative question no. 21 is student's opportunity to give suggestions or improvements; she/he can also mention weaknesses of the institute here. (Kindly restrict your response to teaching learning process only)



- 2 Just satisfactorily
-) 1− Generally ineffective
-) 0– Very poor communication



*

7. The institute takes active interest in promoting internship, student exchange, field visit opportunities for students.

-) 4 Regularly
- 🔵 3 Often
- 🔵 2 Sometimes
- 🔵 1 Rarely
-) 0- Never

8. The teaching and mentoring process in your institution facilitates you in cognitive, social and * emotional growth.

- 🔵 4 Significantly
- 🔘 3 Very well
- 2 Moderately
- 1 Marginally
- 🔵 0- Not at all

9. The institution provides multiple opportunities to learn and grow. *	
4 – Strongly agree	
O 3 – Agree	
2 – Neutral	
🔘 1 – Disagree	
○ 0− Strongly disagree	
10. Teachers inform you about your expected competencies, course outcomes and programme * outcomes.	
TO. Teachers miorring ou about your expected competencies, course outcomes and programme	
outcomes.	
outcomes.	
 a - Every time 3 - Usually 	
 outcomes. 4 - Every time 3 - Usually 2- Occasionally/Sometimes 	



- 4 Every time
- 🔵 3 Usually
- 2 Occasionally/Sometimes
- 🔵 1 Rarely
- 🔵 0 I don't have a mentor

12. The teachers illustrate the concepts through examples and applications. *

- 🔵 4 Every time
- 🔘 3 Usually
- 2 Occasionally/Sometimes
- 1– Rarely
- 🔘 0 Never

13. The teachers identify your strengths and encourage you with providing right level of challenges. *

- 🔵 4 Fully
- 🔵 3 Reasonably
- 🔵 2 Partially
- 🔵 1 Slightly
- 🔵 0– Unable to

14. Teachers are able to identify your weaknesses and help you to overcome them. *

- 🔵 4 Every time
- 🔵 3 Usually
- 2 Occasionally/Sometimes
- 🔵 1 Rarely
- 🔵 0 Never

15. The institution makes effort to engage students in the monitoring, review and continuous quality * improvement of the teaching learning process.

- 🔵 4 Strongly agree
- 🔘 3 Agree
- 2 Neutral
- 🔵 1 Disagree
- 0 Strongly disagree

16. The institute/ teachers use student centric methods, such as experiential learning, participative * learning and problem solving methodologies for enhancing learning experiences.

- 🔵 4 To a great extent
- 3 Moderate
- 2 Some what
- 🔵 1 Very little
- 🔵 0 Not at all

17. Teachers encourage you to participate in extracurricular activities.*

- 🔵 4 Strongly agree
- 🔘 3 Agree

2 – Neutral

- 🔵 1 Disagree
- 0 Strongly disagree

18. Efforts are made by the institute/ teachers to inculcate soft skills, life skills and employability * skills to make you ready for the world of work.

- 3 Moderate
- 2 Some what
- 🔵 1 Very little
- 🔵 0 Not at all

19. What percentage of teachers use ICT tools such as LCD projector, Multimedia, etc. while teaching.

*

- 🔵 4 Above 90%
- 3 70 89%
- 2 50 69%
- 0 1 30 49%
- 🔵 0 Below 29%

20. The overall quality of teaching-learning process in your institute is very good. *

- 🔵 3 Agree
- 🔵 2 Neutral
- 🔵 1 Disagree
- 🔵 0 Strongly disagree

21. Give three observation / suggestions to improve the overall teaching – learning experience in * your institution.

Use proper techniques for teaching like examples and so on

This content is neither created nor endorsed by Google.



KTSP Mandal's Hutatma Rajguru Mahavidyalaya Rajgurunagar IQAC Student Satisfaction Survey Academic

Satisfaction Survey Year 2022-23

Email *

adarsh8645@gmail.com

Guidelines for Students As per NAAC guideline, our college is conducting a Student Satisfaction Survey regarding Teaching – Learning and Evaluation, which will help to upgrade the quality in higher education. A student will have to respond to all the questions given in the following format with her/his sincere effort and thought. Her/his identity will not be revealed.

Please confirm this is the first and only time you answer this survey. *	
• Yes	
O No	

Name *
Adarsh Jalindar Kale
Age *
20
Email *
adarsh8645@gmail.com
Mobile No *
7058697256

Gender *	
O Female	
Male	
O Transgender	

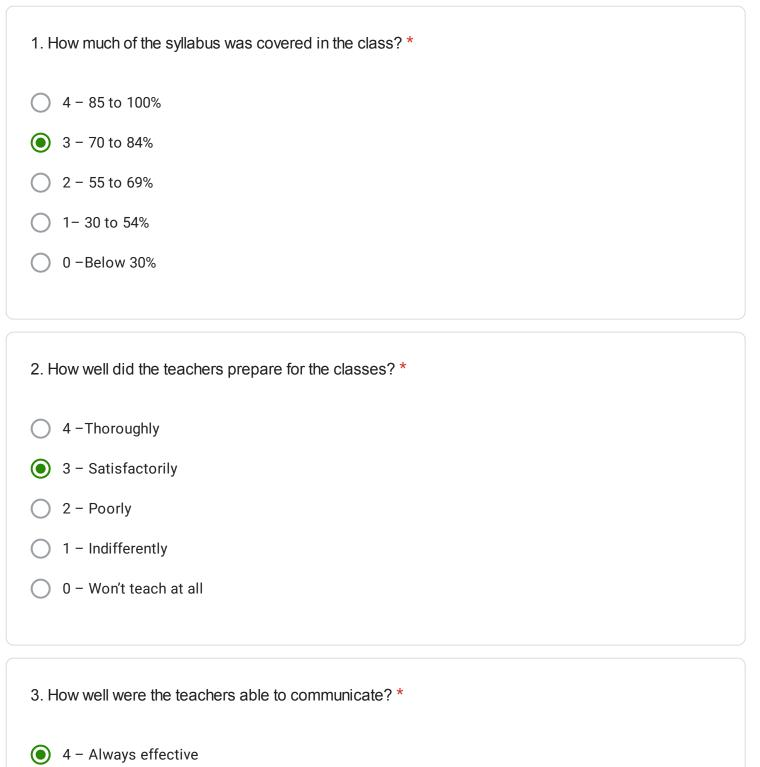
What degree program are you pursuing now? *
a) Bachelor's
) Master's
O c) Other
What subject area are you currently pursuing? *
) a) Arts
O b) Commerce
• c) Science
O d) B. Sc. Computer Science
O e) B. B. A. (BCA)

Criterion II – Teaching–Learning and Evaluation Student Satisfaction Survey on Teaching Learning Process


Instructions to fill the questionnaire

- All questions should be compulsorily attempted.
- Each question has five responses, choose the most appropriate one.

• The response to the qualitative question no. 21 is student's opportunity to give suggestions or improvements; she/he can also mention weaknesses of the institute here. (Kindly restrict your response to teaching learning process only)



- 3 Sometimes effective
- 2 Just satisfactorily
-) 1− Generally ineffective
-) 0– Very poor communication



*

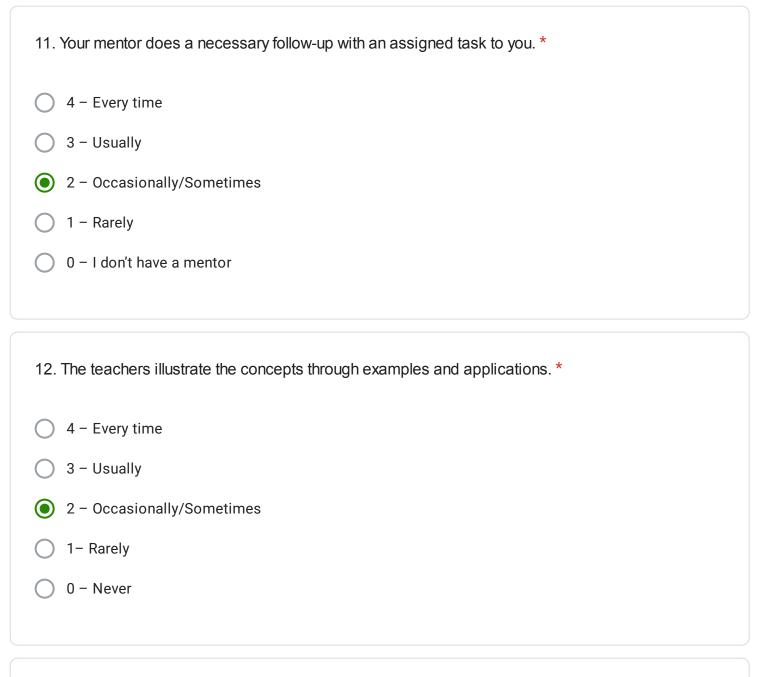
7. The institute takes active interest in promoting internship, student exchange, field visit opportunities for students.

-) 4 Regularly
- 🔵 3 Often
- 🔵 2 Sometimes
- 🔵 1 Rarely
-) 0- Never

8. The teaching and mentoring process in your institution facilitates you in cognitive, social and * emotional growth.

- 🔵 4 Significantly
- 🔘 3 Very well
- 2 Moderately
- 1 Marginally
- 🔵 0– Not at all

9. The institution provides multiple opportunities to learn and grow. \star	
4 – Strongly agree	
O 3 – Agree	
2 – Neutral	
🔘 1 – Disagree	
○ 0- Strongly disagree	
10. Teachers inform you about your expected competencies, course outcomes and programme outcomes.	*
	*
outcomes.	*
O 4 – Every time	*
outcomes. 4 - Every time 3 - Usually 	*



13. The teachers identify your strengths and encourage you with providing right level of challenges. *

- 4 Fully
- 🔵 3 Reasonably
- 🔵 2 Partially
- 🖲 1 Slightly
- 🔵 0– Unable to

14. Teachers are able to identify your weaknesses and help you to overcome them. *

- 🔵 4 Every time
- 🔵 3 Usually
- 2 Occasionally/Sometimes
- 🔵 1 Rarely
- 🔵 0 Never

15. The institution makes effort to engage students in the monitoring, review and continuous quality * improvement of the teaching learning process.

- 🔵 4 Strongly agree
- 🔵 3 Agree
- 🔘 2 Neutral
- 1 Disagree
- 0 Strongly disagree

16. The institute/ teachers use student centric methods, such as experiential learning, participative * learning and problem solving methodologies for enhancing learning experiences.

- 🔵 4 To a great extent
- 3 Moderate
- 2 Some what
- 🔵 1 Very little
- 🔵 0 Not at all

17. Teachers encourage you to participate in extracurricular activities. *

- 🔵 4 Strongly agree
- 🔘 3 Agree

2 – Neutral

- 🔘 1 Disagree
- 0 Strongly disagree

18. Efforts are made by the institute/ teachers to inculcate soft skills, life skills and employability * skills to make you ready for the world of work.

- 🔵 4 To a great extent
- 🔵 3 Moderate
- 2 Some what
- 🔵 1 Very little
- 🔵 0 Not at all

19. What percentage of teachers use ICT tools such as LCD projector, Multimedia, etc. while teaching.

*

- 🔵 4 Above 90%
- 3 70 89%
- 2 50 69%
- 0 1 30 49%
- 🔵 0 Below 29%

20. The overall quality of teaching-learning process in your institute is very good. *

- 🔵 3 Agree
- 🔵 2 Neutral
- 🔵 1 Disagree
- 🔵 0 Strongly disagree

21. Give three observation / suggestions to improve the overall teaching – learning experience in * your institution.

Nothing

This content is neither created nor endorsed by Google.



KTSP Mandal's Hutatma Rajguru Mahavidyalaya Rajgurunagar IQAC Student Satisfaction Survey Academic

Satisfaction Survey Year 2022-23

Email *

siddhishelar982@gmail.com

Guidelines for Students As per NAAC guideline, our college is conducting a Student Satisfaction Survey regarding Teaching – Learning and Evaluation, which will help to upgrade the quality in higher education. A student will have to respond to all the questions given in the following format with her/his sincere effort and thought. Her/his identity will not be revealed.

Please confirm this is the first and only time you answer this survey. *
• Yes
O No

Name *	
Siddhi subhash shelar	
Age *	
20	
Email *	
siddhishelar982@gmail.com	

Mobile No *

8623920636

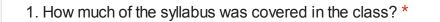
Gender *			
• Female			
O Male			
O Transgender			

What degree program are you pursuing now? *
a) Bachelor's
) Master's
O c) Other
What subject area are you currently pursuing? *
) a) Arts
b) Commerce
O c) Science
O d) B. Sc. Computer Science
) e) B. B. A. (BCA)

Criterion II – Teaching–Learning and Evaluation Student Satisfaction Survey on Teaching Learning Process

Instructions to fill the questionnaire

- All questions should be compulsorily attempted.
- Each question has five responses, choose the most appropriate one.
- The response to the qualitative question no. 21 is student's opportunity to give suggestions or improvements; she/he can also mention weaknesses of the institute here. (Kindly restrict your response to teaching learning process only)



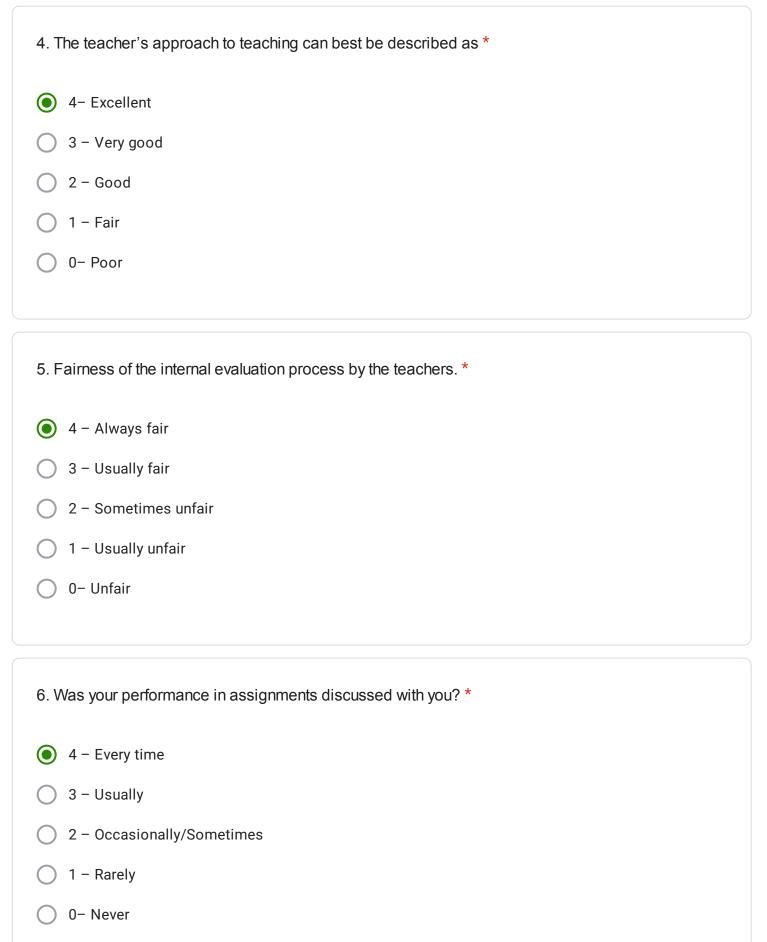
- 4 85 to 100%
- 🔵 3 70 to 84%
- 🔵 2 55 to 69%
- 1- 30 to 54%
- 🔵 0 –Below 30%

2. How well did the teachers prepare for the classes? *

- 4 Thoroughly
- 🔘 3 Satisfactorily
- 2 Poorly
- 1 Indifferently
- 🔵 0 Won't teach at all

3. How well were the teachers able to communicate? *

- 4 Always effective
- 3 Sometimes effective
- 2 Just satisfactorily
-) 1− Generally ineffective
-) 0– Very poor communication



*

7. The institute takes active interest in promoting internship, student exchange, field visit opportunities for students.

- 4 Regularly
- 🔵 3 Often
- 🔵 2 Sometimes
- 🔵 1 Rarely
-) 0- Never

8. The teaching and mentoring process in your institution facilitates you in cognitive, social and * emotional growth.

- 🔵 4 Significantly
- 3 Very well
- 2 Moderately
- 1 Marginally
- 🔵 0- Not at all

9. The institution provides multiple opportunities to learn and	grow.	*
---	-------	---

- 4 Strongly agree
- 🔵 3 Agree
- 🔵 2 Neutral
- 🔵 1 Disagree
- 🔵 0– Strongly disagree

10. Teachers inform you about your expected competencies, course outcomes and programme outcomes.

*

- 4 Every time
- 🔘 3 Usually
- 2- Occasionally/Sometimes
- 1 Rarely
- 0 Never

11. Your mentor does a necessary follow-up with an assigned task to you. *

- 4 Every time
- 🔵 3 Usually
- 2 Occasionally/Sometimes
- 🔵 1 Rarely
- 🔵 0 I don't have a mentor

12. The teachers illustrate the concepts through examples and applications. *

- 4 Every time
- 🔿 3 Usually
- 2 Occasionally/Sometimes
- 1 Rarely
- 🔵 0 Never

13. The teachers identify your strengths and encourage you with providing right level of challenges. *

- 4 Fully
- 🔵 3 Reasonably
- 🔵 2 Partially
- 🔵 1 Slightly
- 🔵 0– Unable to

14. Teachers are able to identify your weaknesses and help you to overcome them. *

- 4 Every time
- 🔵 3 Usually
- 2 Occasionally/Sometimes
- 🔵 1 Rarely
- 🔵 0 Never

15. The institution makes effort to engage students in the monitoring, review and continuous quality * improvement of the teaching learning process.

- 4 Strongly agree
- 🔘 3 Agree
- 2 Neutral
- 🔘 1 Disagree
- 0 Strongly disagree

16. The institute/ teachers use student centric methods, such as experiential learning, participative * learning and problem solving methodologies for enhancing learning experiences.

- 4 To a great extent
- 3 Moderate
- 2 Some what
- 🔵 1 Very little
- 🔵 0 Not at all

17. Teachers encourage you to participate in extracurricular activities. *

- 🔵 4 Strongly agree
- 🔘 3 Agree

2 – Neutral

- 🔘 1 Disagree
- 0 Strongly disagree

18. Efforts are made by the institute/ teachers to inculcate soft skills, life skills and employability * skills to make you ready for the world of work.

• 4 – To a great extent

- 3 Moderate
- 2 Some what
- 🔵 1 Very little
- 🔵 0 Not at all

19. What percentage of teachers use ICT tools such as LCD projector, Multimedia, etc. while teaching.

*

4 - Above 90%
3 - 70 - 89%
2 - 50 - 69%
1 - 30 - 49%
0 - Below 29%

20. The overall quality of teaching-learning process in your institute is very good. *

- 4 Strongly agree
- 🔵 3 Agree
- 2 Neutral
- 🔵 1 Disagree
- 🔵 0 Strongly disagree

21. Give three observation / suggestions to improve the overall teaching – learning experience in * your institution.

Chan

This content is neither created nor endorsed by Google.



KTSP Mandal's Hutatma Rajguru Mahavidyalaya Rajgurunagar IQAC Student Satisfaction Survey Academic

Satisfaction Survey Year 2022-23

Email *

arudesakshi23@gmail.com

Guidelines for Students As per NAAC guideline, our college is conducting a Student Satisfaction Survey regarding Teaching – Learning and Evaluation, which will help to upgrade the quality in higher education. A student will have to respond to all the questions given in the following format with her/his sincere effort and thought. Her/his identity will not be revealed.

Please confirm this is the first and only time you answer this survey. *
• Yes
O No

Name *			
Sakshi Vitthal A	rude	 	
Age *			
18		 	

Email *	
arudesakshi23@gmail.com	

Mobile No * 9175795021


Gender *		
• Female		
O Male		
O Transgender		

What degree program are you pursuing now? *
a) Bachelor's
) Master's
O c) Other
What subject area are you currently pursuing? *
) a) Arts
b) Commerce
O c) Science
O d) B. Sc. Computer Science
O e) B. B. A. (BCA)

Criterion II – Teaching–Learning and Evaluation Student Satisfaction Survey on Teaching Learning Process

Instructions to fill the questionnaire

- All questions should be compulsorily attempted.
- Each question has five responses, choose the most appropriate one.
- The response to the qualitative question no. 21 is student's opportunity to give suggestions or improvements; she/he can also mention weaknesses of the institute here. (Kindly restrict your response to teaching learning process only)




3. How well were the teachers able to communicate? *

• 4 – Always effective

1 - Indifferently

0 - Won't teach at all

- 3 Sometimes effective
- 2 Just satisfactorily
-) 1− Generally ineffective
-) 0– Very poor communication



*

7. The institute takes active interest in promoting internship, student exchange, field visit opportunities for students.

- 4 Regularly
- 🔵 3 Often
- 🔵 2 Sometimes
- 🔵 1 Rarely
-) 0- Never

8. The teaching and mentoring process in your institution facilitates you in cognitive, social and * emotional growth.

- 🔵 4 Significantly
- 🔘 3 Very well
- 2 Moderately
- 1 Marginally
- 🔵 0- Not at all

9. The institution provides multiple opportunities to learn and gr	ow. *
--	-------

- 4 Strongly agree
- 🔵 3 Agree
- 🔵 2 Neutral
- 🔵 1 Disagree
- 🔵 0– Strongly disagree

10. Teachers inform you about your expected competencies, course outcomes and programme outcomes.

*

- 4 Every time
- 🔘 3 Usually
- 2- Occasionally/Sometimes
- 1 Rarely
- 🔘 0- Never

11. Your mentor does a necessary follow-up with an assigned task to you. *

- 4 Every time
- 🔵 3 Usually
- 2 Occasionally/Sometimes
- 🔵 1 Rarely
- 🔵 0 I don't have a mentor

12. The teachers illustrate the concepts through examples and applications. *

- 4 Every time
- 🔵 3 Usually
- 2 Occasionally/Sometimes
- 1 Rarely
- 🔵 0 Never

13. The teachers identify your strengths and encourage you with providing right level of challenges. *

- 🔵 4 Fully
- 🔵 3 Reasonably
- 🔵 2 Partially
- 🔵 1 Slightly
- 🔵 0– Unable to

14. Teachers are able to identify your weaknesses and help you to overcome them. *

- 4 Every time
- 🔵 3 Usually
- 2 Occasionally/Sometimes
- 🔵 1 Rarely
- 🔵 0 Never

15. The institution makes effort to engage students in the monitoring, review and continuous quality * improvement of the teaching learning process.

- 4 Strongly agree
- 🔘 3 Agree
- 2 Neutral
- 🔘 1 Disagree
- 0 Strongly disagree

16. The institute/ teachers use student centric methods, such as experiential learning, participative * learning and problem solving methodologies for enhancing learning experiences.

- 🔵 4 To a great extent
- 🔵 3 Moderate
- 2 Some what
- 1 Very little
- 🔵 0 Not at all

17. Teachers encourage you to participate in extracurricular activities. *

- 🔵 4 Strongly agree
- 🔘 3 Agree

2 – Neutral

- 🔘 1 Disagree
- 🔘 0 Strongly disagree

18. Efforts are made by the institute/ teachers to inculcate soft skills, life skills and employability * skills to make you ready for the world of work.

• 4 – To a great extent

- 3 Moderate
- 2 Some what
- 🔵 1 Very little
- 🔵 0 Not at all

19. What percentage of teachers use ICT tools such as LCD projector, Multimedia, etc. while teaching.

*

4 - Above 90%
3 - 70 - 89%
2 - 50 - 69%
1 - 30 - 49%
0 - Below 29%

20. The overall quality of teaching-learning process in your institute is very good. *

- 4 Strongly agree
- 🔵 3 Agree
- 2 Neutral
- 🔵 1 Disagree
- 🔵 0 Strongly disagree

21. Give three observation / suggestions to improve the overall teaching – learning experience in * your institution.

No

This content is neither created nor endorsed by Google.



KTSP Mandal's Hutatma Rajguru Mahavidyalaya Rajgurunagar IQAC Student Satisfaction Survey Academic

Satisfaction Survey Year 2022-23

Email *

kborkar851@gmail.com

Guidelines for Students As per NAAC guideline, our college is conducting a Student Satisfaction Survey regarding Teaching – Learning and Evaluation, which will help to upgrade the quality in higher education. A student will have to respond to all the questions given in the following format with her/his sincere effort and thought. Her/his identity will not be revealed.

Please confirm this is the first and only time you answer this survey. *	
• Yes	
O No	

Name *	
Kiran satyavan borkar	
Age *	
19	
Email *	
kborkar851@gmail.com	

Mobile No * 8623870105

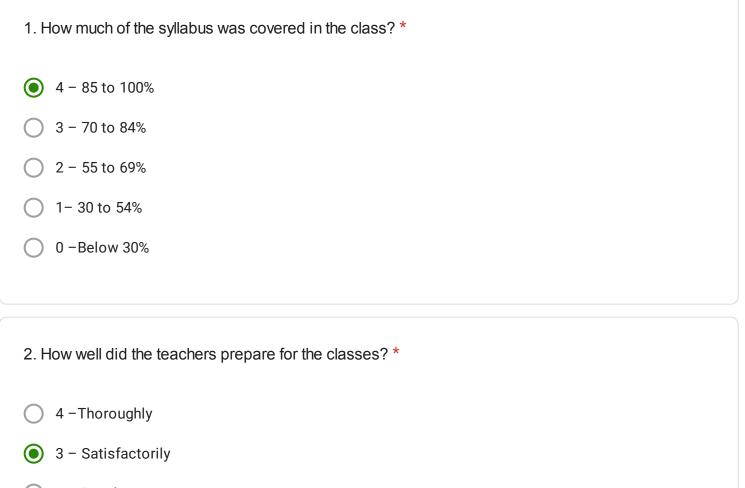
Gender *	
• Female	
O Male	
O Transgender	

What degree program are you pursuing now? *
a) Bachelor's
) Master's
O c) Other
What subject area are you currently pursuing? *
) a) Arts
b) Commerce
O c) Science
O d) B. Sc. Computer Science
) e) B. B. A. (BCA)

Criterion II – Teaching–Learning and Evaluation Student Satisfaction Survey on Teaching Learning Process

Instructions to fill the questionnaire


- All questions should be compulsorily attempted.
- Each question has five responses, choose the most appropriate one.
- The response to the qualitative question no. 21 is student's opportunity to give suggestions or improvements; she/he can also mention weaknesses of the institute here. (Kindly restrict your response to teaching learning process only)



- 2 Poorly
- 1 Indifferently
- 🔵 0 Won't teach at all

3. How well were the teachers able to communicate? *

- 4 Always effective
- 3 Sometimes effective
- 2 Just satisfactorily
-) 1− Generally ineffective
- 0 Very poor communication



*

7. The institute takes active interest in promoting internship, student exchange, field visit opportunities for students.

- 4 Regularly
- 🔵 3 Often
- 🔵 2 Sometimes
- 🔵 1 Rarely
-) 0- Never

8. The teaching and mentoring process in your institution facilitates you in cognitive, social and * emotional growth.

- 🔵 4 Significantly
- 3 Very well
- 2 Moderately
- 1 Marginally
- 🔵 0- Not at all

9. The institution provides multiple opportunities to learn and g

- 4 Strongly agree
- 🔵 3 Agree
- 🔵 2 Neutral
- 🔵 1 Disagree
- 🔵 0– Strongly disagree

10. Teachers inform you about your expected competencies, course outcomes and programme outcomes.

*

- 4 Every time
- 🔘 3 Usually
- 2- Occasionally/Sometimes
- 1 Rarely
- 🔘 0- Never

11. Your mentor does a necessary follow-up with an assigned task to you. *

- 4 Every time
- 🔵 3 Usually
- 2 Occasionally/Sometimes
- 🔵 1 Rarely
- 🔵 0 I don't have a mentor

12. The teachers illustrate the concepts through examples and applications. *

- 4 Every time
- 🔵 3 Usually
- 2 Occasionally/Sometimes
- 1 Rarely
- 🔵 0 Never

13. The teachers identify your strengths and encourage you with providing right level of challenges. *

- 🔵 4 Fully
- 🔵 3 Reasonably
- 🔵 2 Partially
- 🔵 1 Slightly
- 🔵 0– Unable to

- 14. Teachers are able to identify your weaknesses and help you to overcome them. *
- 4 Every time
- 🔵 3 Usually
- 2 Occasionally/Sometimes
- 🔵 1 Rarely
- 🔵 0 Never

15. The institution makes effort to engage students in the monitoring, review and continuous quality * improvement of the teaching learning process.

- 4 Strongly agree
- 🔘 3 Agree
- 2 Neutral
- 🔵 1 Disagree
- 0 Strongly disagree

16. The institute/ teachers use student centric methods, such as experiential learning, participative * learning and problem solving methodologies for enhancing learning experiences.

- 🔵 4 To a great extent
- 🔵 3 Moderate
- 2 Some what
- 1 Very little
- 🔵 0 Not at all

17. Teachers encourage you to participate in extracurricular activities. *

- 🔵 4 Strongly agree
- 🔘 3 Agree

2 – Neutral

- 1 Disagree
- 🔘 0 Strongly disagree

18. Efforts are made by the institute/ teachers to inculcate soft skills, life skills and employability * skills to make you ready for the world of work.

• 4 – To a great extent

- 3 Moderate
- 2 Some what
- 🔵 1 Very little
- 🔵 0 Not at all

19. What percentage of teachers use ICT tools such as LCD projector, Multimedia, etc. while teaching.

*

4 - Above 90%
3 - 70 - 89%
2 - 50 - 69%
1 - 30 - 49%
0 - Below 29%

20. The overall quality of teaching-learning process in your institute is very good. *

- 4 Strongly agree
- 🔵 3 Agree
- 2 Neutral
- 🔵 1 Disagree
- 🔵 0 Strongly disagree

21. Give three observation / suggestions to improve the overall teaching – learning experience in * your institution.

No

This content is neither created nor endorsed by Google.



KTSP Mandal's Hutatma Rajguru Mahavidyalaya Rajgurunagar IQAC Student Satisfaction Survey Academic

Satisfaction Survey Year 2022-23

Email *

kartikidhanwade29@gmail.com

Guidelines for Students As per NAAC guideline, our college is conducting a Student Satisfaction Survey regarding Teaching – Learning and Evaluation, which will help to upgrade the quality in higher education. A student will have to respond to all the questions given in the following format with her/his sincere effort and thought. Her/his identity will not be revealed.

Please confirm this is the first and only time you answer this survey. *	
• Yes	
O No	

Name *	
Kartiki bapu dhanawade	
Age *	
18	
Email *	
kartikidhanwade29@gmail.com	

Mobile No *

9822960789

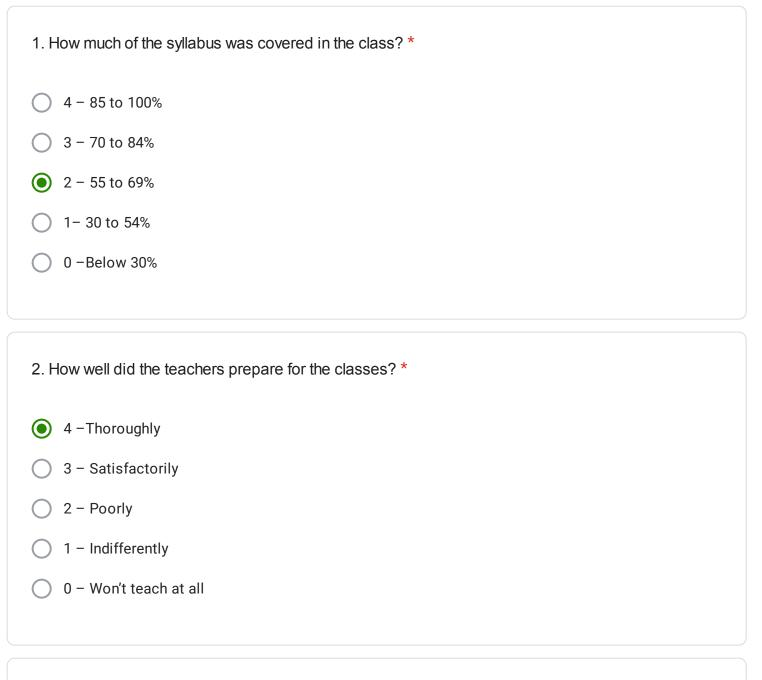
Gender *		
• Female		
O Male		
Transgender		

What degree program are you pursuing now? *
a) Bachelor's
) Master's
O c) Other
What subject area are you currently pursuing? *
) a) Arts
b) Commerce
O c) Science
O d) B. Sc. Computer Science
) e) B. B. A. (BCA)

Criterion II – Teaching–Learning and Evaluation Student Satisfaction Survey on Teaching Learning Process

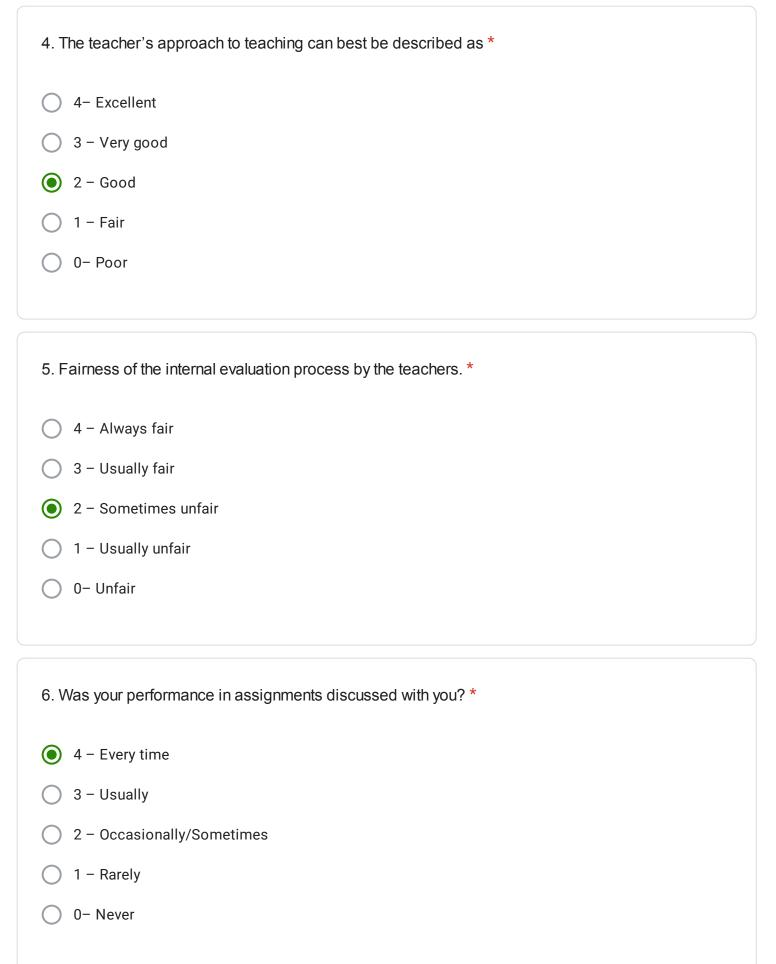
Instructions to fill the questionnaire

- All questions should be compulsorily attempted.
- Each question has five responses, choose the most appropriate one.
- The response to the qualitative question no. 21 is student's opportunity to give suggestions or improvements; she/he can also mention weaknesses of the institute here. (Kindly restrict your response to teaching learning process only)



3. How well were the teachers able to communicate? *

- 4 Always effective
- 3 Sometimes effective
- 2 Just satisfactorily
-) 1− Generally ineffective
-) 0– Very poor communication



*

7. The institute takes active interest in promoting internship, student exchange, field visit opportunities for students.

-) 4 Regularly
- 🔵 3 Often
- 🔵 2 Sometimes
- 🜔 1 Rarely
-) 0- Never

8. The teaching and mentoring process in your institution facilitates you in cognitive, social and * emotional growth.

- 4 Significantly
 3 Very well
- 2 Moderately
- 1 Marginally
- 🔵 0- Not at all

9. The institution provides multiple opportunities to learn and grow. *	
4 – Strongly agree	
O 3 – Agree	
2 – Neutral	
🔘 1 – Disagree	
O – Strongly disagree	
10. Teachers inform you about your expected competencies, course outcomes and programme * outcomes.	
To. Teachers mioning you about your expected competencies, course outcomes and programme	
outcomes.	
outcomes.	
 eachers morn you about your expected competencies, course outcomes and programme outcomes. 4 - Every time 3 - Usually 	

11. Your mentor does a necessary follow-up with an assigned task to you. *

- 4 Every time
- 🔵 3 Usually
- 2 Occasionally/Sometimes
- 🔵 1 Rarely
- 🔵 0 I don't have a mentor

12. The teachers illustrate the concepts through examples and applications. *

- 4 Every time
- 3 Usually
- 2 Occasionally/Sometimes
- 1– Rarely
- 🔘 0 Never

13. The teachers identify your strengths and encourage you with providing right level of challenges. *

- 🔵 4 Fully
- 🔵 3 Reasonably
- 🔵 2 Partially
- 🔵 1 Slightly
- 🔵 0– Unable to

14. Teachers are able to identify your weaknesses and help you to overcome them. *

- 🔵 4 Every time
- 🔵 3 Usually
- 2 Occasionally/Sometimes
- 🔵 1 Rarely
- 🔵 0 Never

15. The institution makes effort to engage students in the monitoring, review and continuous quality * improvement of the teaching learning process.

- 🔵 4 Strongly agree
- 🔘 3 Agree
- 2 Neutral
- 🔘 1 Disagree
- 0 Strongly disagree

16. The institute/ teachers use student centric methods, such as experiential learning, participative * learning and problem solving methodologies for enhancing learning experiences.

- 🔵 4 To a great extent
- 3 Moderate
- 2 Some what
- 🔵 1 Very little
- 🔵 0 Not at all

17. Teachers encourage you to participate in extracurricular activities. *

- 🔵 4 Strongly agree
- 🔘 3 Agree

2 – Neutral

- 🔘 1 Disagree
- 0 Strongly disagree

18. Efforts are made by the institute/ teachers to inculcate soft skills, life skills and employability * skills to make you ready for the world of work.

🔵 4 – To a great extent

- 3 Moderate
- 2 Some what
- 🔵 1 Very little
- 🔵 0 Not at all

19. What percentage of teachers use ICT tools such as LCD projector, Multimedia, etc. while teaching.

*

- 🔵 4 Above 90%
- 0 3 70 89%
- 2 50 69%
- 🔘 1 30 49%
- 🔵 0 Below 29%

20. The overall quality of teaching-learning process in your institute is very good. *

- 🔵 3 Agree
- 🔵 2 Neutral
- 🔵 1 Disagree
- 🔵 0 Strongly disagree

21. Give three observation / suggestions to improve the overall teaching – learning experience in * your institution.

Intership chahiye

This content is neither created nor endorsed by Google.



KTSP Mandal's Hutatma Rajguru Mahavidyalaya Rajgurunagar IQAC Student Satisfaction Survey Academic

Satisfaction Survey Year 2022-23

Email *

maheshbhalinge2002@gmail.com

Guidelines for Students As per NAAC guideline, our college is conducting a Student Satisfaction Survey regarding Teaching – Learning and Evaluation, which will help to upgrade the quality in higher education. A student will have to respond to all the questions given in the following format with her/his sincere effort and thought. Her/his identity will not be revealed.

Please confirm this is the first and only time you answer this survey. *	
• Yes	
O No	

Name *
Mahesh Govind Bhalinge
Age *
21

Email *

maheshbhalinge2002@gmail.com

Mobile No *

9370222107

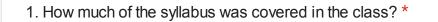
Gender *		
Female		
Male		
O Transgender		

What degree program are you pursuing now? *
a) Bachelor's
) Master's
O c) Other
What subject area are you currently pursuing? *
) a) Arts
b) Commerce
O c) Science
O d) B. Sc. Computer Science
) e) B. B. A. (BCA)

Criterion II – Teaching–Learning and Evaluation Student Satisfaction Survey on Teaching Learning Process

Instructions to fill the questionnaire

- All questions should be compulsorily attempted.
- Each question has five responses, choose the most appropriate one.
- The response to the qualitative question no. 21 is student's opportunity to give suggestions or improvements; she/he can also mention weaknesses of the institute here. (Kindly restrict your response to teaching learning process only)



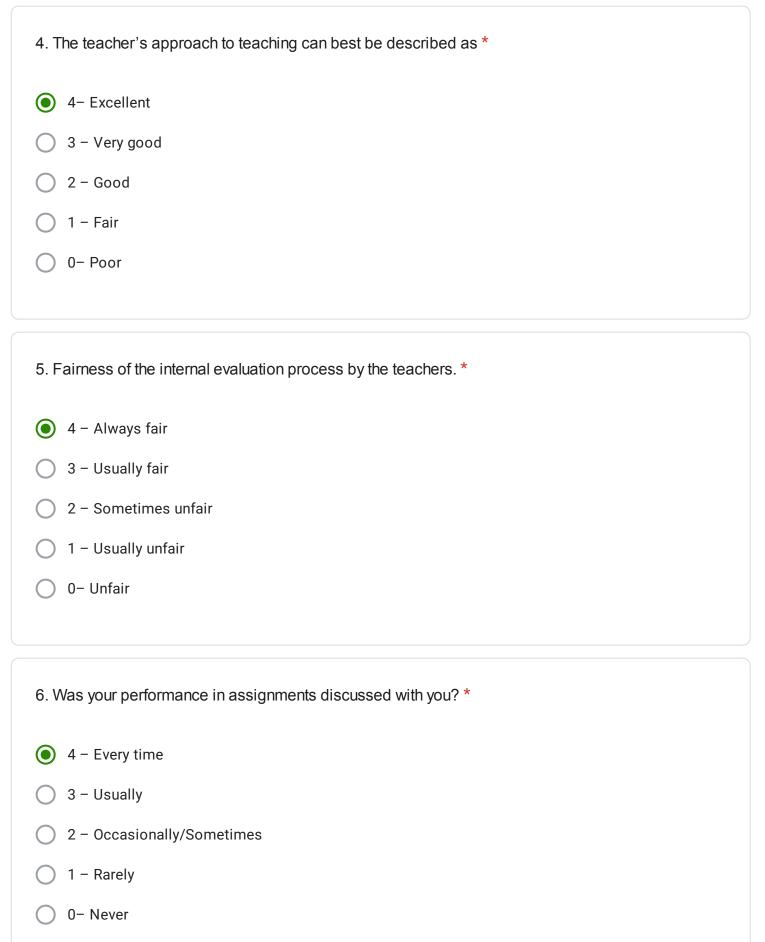
- 4 85 to 100%
- 🔵 3 70 to 84%
- 🔵 2 55 to 69%
- 1- 30 to 54%
- 🔵 0 –Below 30%

2. How well did the teachers prepare for the classes? *

- 4 Thoroughly
- 🔘 3 Satisfactorily
- 2 Poorly
- 1 Indifferently
- 🔵 0 Won't teach at all

3. How well were the teachers able to communicate? *

- 4 Always effective
- 3 Sometimes effective
- 2 Just satisfactorily
-) 1− Generally ineffective
- 0 Very poor communication



*

7. The institute takes active interest in promoting internship, student exchange, field visit opportunities for students.

- 4 Regularly
- 🔵 3 Often
- 🔵 2 Sometimes
- 🔵 1 Rarely
-) 0- Never

8. The teaching and mentoring process in your institution facilitates you in cognitive, social and * emotional growth.

- 4 Significantly
 3 Very well
 2 Moderately
 1 Marginally
- 🔿 0- Not at all

9. The institution provides multiple opportunities to learn and gr	ow. *
--	-------

- 4 Strongly agree
- 🔵 3 Agree
- 🔵 2 Neutral
- 🔵 1 Disagree
- 🔵 0– Strongly disagree

10. Teachers inform you about your expected competencies, course outcomes and programme outcomes.

*

- 4 Every time
- 🔘 3 Usually
- 2- Occasionally/Sometimes
- 1 Rarely
- O Never

11. Your mentor does a necessary follow-up with an assigned task to you. *

- 4 Every time
- 🔵 3 Usually
- 2 Occasionally/Sometimes
- 🔵 1 Rarely
- 🔵 0 I don't have a mentor

12. The teachers illustrate the concepts through examples and applications. *

- 4 Every time
- 🔿 3 Usually
- 2 Occasionally/Sometimes
- 1 Rarely
- 🔵 0 Never

13. The teachers identify your strengths and encourage you with providing right level of challenges. *

- 🔵 4 Fully
- 🔵 3 Reasonably
- 🔵 2 Partially
- 🔵 1 Slightly
- 🔵 0– Unable to

14. Teachers are able to identify your weaknesses and help you to overcome them. *

- 4 Every time
- 🔵 3 Usually
- 2 Occasionally/Sometimes
- 🔵 1 Rarely
- 🔵 0 Never

15. The institution makes effort to engage students in the monitoring, review and continuous quality * improvement of the teaching learning process.

- 4 Strongly agree
- 🔘 3 Agree
- 2 Neutral
- 🔘 1 Disagree
- 0 Strongly disagree

16. The institute/ teachers use student centric methods, such as experiential learning, participative * learning and problem solving methodologies for enhancing learning experiences.

- 4 To a great extent
- 3 Moderate
- 2 Some what
- 🔵 1 Very little
- 🔵 0 Not at all

17. Teachers encourage you to participate in extracurricular activities. *

- 4 Strongly agree
- 🔘 3 Agree

2 – Neutral

- 🔵 1 Disagree
- 🔘 0 Strongly disagree

18. Efforts are made by the institute/ teachers to inculcate soft skills, life skills and employability * skills to make you ready for the world of work.

• 4 – To a great extent

- 3 Moderate
- 2 Some what
- 🔵 1 Very little
- 🔵 0 Not at all

19. What percentage of teachers use ICT tools such as LCD projector, Multimedia, etc. while teaching.

*

4 - Above 90%
3 - 70 - 89%
2 - 50 - 69%
1 - 30 - 49%
0 - Below 29%

20. The overall quality of teaching-learning process in your institute is very good. *

- 4 Strongly agree
- 🔵 3 Agree
- 2 Neutral
- 🔵 1 Disagree
- 🔵 0 Strongly disagree

21. Give three observation / suggestions to improve the overall teaching – learning experience in * your institution.

No

This content is neither created nor endorsed by Google.



KTSP Mandal's Hutatma Rajguru Mahavidyalaya Rajgurunagar IQAC Student Satisfaction Survey Academic

Satisfaction Survey Year 2022-23

Email *

uttammethal@gmail.com

Guidelines for Students As per NAAC guideline, our college is conducting a Student Satisfaction Survey regarding Teaching – Learning and Evaluation, which will help to upgrade the quality in higher education. A student will have to respond to all the questions given in the following format with her/his sincere effort and thought. Her/his identity will not be revealed.

Please confirm this is the first and only time you answer this survey. *	
• Yes	
O No	

Name *
METHAL UTTAM LAHU
Age *
19
Email *
Uttammethal@gmail.com
Mobile No *
8080710138
Gender *
O Female
Male

Transgender

What degree program are you pursuing now? *
a) Bachelor's
) Master's
O c) Other
What subject area are you currently pursuing? *
) a) Arts
b) Commerce
O c) Science
O d) B. Sc. Computer Science
O e) B. B. A. (BCA)

Criterion II – Teaching–Learning and Evaluation Student Satisfaction Survey on Teaching Learning Process

Instructions to fill the questionnaire

- All questions should be compulsorily attempted.
- Each question has five responses, choose the most appropriate one.
- The response to the qualitative question no. 21 is student's opportunity to give suggestions or improvements; she/he can also mention weaknesses of the institute here. (Kindly restrict your response to teaching learning process only)

1. How much of the syllabus was covered in the class? *

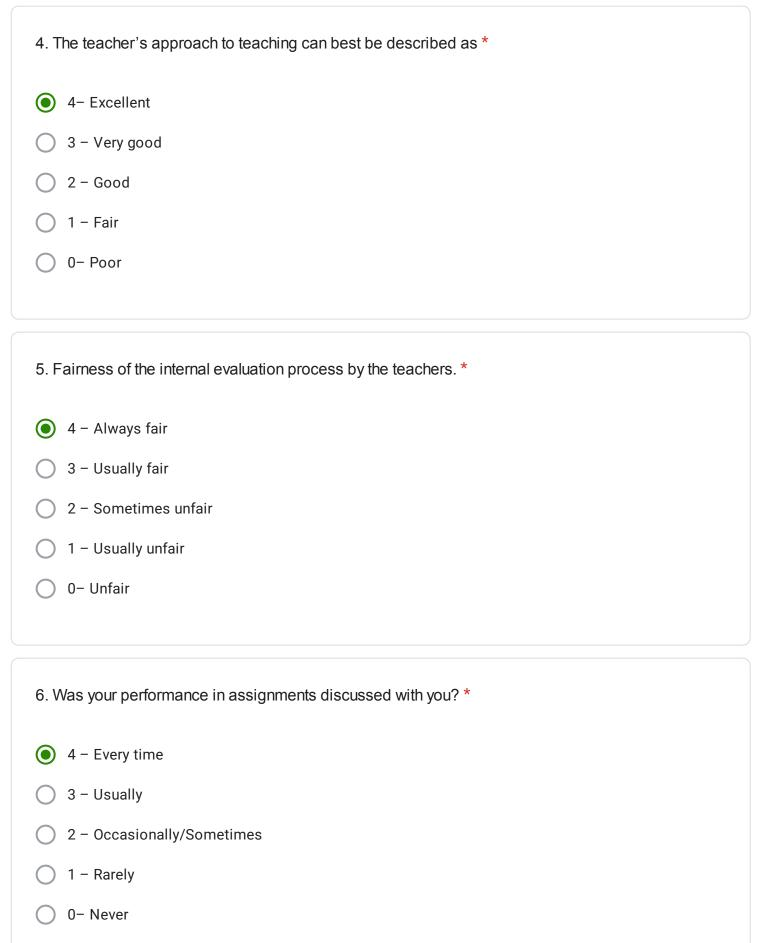
- 4 85 to 100%
- 🔵 3 70 to 84%
- 🔵 2 55 to 69%
- 1- 30 to 54%
- 🔵 0 –Below 30%

2. How well did the teachers prepare for the classes? *

- 4 Thoroughly
- 🔘 3 Satisfactorily
- 🔵 2 Poorly
- 1 Indifferently
- 🔵 0 Won't teach at all

3. How well were the teachers able to communicate? *

- 4 Always effective
- 3 Sometimes effective
- 2 Just satisfactorily
-) 1− Generally ineffective
-) 0– Very poor communication



*

7. The institute takes active interest in promoting internship, student exchange, field visit opportunities for students.

- 4 Regularly
- 🔵 3 Often
- 🔵 2 Sometimes
- 🔵 1 Rarely
-) 0- Never

8. The teaching and mentoring process in your institution facilitates you in cognitive, social and * emotional growth.

- 4 Significantly
 3 Very well
 2 Moderately
 1 Marginally
- 🔿 0- Not at all

9. The institution provides multiple opportunities to learn and	grow.	×
---	-------	---

- 4 Strongly agree
- 🔵 3 Agree
- 🔵 2 Neutral
- 🔵 1 Disagree
- 🔵 0– Strongly disagree

10. Teachers inform you about your expected competencies, course outcomes and programme outcomes.

*

- 4 Every time
- 🔘 3 Usually
- 2- Occasionally/Sometimes
- 1 Rarely
- 0 Never

11. Your mentor does a necessary follow-up with an assigned task to you. *

- 4 Every time
- 🔵 3 Usually
- 2 Occasionally/Sometimes
- 🔵 1 Rarely
- 🔵 0 I don't have a mentor

12. The teachers illustrate the concepts through examples and applications. *

- 4 Every time
- 🔿 3 Usually
- 2 Occasionally/Sometimes
- 1 Rarely
- 🔵 0 Never

13. The teachers identify your strengths and encourage you with providing right level of challenges. *

- 🔵 4 Fully
- 🔵 3 Reasonably
- 🔵 2 Partially
- 🔵 1 Slightly
- 🔵 0– Unable to

- 14. Teachers are able to identify your weaknesses and help you to overcome them. *
- 4 Every time
- 🔵 3 Usually
- 2 Occasionally/Sometimes
- 🔵 1 Rarely
- 🔵 0 Never

15. The institution makes effort to engage students in the monitoring, review and continuous quality * improvement of the teaching learning process.

- 4 Strongly agree
- 🔘 3 Agree
- 2 Neutral
- 🔵 1 Disagree
- 0 Strongly disagree

16. The institute/ teachers use student centric methods, such as experiential learning, participative * learning and problem solving methodologies for enhancing learning experiences.

- 4 To a great extent
- 3 Moderate
- 2 Some what
- 1 Very little
- 🔵 0 Not at all

17. Teachers encourage you to participate in extracurricular activities. *

- 🔵 4 Strongly agree
- 🔘 3 Agree

2 – Neutral

- 🔘 1 Disagree
- 🔘 0 Strongly disagree

*

18. Efforts are made by the institute/ teachers to inculcate soft skills, life skills and employability * skills to make you ready for the world of work.

• 4 – To a great extent

- 3 Moderate
- 2 Some what
- 🔵 1 Very little
- 🔵 0 Not at all

19. What percentage of teachers use ICT tools such as LCD projector, Multimedia, etc. while teaching.

4 - Above 90%
3 - 70 - 89%
2 - 50 - 69%
1 - 30 - 49%
0 - Below 29%

20. The overall quality of teaching-learning process in your institute is very good. *

- 4 Strongly agree
- 🔵 3 Agree
- 2 Neutral
- 🔵 1 Disagree
- 🔵 0 Strongly disagree

21. Give three observation / suggestions to improve the overall teaching – learning experience in * your institution.

No

This content is neither created nor endorsed by Google.



KTSP Mandal's Hutatma Rajguru Mahavidyalaya Rajgurunagar IQAC Student Satisfaction Survey Academic

Satisfaction Survey Year 2022-23

Email *

dekhanesiddhant@gmail.com

Guidelines for Students As per NAAC guideline, our college is conducting a Student Satisfaction Survey regarding Teaching – Learning and Evaluation, which will help to upgrade the quality in higher education. A student will have to respond to all the questions given in the following format with her/his sincere effort and thought. Her/his identity will not be revealed.

Please confirm this is the first and only time you answer this survey. *
• Yes
O No

Name *	
Siddhant Sanjay dekhane	
Age *	
19	
Email *	
dekhanesiddhant@gmail.com	
Mobile No *	
9970234934	

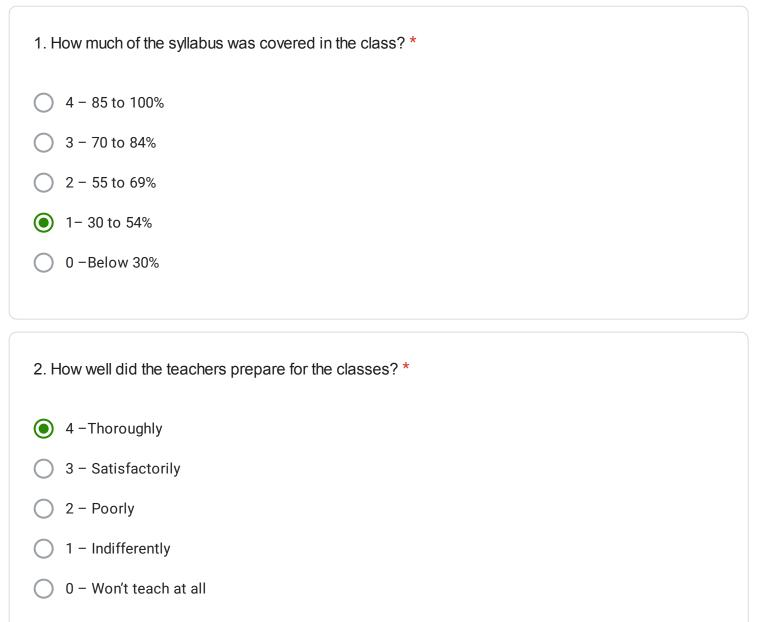
Gender *	
O Female	
Male	
O Transgender	

What degree program are you pursuing now? *
a) Bachelor's
) Master's
O c) Other
What subject area are you currently pursuing? *
) a) Arts
b) Commerce
O c) Science
O d) B. Sc. Computer Science
) e) B. B. A. (BCA)

Criterion II – Teaching–Learning and Evaluation Student Satisfaction Survey on Teaching Learning Process

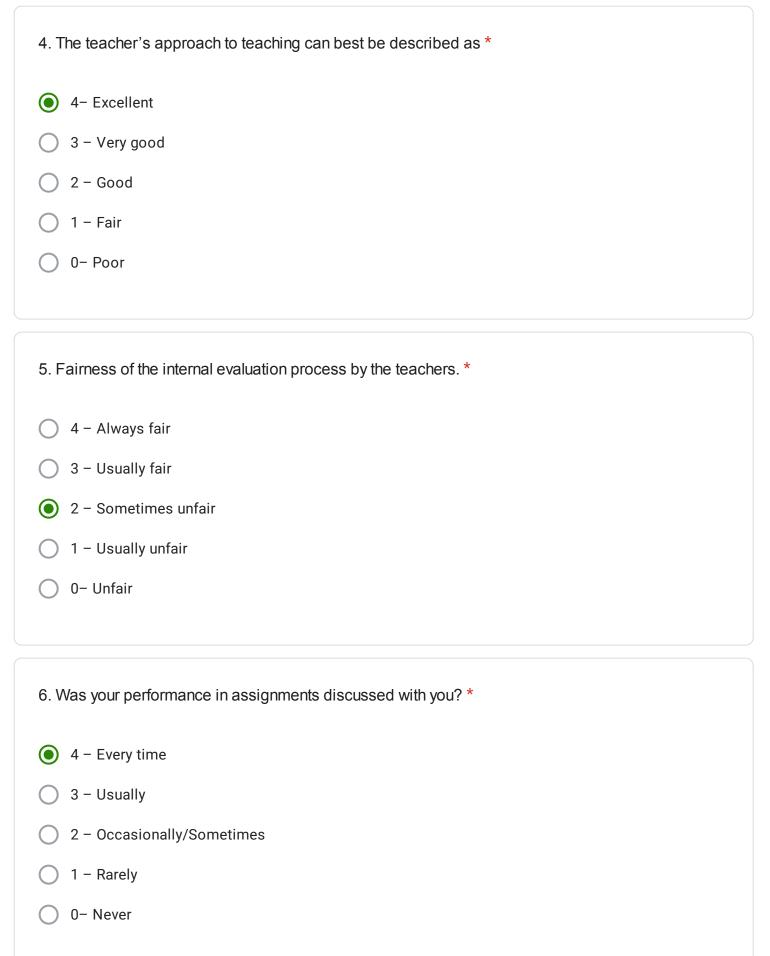
Instructions to fill the questionnaire

- All questions should be compulsorily attempted.
- Each question has five responses, choose the most appropriate one.
- The response to the qualitative question no. 21 is student's opportunity to give suggestions or improvements; she/he can also mention weaknesses of the institute here. (Kindly restrict your response to teaching learning process only)



3. How well were the teachers able to communicate? *

- 4 Always effective
- 3 Sometimes effective
- 2 Just satisfactorily
-) 1− Generally ineffective
- 0 Very poor communication



*

7. The institute takes active interest in promoting internship, student exchange, field visit opportunities for students.

- 4 Regularly
- 🔵 3 Often
- 🔵 2 Sometimes
-) 1 Rarely
-) 0- Never

8. The teaching and mentoring process in your institution facilitates you in cognitive, social and * emotional growth.

- 🔵 4 Significantly
- 🔘 3 Very well
- 2 Moderately
- 1 Marginally
- 🔵 0– Not at all

9. TI	ne institutio	n provides	multiple	opportunities	to learn	and grow. *
-------	---------------	------------	----------	---------------	----------	-------------

- 🔵 4 Strongly agree
- 🔵 3 Agree
- 🔵 2 Neutral
- 🔵 1 Disagree
- 🔵 0– Strongly disagree

10. Teachers inform you about your expected competencies, course outcomes and programme outcomes.

*

- 4 Every time
- 🔘 3 Usually
- 2- Occasionally/Sometimes
- 1 Rarely
- O Never

11. Your mentor does a necessary follow-up with an assigned task to you. *

- 4 Every time
- 🔵 3 Usually
- 2 Occasionally/Sometimes
- 🔵 1 Rarely
- 🔵 0 I don't have a mentor

12. The teachers illustrate the concepts through examples and applications. *

- 4 Every time
- 🔿 3 Usually
- 2 Occasionally/Sometimes
- 1 Rarely
- 🔵 0 Never

13. The teachers identify your strengths and encourage you with providing right level of challenges. *

- 🔵 4 Fully
- 🔵 3 Reasonably
- 🔵 2 Partially
- 🔵 1 Slightly
- 🔵 0– Unable to

- 14. Teachers are able to identify your weaknesses and help you to overcome them. *
- 4 Every time
- 🔵 3 Usually
- 2 Occasionally/Sometimes
- 🔵 1 Rarely
- 🔵 0 Never

15. The institution makes effort to engage students in the monitoring, review and continuous quality * improvement of the teaching learning process.

- 🔵 4 Strongly agree
- 🔘 3 Agree
- 2 Neutral
- 1 Disagree
- 0 Strongly disagree

16. The institute/ teachers use student centric methods, such as experiential learning, participative * learning and problem solving methodologies for enhancing learning experiences.

- 🔵 4 To a great extent
- 3 Moderate
- 2 Some what
- 🔵 1 Very little
- 🔵 0 Not at all

17. Teachers encourage you to participate in extracurricular activities. *

- 🔵 4 Strongly agree
- 🔘 3 Agree

2 – Neutral

- 🔘 1 Disagree
- 0 Strongly disagree

18. Efforts are made by the institute/ teachers to inculcate soft skills, life skills and employability * skills to make you ready for the world of work.

🔵 4 – To a great extent

- 3 Moderate
- 2 Some what
- 🔵 1 Very little
- 🔵 0 Not at all

19. What percentage of teachers use ICT tools such as LCD projector, Multimedia, etc. while teaching.

*

4 - Above 90%
3 - 70 - 89%
2 - 50 - 69%

0 - Below 29%

1 - 30 - 49%

20. The overall quality of teaching-learning process in your institute is very good. *

4 - Strongly agree
3 - Agree
2 - Neutral
1 - Disagree
0 - Strongly disagree

21. Give three observation / suggestions to improve the overall teaching – learning experience in * your institution.

This content is neither created nor endorsed by Google.



KTSP Mandal's Hutatma Rajguru Mahavidyalaya Rajgurunagar IQAC Student Satisfaction Survey Academic

Satisfaction Survey Year 2022-23

Email *

rohitwaykar5533@gaiml.com

Guidelines for Students As per NAAC guideline, our college is conducting a Student Satisfaction Survey regarding Teaching – Learning and Evaluation, which will help to upgrade the quality in higher education. A student will have to respond to all the questions given in the following format with her/his sincere effort and thought. Her/his identity will not be revealed.

Please confirm this is the first and only time you answer this survey. *	
• Yes	
O No	

Name *	
Rohit ramdas waykar	
Age *	
19	

Email *

rohitwaykar5533@gmail.com

Mobile No *

7972928722

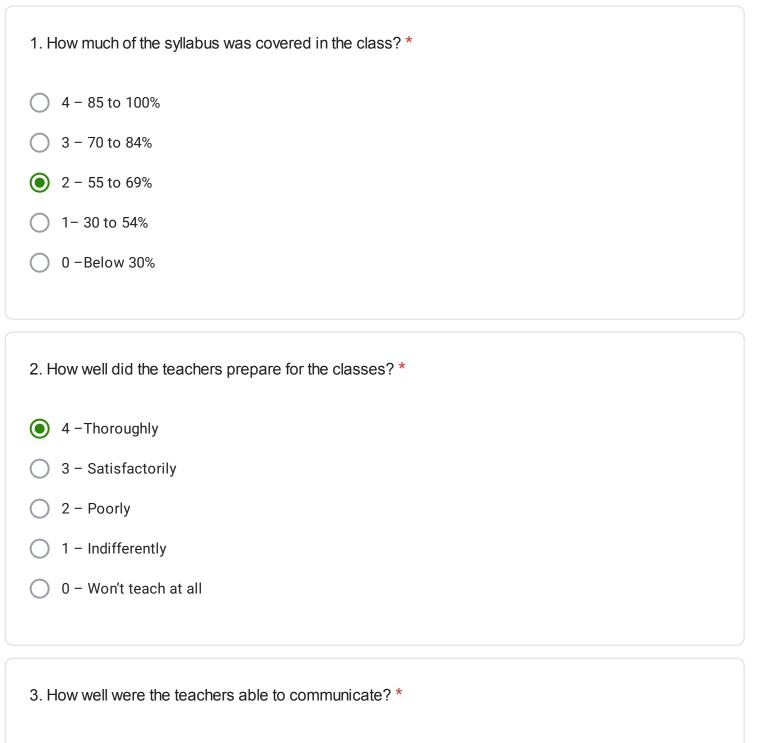
Gender *		
O Female		
Male		
O Transgender		

What degree program are you pursuing now? *
a) Bachelor's
) Master's
O c) Other
What subject area are you currently pursuing? *
) a) Arts
b) Commerce
O c) Science
O d) B. Sc. Computer Science
) e) B. B. A. (BCA)

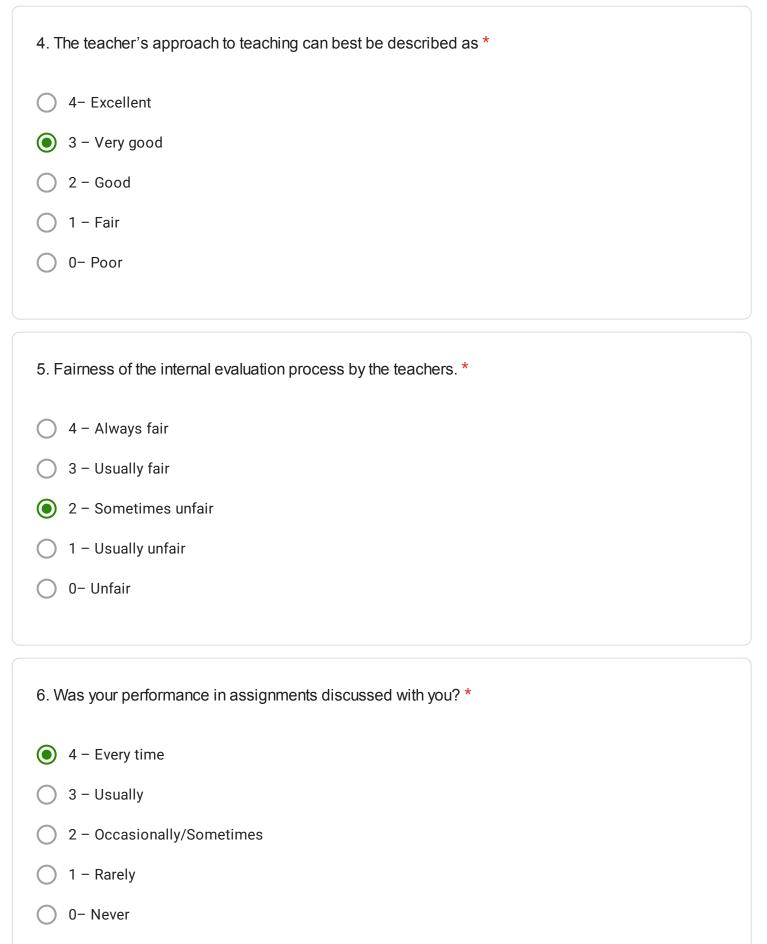
Criterion II – Teaching–Learning and Evaluation Student Satisfaction Survey on Teaching Learning Process

Instructions to fill the questionnaire

- All questions should be compulsorily attempted.
- Each question has five responses, choose the most appropriate one.
- The response to the qualitative question no. 21 is student's opportunity to give suggestions or improvements; she/he can also mention weaknesses of the institute here. (Kindly restrict your response to teaching learning process only)



- 4 Always effective
- 3 Sometimes effective
- 2 Just satisfactorily
-) 1− Generally ineffective
-) 0– Very poor communication



*

7. The institute takes active interest in promoting internship, student exchange, field visit opportunities for students.

-) 4 Regularly
- 🔵 3 Often
- 2 Sometimes
- 🔵 1 Rarely
-) 0- Never

8. The teaching and mentoring process in your institution facilitates you in cognitive, social and * emotional growth.

- 4 Significantly
 3 Very well
 2 Moderately
 1 Marginally
- 🔵 0– Not at all

9.	The institution	provides	multiple	opportunities	to	learn and	grow.	*
----	-----------------	----------	----------	---------------	----	-----------	-------	---

-) 4 Strongly agree
- 🔵 3 Agree
- 🔵 2 Neutral
- 🔵 1 Disagree
-) 0– Strongly disagree

10. Teachers inform you about your expected competencies, course outcomes and programme outcomes.

*

- 4 Every time
- 🔘 3 Usually
- 2- Occasionally/Sometimes
- 1 Rarely
- O Never



- 🔵 4 Every time
- 🔘 3 Usually
- 2 Occasionally/Sometimes
- 🔵 1 Rarely
- 🔵 0 I don't have a mentor

12. The teachers illustrate the concepts through examples and applications. *

- 🔵 4 Every time
- 🔘 3 Usually
- 2 Occasionally/Sometimes
- 1– Rarely
- 🔵 0 Never

13. The teachers identify your strengths and encourage you with providing right level of challenges. *

- 🔵 4 Fully
- 🔵 3 Reasonably
- 🔵 2 Partially
- 🔵 1 Slightly
- 🔵 0– Unable to

- 14. Teachers are able to identify your weaknesses and help you to overcome them. *
- 4 Every time
- 🔵 3 Usually
- 2 Occasionally/Sometimes
- 🔵 1 Rarely
- 🔵 0 Never

15. The institution makes effort to engage students in the monitoring, review and continuous quality * improvement of the teaching learning process.

- 4 Strongly agree
- 🔘 3 Agree
- 2 Neutral
- 1 Disagree
- 0 Strongly disagree

16. The institute/ teachers use student centric methods, such as experiential learning, participative * learning and problem solving methodologies for enhancing learning experiences.

- 🔵 4 To a great extent
- 3 Moderate
- 2 Some what
- 🔵 1 Very little
- 🔵 0 Not at all

17. Teachers encourage you to participate in extracurricular activities. *

- 🔵 4 Strongly agree
- 🔘 3 Agree

2 – Neutral

- 🔘 1 Disagree
- 0 Strongly disagree

18. Efforts are made by the institute/ teachers to inculcate soft skills, life skills and employability * skills to make you ready for the world of work.

🔵 4 – To a great extent

- 3 Moderate
- 2 Some what
- 🔵 1 Very little
- 🔵 0 Not at all

19. What percentage of teachers use ICT tools such as LCD projector, Multimedia, etc. while teaching.

*

4 - Above 90%
3 - 70 - 89%
2 - 50 - 69%

0 - Below 29%

1 - 30 - 49%

20. The overall quality of teaching-learning process in your institute is very good.*
4 - Strongly agree
3 - Agree
2 - Neutral
1 - Disagree
0 - Strongly disagree

21. Give three observation / suggestions to improve the overall teaching – learning experience in * your institution.

This content is neither created nor endorsed by Google.



KTSP Mandal's Hutatma Rajguru Mahavidyalaya Rajgurunagar IQAC Student Satisfaction Survey Academic

Satisfaction Survey Year 2022-23

Email *

sanketrode4747@gmail.com

Guidelines for Students As per NAAC guideline, our college is conducting a Student Satisfaction Survey regarding Teaching – Learning and Evaluation, which will help to upgrade the quality in higher education. A student will have to respond to all the questions given in the following format with her/his sincere effort and thought. Her/his identity will not be revealed.

Please confirm this is the first and only time you answer this survey. *
• Yes
O No

Name *		
Sanket Ganesh Rode	 	
Age *		
18		

sanketrode4747@gmail.com	

Mobile No *

Email *

8857020649

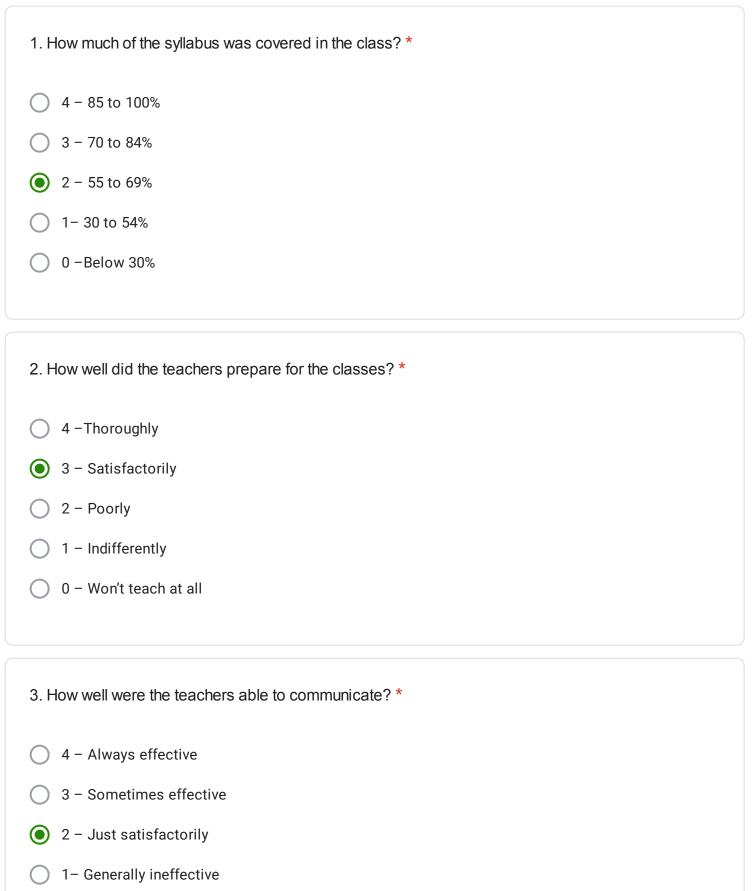
Gender *		
O Female		
Male		
O Transgender		

What degree program are you pursuing now? *
a) Bachelor's
) Master's
O c) Other
What subject area are you currently pursuing? *
) a) Arts
b) Commerce
O c) Science
O d) B. Sc. Computer Science
O e) B. B. A. (BCA)

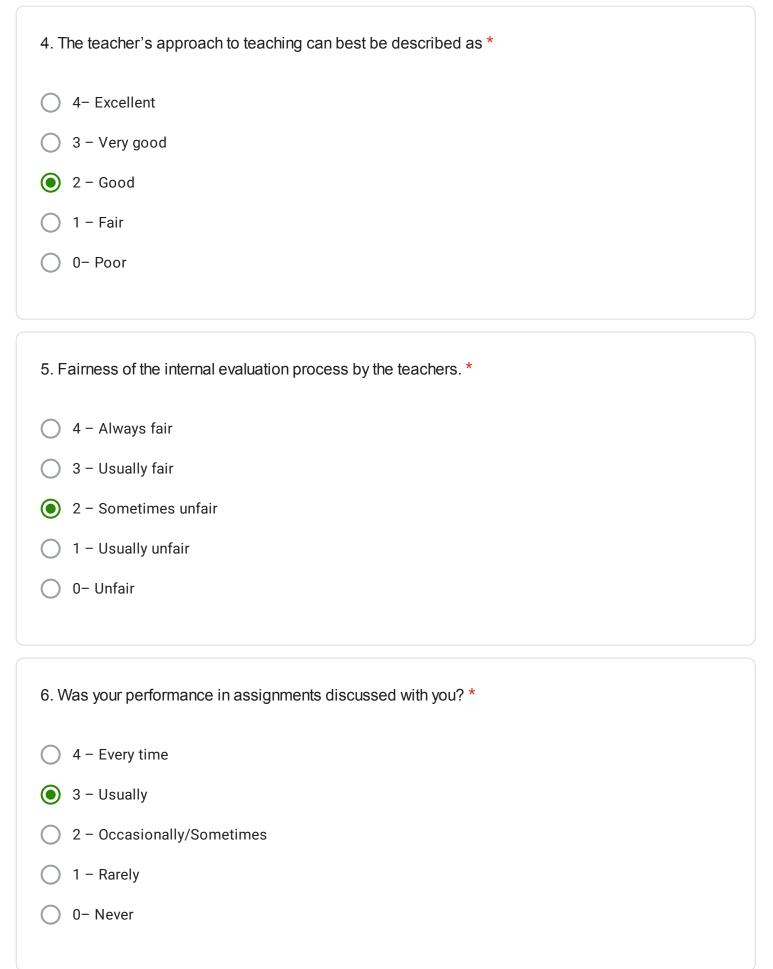
Criterion II – Teaching–Learning and Evaluation Student Satisfaction Survey on Teaching Learning Process

Instructions to fill the questionnaire

- All questions should be compulsorily attempted.
- Each question has five responses, choose the most appropriate one.
- The response to the qualitative question no. 21 is student's opportunity to give suggestions or improvements; she/he can also mention weaknesses of the institute here. (Kindly restrict your response to teaching learning process only)



0 – Very poor communication



*

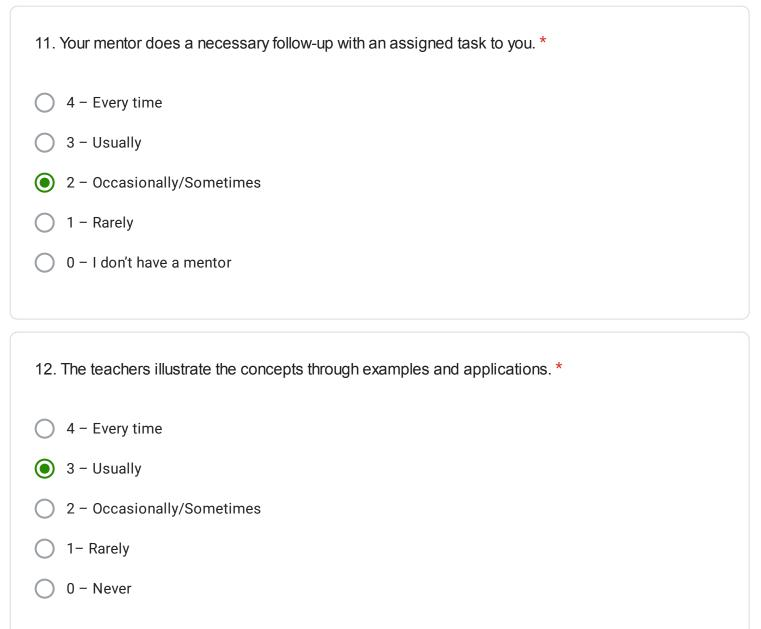
7. The institute takes active interest in promoting internship, student exchange, field visit opportunities for students.

-) 4 Regularly
- 🔵 3 Often
- 🔵 2 Sometimes
-) 1 Rarely
-) 0- Never

8. The teaching and mentoring process in your institution facilitates you in cognitive, social and * emotional growth.

- 4 Significantly
- 🔵 3 Very well
- 2 Moderately
- 1 Marginally
- 🔵 0– Not at all

9. The institution provides multiple opportunities to learn and grow. *
4 – Strongly agree
🔘 3 – Agree
2 – Neutral
🔘 1 – Disagree
○ 0- Strongly disagree
10. Teachers inform you about your expected competencies, course outcomes and programme * outcomes.
outcomes.
O 4 – Every time
 outcomes. 4 - Every time 3 - Usually
 outcomes. 4 - Every time 3 - Usually 2- Occasionally/Sometimes



13. The teachers identify your strengths and encourage you with providing right level of challenges. *

- 4 Fully
- 🔵 3 Reasonably
- 🔵 2 Partially
- 🔵 1 Slightly
- 🔵 0– Unable to

14. Teachers are able to identify your weaknesses and help you to overcome them. *

- 🔵 4 Every time
- 🔵 3 Usually
- 2 Occasionally/Sometimes
- 🔵 1 Rarely
- 🔵 0 Never

15. The institution makes effort to engage students in the monitoring, review and continuous quality * improvement of the teaching learning process.

- 🔵 4 Strongly agree
- 🔵 3 Agree
- 🔘 2 Neutral
- 🔘 1 Disagree
- 0 Strongly disagree

16. The institute/ teachers use student centric methods, such as experiential learning, participative * learning and problem solving methodologies for enhancing learning experiences.

- 🔵 4 To a great extent
- 3 Moderate
- 2 Some what
- 🔵 1 Very little
- 🔵 0 Not at all

17. Teachers encourage you to participate in extracurricular activities. *

- 🔵 4 Strongly agree
- 🔘 3 Agree

2 – Neutral

- 🔘 1 Disagree
- 🔘 0 Strongly disagree

18. Efforts are made by the institute/ teachers to inculcate soft skills, life skills and employability * skills to make you ready for the world of work.

🔵 4 – To a great extent

- 3 Moderate
- 2 Some what
- 🔵 1 Very little
- 🔵 0 Not at all

19. What percentage of teachers use ICT tools such as LCD projector, Multimedia, etc. while teaching.

*

- 4 Above 90%
 3 70 89%
 2 50 69%
- 0 1 30 49%

🔵 0 – Below 29%

20. The overall quality of teaching-learning process in your institute is very good. *

- 🔵 3 Agree
- 🔵 2 Neutral
- 🔵 1 Disagree
- 🔵 0 Strongly disagree

21. Give three observation / suggestions to improve the overall teaching – learning experience in * your institution.

To understand students problem.

This content is neither created nor endorsed by Google.



KTSP Mandal's Hutatma Rajguru Mahavidyalaya Rajgurunagar IQAC Student Satisfaction Survey Academic

Satisfaction Survey Year 2022-23

Email *

ketanshinde12320@gmail.com

Guidelines for Students As per NAAC guideline, our college is conducting a Student Satisfaction Survey regarding Teaching – Learning and Evaluation, which will help to upgrade the quality in higher education. A student will have to respond to all the questions given in the following format with her/his sincere effort and thought. Her/his identity will not be revealed.

Please confirm this is the first and only time you answer this survey. *
• Yes
O No

Name *
Ketan raju shinde
Age *
19

Email *

ketanshinde12320@gmail.com

Mobile No *

8975595662

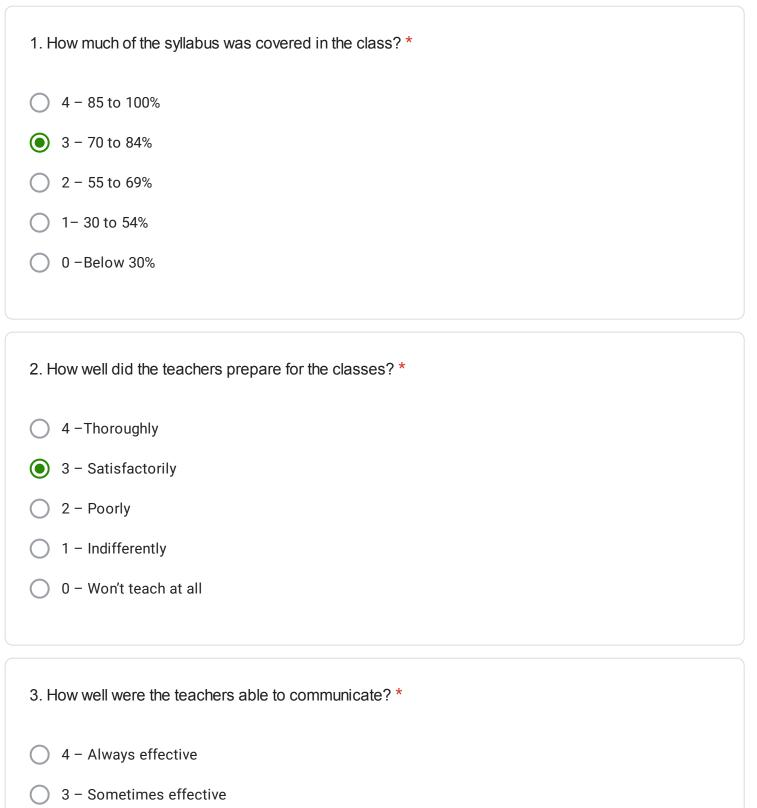
Gender *		
O Female		
Male		
O Transgender		

What degree program are you pursuing now? *
a) Bachelor's
) Master's
O c) Other
What subject area are you currently pursuing? *
 a) Arts
O b) Commerce
O c) Science
O d) B. Sc. Computer Science
) e) B. B. A. (BCA)

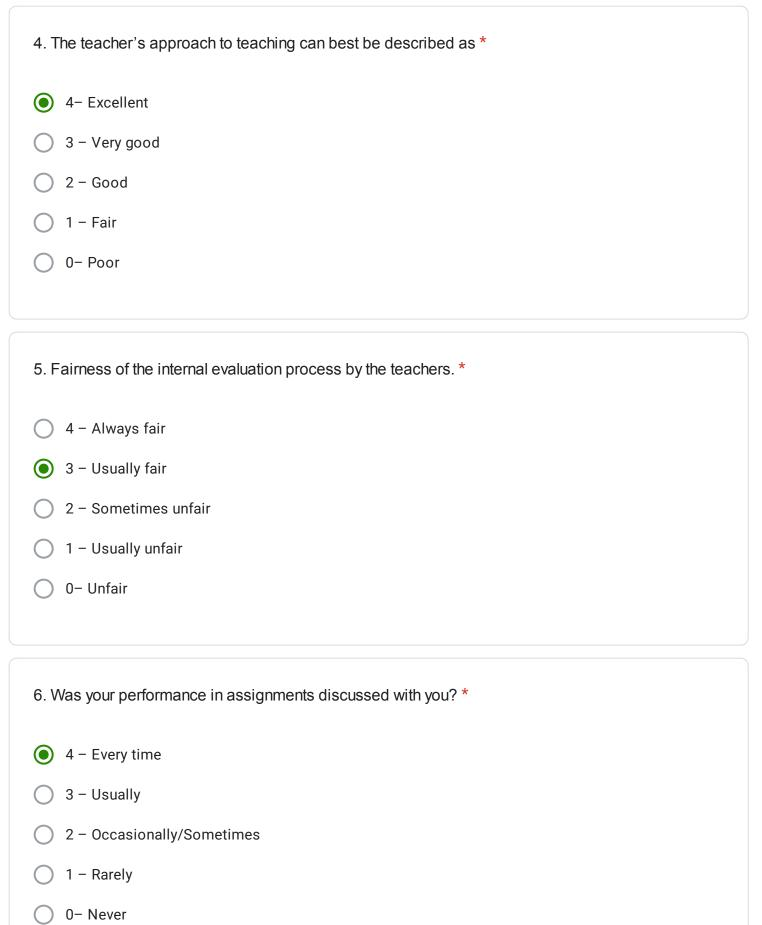
Criterion II – Teaching–Learning and Evaluation Student Satisfaction Survey on Teaching Learning Process

Instructions to fill the questionnaire

- All questions should be compulsorily attempted.
- Each question has five responses, choose the most appropriate one.
- The response to the qualitative question no. 21 is student's opportunity to give suggestions or improvements; she/he can also mention weaknesses of the institute here. (Kindly restrict your response to teaching learning process only)



- 2 Just satisfactorily
-) 1− Generally ineffective
- 0 Very poor communication



*

7. The institute takes active interest in promoting internship, student exchange, field visit opportunities for students.

-) 4 Regularly
- 🖲 3 Often
- 🔵 2 Sometimes
- 🔵 1 Rarely
-) 0- Never

8. The teaching and mentoring process in your institution facilitates you in cognitive, social and * emotional growth.

- 4 Significantly
 3 Very well
 2 Moderately
 1 Marginally
 - 🔵 0– Not at all

9. The institution provides multiple opportunities to learn and gro

- 🔵 4 Strongly agree
- 🔵 3 Agree
- 🔵 2 Neutral
- 🔵 1 Disagree
-) 0– Strongly disagree

10. Teachers inform you about your expected competencies, course outcomes and programme outcomes.

*

- 4 Every time
- 🔘 3 Usually
- 2- Occasionally/Sometimes
- 1 Rarely
- O Never



- 4 Every time
- 🔵 3 Usually
- 2 Occasionally/Sometimes
- 🔵 1 Rarely
- 🔵 0 I don't have a mentor

12. The teachers illustrate the concepts through examples and applications. *

- 🔵 4 Every time
- 🔘 3 Usually
- 2 Occasionally/Sometimes
- 1– Rarely
- 🔵 0 Never

13. The teachers identify your strengths and encourage you with providing right level of challenges. *

- 🔵 4 Fully
- 🔵 3 Reasonably
- 🔵 2 Partially
- 🔵 1 Slightly
- 🔵 0– Unable to

14. Teachers are able to identify your weaknesses and help you to overcome them. *

- 4 Every time
- 🔵 3 Usually
- 2 Occasionally/Sometimes
- 🔵 1 Rarely
- 🔵 0 Never

15. The institution makes effort to engage students in the monitoring, review and continuous quality * improvement of the teaching learning process.

- 🔵 4 Strongly agree
- 🔘 3 Agree
- 2 Neutral
- 🔵 1 Disagree
- 0 Strongly disagree

16. The institute/ teachers use student centric methods, such as experiential learning, participative * learning and problem solving methodologies for enhancing learning experiences.

- 🔵 4 To a great extent
- 3 Moderate
- 2 Some what
- 🔵 1 Very little
- 🔵 0 Not at all

17. Teachers encourage you to participate in extracurricular activities. *

- 🜔 4 Strongly agree
- 🔘 3 Agree

2 – Neutral

- 🔘 1 Disagree
- 🔘 0 Strongly disagree

18. Efforts are made by the institute/ teachers to inculcate soft skills, life skills and employability * skills to make you ready for the world of work.

• 4 – To a great extent

- 3 Moderate
- 2 Some what
- 🔵 1 Very little
- 🔵 0 Not at all

19. What percentage of teachers use ICT tools such as LCD projector, Multimedia, etc. while teaching.

*

- 🔵 4 Above 90%
- 3 70 89%
- 2 50 69%
- 0 1 30 49%
- 🔵 0 Below 29%

20. The overall quality of teaching-learning process in your institute is very good. *

- 🔵 3 Agree
- 🔵 2 Neutral
- 🔵 1 Disagree
- 🔵 0 Strongly disagree

21. Give three observation / suggestions to improve the overall teaching – learning experience in * your institution.

Excallent

This content is neither created nor endorsed by Google.

